

1:8 Scale 4WD Nitro Off Road Race Buggy Manual & Catalog



2 3/13

:: Introduction

Thank you for purchasing this Team Associated product. This manual contains instructions and tips for building and maintaining your new RC8.2 RTR. Please take a moment to read through it an familiarize yourself with these steps as they will help you to understand each component's function and show you some tips for getting the most out of your RC8.2 RTR. We are continually changing and improving our designs; therefore, actual parts may appear slightly different than the illustrations.

:: RC8.2 RS RTR Platform Features	:: RC8 Platform Features
RC8.2 RS RTR Features:	4.30:1 ratio gearboxes
	• 43T diff ring and 10T pinion for increased punch and
Powerful Reedy .21VS engine with pull start and	durability over conventional buggy ratio gearboxes
Team Associated 2-chamber tuned exhaust	
	• Brakes
• XP 2.4Ghz radio system with digital high torque	Brake cam stops ensure brakes aren't dragging while on
XP DS1510MG metal gear steering servo and water resistant	throttle.
receiver box	• 2 piece Center diff beyoing aplity sertically for again diff
• 16mm Big Bore 6061 aluminum shock bodies and caps with	• 2 piece Center diff housing split vertically for easy diff removal and maintenance
rubber shock boots	
	• Caster blocks adjust 14, 16, or 18 degrees with molded
• Low center of gravity 3mm thick 7075 aluminum shock	inserts
towers	
	Low profile elliptical 2-stage air filter
Black hard-anodized 7075 aluminum chassis with keyed	
lower suspension plates	• PTFE clutch shim and easy to build design
Updated RC8.2 racing suspension geometry	• Adjustable with 0.9mm, 1.0 mm, and 1.1 mm springs
• Aluminum standing lunual las fau incorrected dumphility	(only 1.0mm included)
Aluminum steering knuckles for improved durability	Fuel tank
Choice of two factory finished RC8 bodies	Easily removeable fuel tank only 2 body clips for easy
	cleaning
Lightweight and durable drivetrain	
Upgraded Dual bell-crank steering rack for reduced	
bump-steer	
:: Items Included	:: Additional Items Needed
Tools included with your vehicle:	Your RC8.2 RS RTR kit comes ready to run.
	However there are some things that are necessary to complete the kit.
• 1.5mm and 2.0mm L wrenches	
• 2.5mm ball nose wrench	• Transmitter batteries (6 AA) (#302, 303 recommended)
 Stamped turnbuckle wrench, 5mm & 5.5mm Shock tool, upper and lower pieces (#89358) 	• Receiver batteries (4 AA) (#302, 303 recommended) - OR-
 10mm clutch nut wrench (#7976) 	4.8-7.4v rechargeable receiver battery pack
• 5 in 1 wrench, 17mm, 10mm, 8mm, 7mm, 5.5mm	• either flat (#613) or hump (#612) style NiMh battery
• Glow igniter (#7994) (requires 1 D sized battery)	• either 1600mAh LiPo (#630), 2100mAh LiPo (#631),
• Fuel bottle 400cc (#1749)	 -OR- 1700 LiFe (#638) battery (recommended) Additional Glow plugs (#MC59) Glow igniter battery (1 D)
• Glow plug (#MC59)	Model car fuel (20%-30% nitro recommended)
:: Other Helpful Items	
 Silicone Shock Fluid / Differential Fluid (Refer to catalog for cor Body Scissors (AE Part # 1737) Wire cutters 	
	• Soldering Iron • FT Threadlock (#1596) • FT Turnbuckle Wrench (#89240)
• FT Nut Drivers (AE Part #1561, 1663-1668) • Calipers or a	
Needle nose pliers Hobby knife Reamer/hole	
, ,	
Associated Electrics, Inc. 26021 Commercentre Dr.	Customer Service Tel: 949.544.7500
Lake Forest, CA 92630	Fax: 949.544.7501
http://www.TeamAssociated.com • http://www.RC10.com • h	ttp://twitter.com/Team Associated • http://bit.ly/AEonFacebook

:: Table of Contents	
1Cover	24-25Shocks Install
2Introduction	25-29Radio Tray Assembly
3Table of Contents	29-32Fuel Tank, Air Filter, and Engine
	Assembly
4-5Front and Rear Diff Assembly	
	33Wheel, Tires, and Body Assembly
6-7Center Diff Assembly	
	34-36TechTips
7-8Steering, Servo, and Rear	
Camber Links Assembly	37-49Catalog
8-10Shocks Assembly	
	49Contact Info
10Chassis Assembly	
	49-50Notes
10-12Steering Assembly	
	51Setup Sheet "Kit Setup"
12-13Front Geaerbox Assembly	
	521:1 Hardware "Fold Out
14-17Front Suspension Assembly	
	53Setup Sheet "Blank"
17-19Rear Gearbox Assembly	
19-22Rear Suspension Assembly	54Back Cover
22-23Center Bulkhead Assembly	





This symbols indicates a special note or instruction in the manual.

Associated Electrics, Inc. 26021 Commercentre Dr. Lake Forest, CA 92630



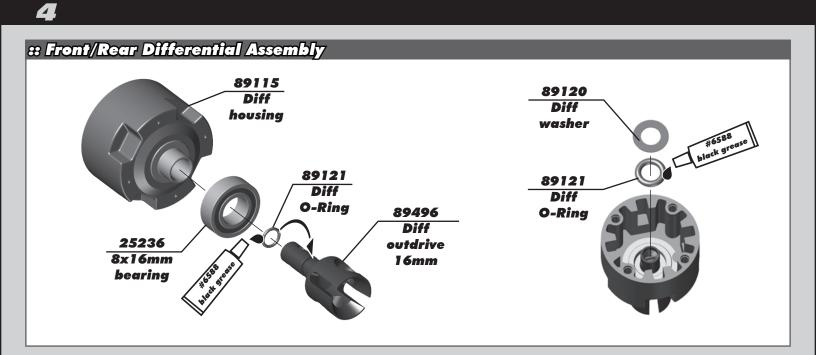


There is a 1:1 hardware foldout page in the back of the manual. To check the size of a part, line up your hardare with the correct drawing until you find the exact size. Each part in the foldout has a number assigned to it for ordering replacement parts.




Customer Service Tel: 949.544.7500 Fax: 949.544.7501

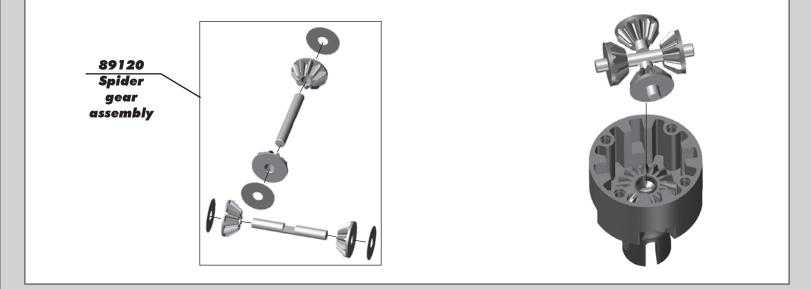
http://www.TeamAssociated.com · http://www.RC10.com · http://twitter.com/Team_Associated · http://bit.ly/AEonFacebook

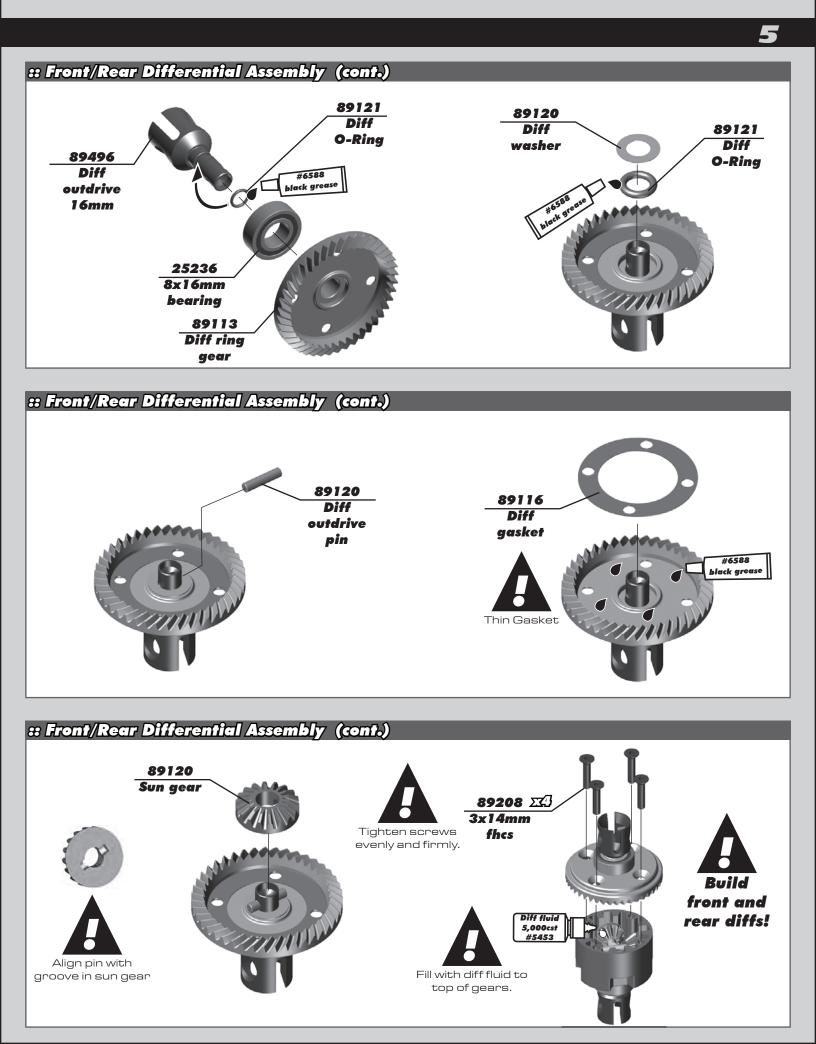


:: Front/Rear Differential Assembly (cont.)



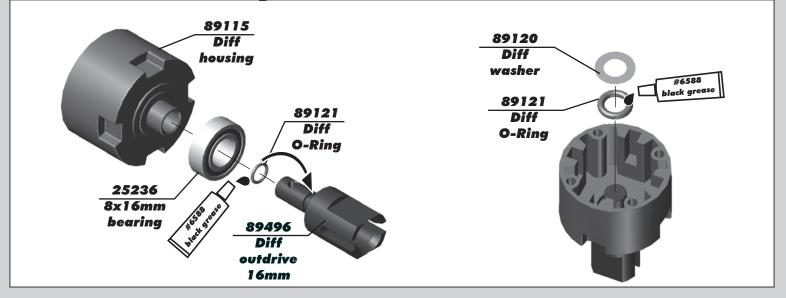
:: Front/Rear Differential Assembly (cont.)



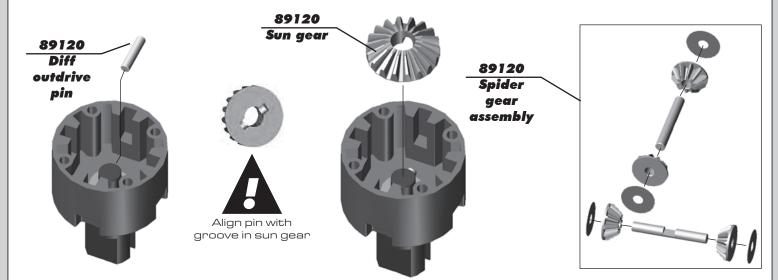


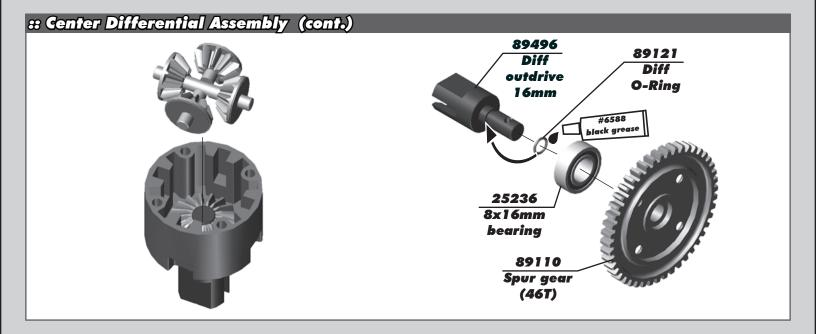


:: Center Differential Assembly



:: Center Differential Assembly (cont.)

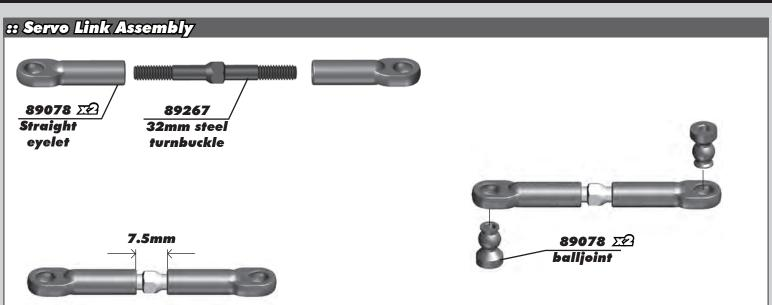


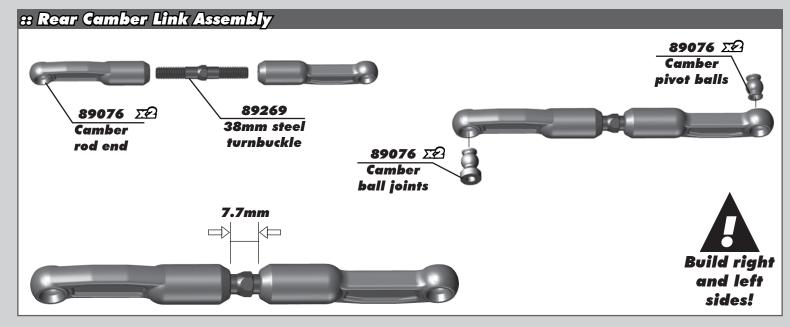


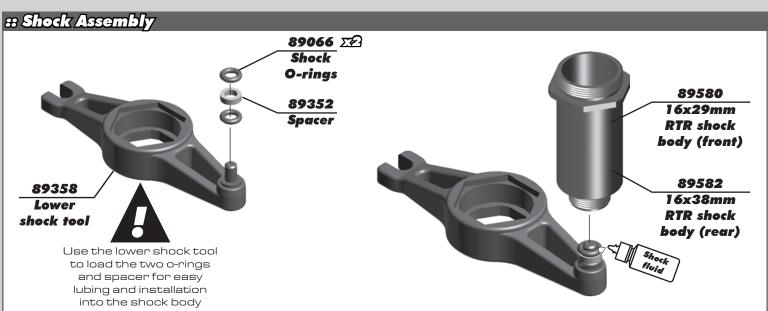
:: Center Differential Assembly (cont.) 89120 89120 Diff Sun gear washer 89120 Diff 89121 Diff outdrive pin **O-Ring** ALT Align pin with groove in sun gear :: Center Differential Assembly (cont.) 89208 23 3x14mm 89116 fhcs **Diff gasket** Tighten screws evenly and firmly. #6588 black greas Diff fluid 5,000cst #5453 Fill with diff fluid to top of gears. :: Steering Turnbuckle Assembly 89075 IS Steering ballstud 89268 89074 IZ 42mm steel Steering turnbuckle eyelet → 17.8mm 🖾 **Build right** and left

7

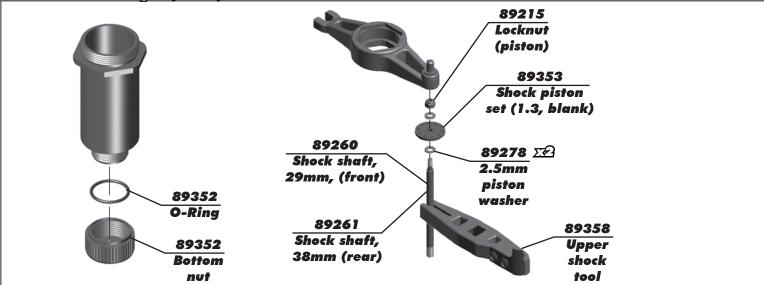
sides!



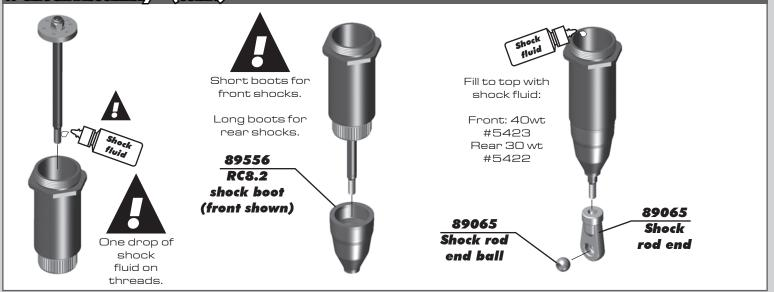




:: Shock Assembly - (cont.)

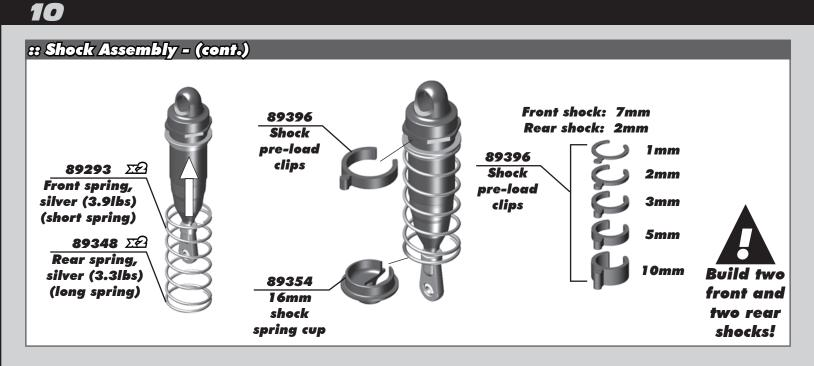


:: Shock Assembly - (cont.)

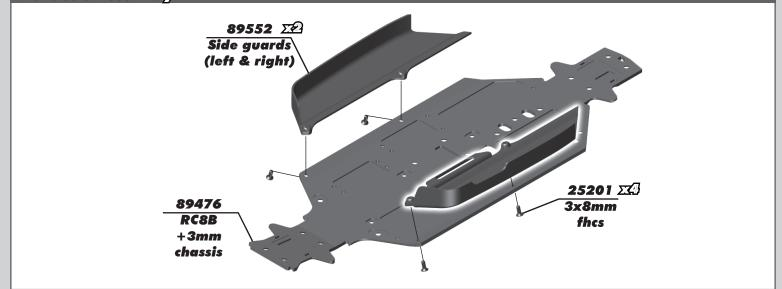


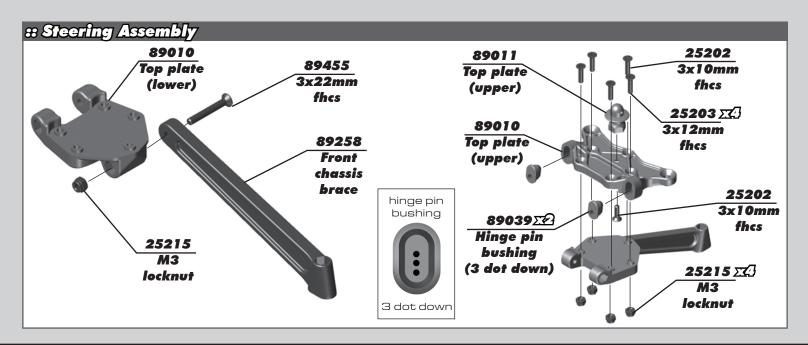
:: Shock Assembly - (cont.) **Bladder Installation** 89335 Shock cap 89351 Shock bladder ß G As you install the shock cap with the bladder, it will force 89396 out any extra fluid. If you install the cap with the shaft Some residual shock fully extended, you are running FULL REBOUND. Shock fluid may appear from collar your first few runs To run less rebound, unthread the cap 1-2 turns and around the shock cap compress the shaft to the desired position and as a result of bleeding. re-tighten the cap with the shaft compressed. Start with no rebound.

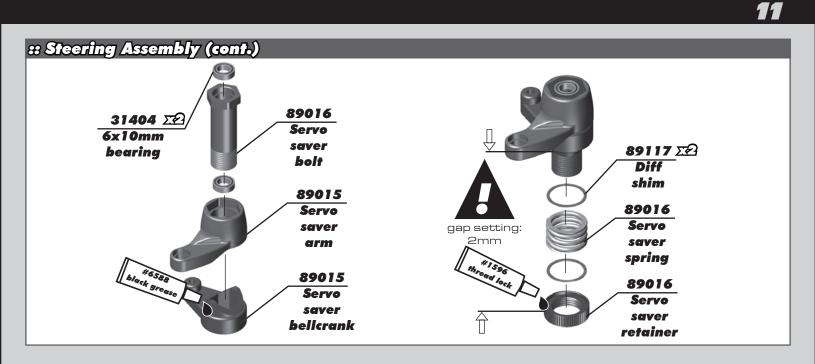
9



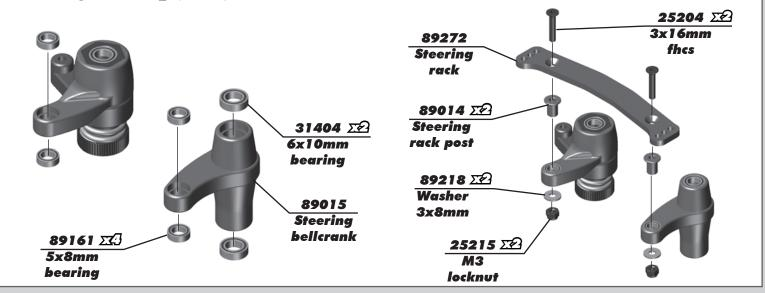
```
:: Chassis Assembly
```



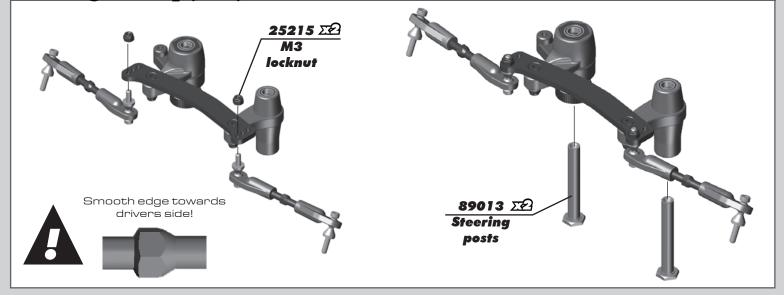


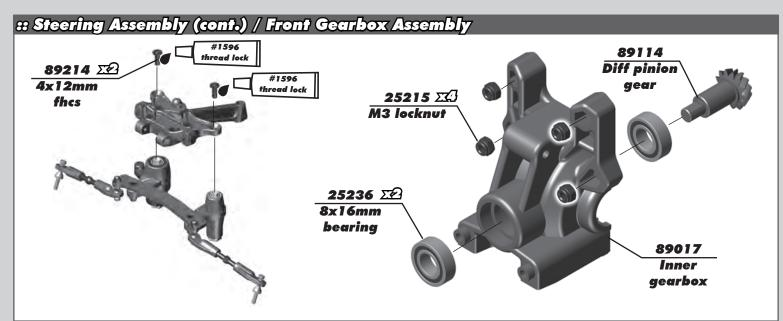


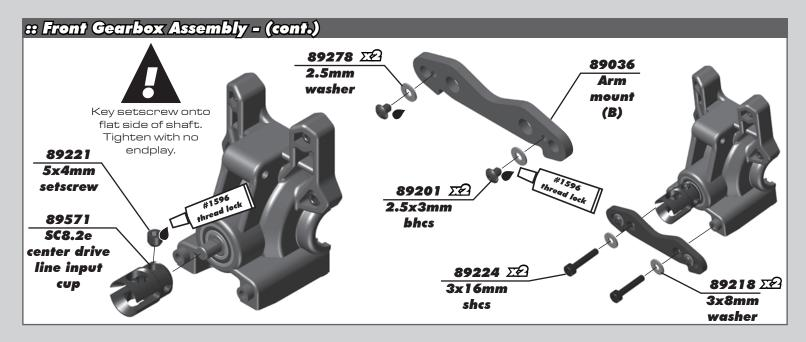
:: Steering Assembly (cont.)

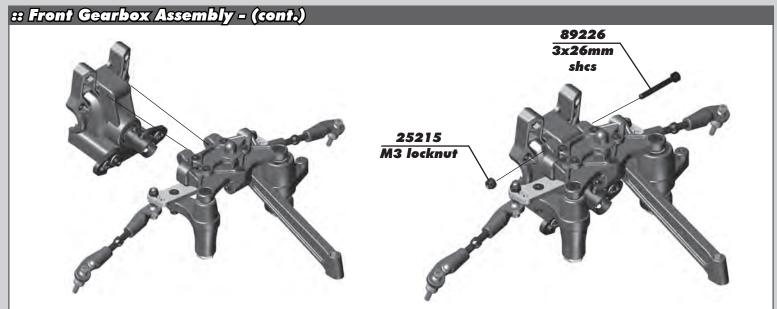


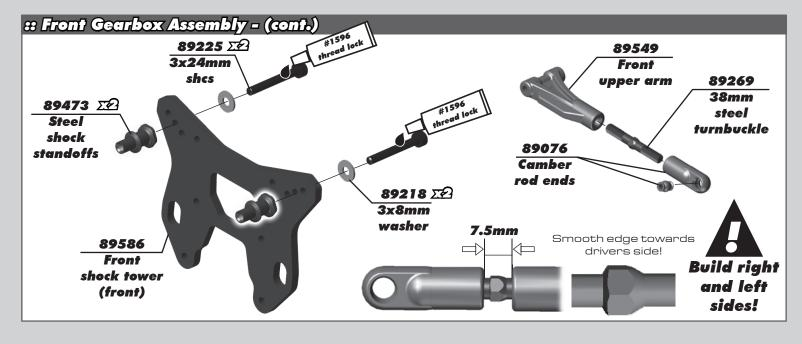
:: Steering Assembly (cont.)



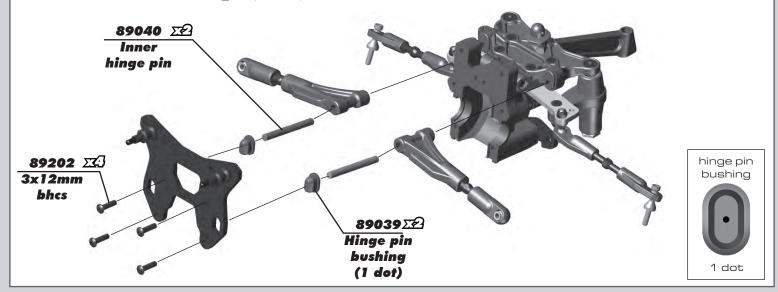




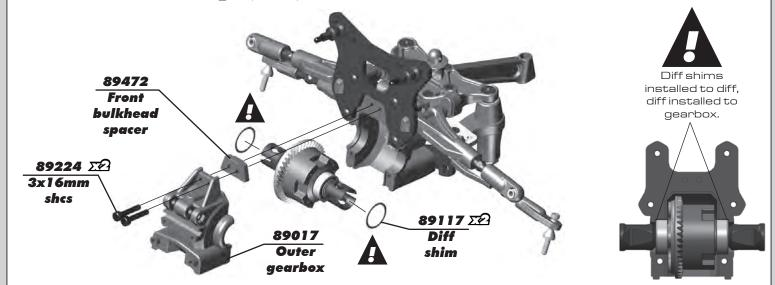




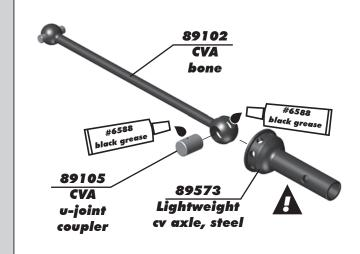


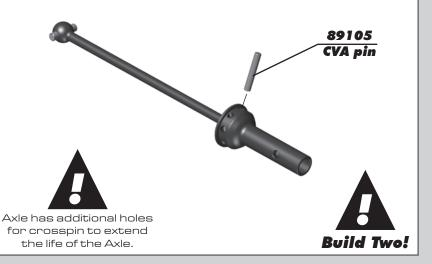


:: Front Gearbox Assembly - (cont.)

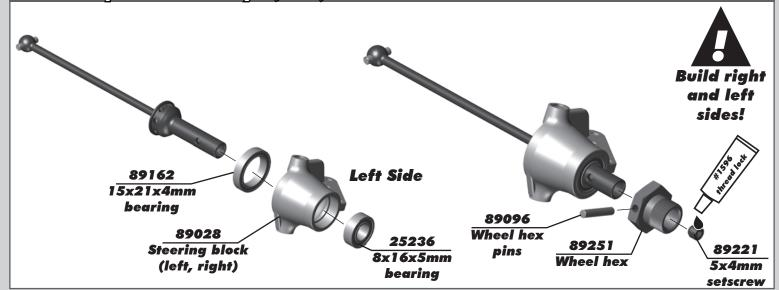


:: Front Suspension Assembly

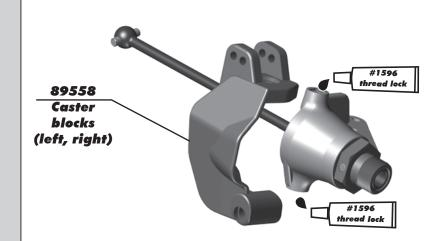





:: Front Suspension Assembly - (cont.)



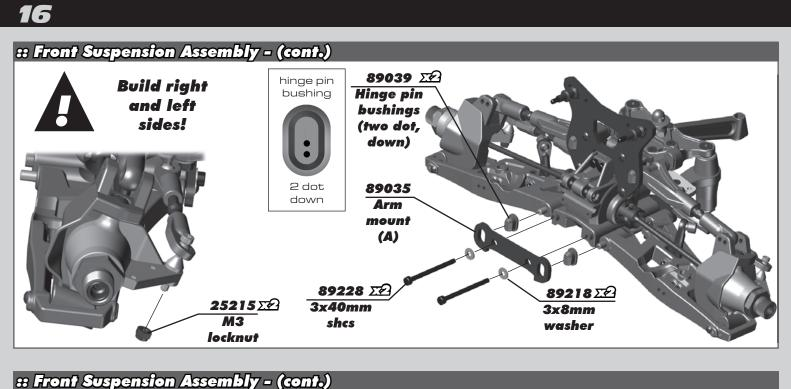
:: Front Suspension Assembly - (cont.)

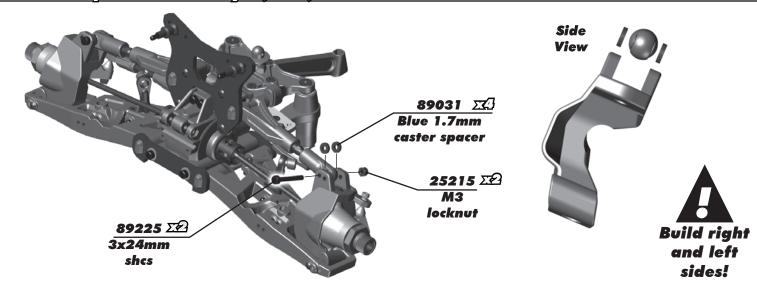


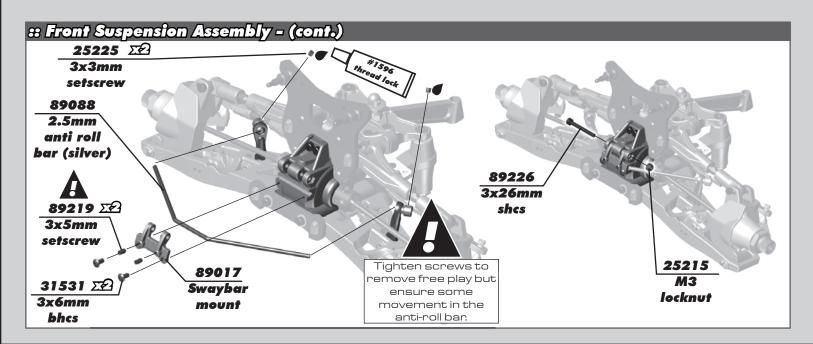
#1596 thread lock thread lock thread lock thread lock thread lock



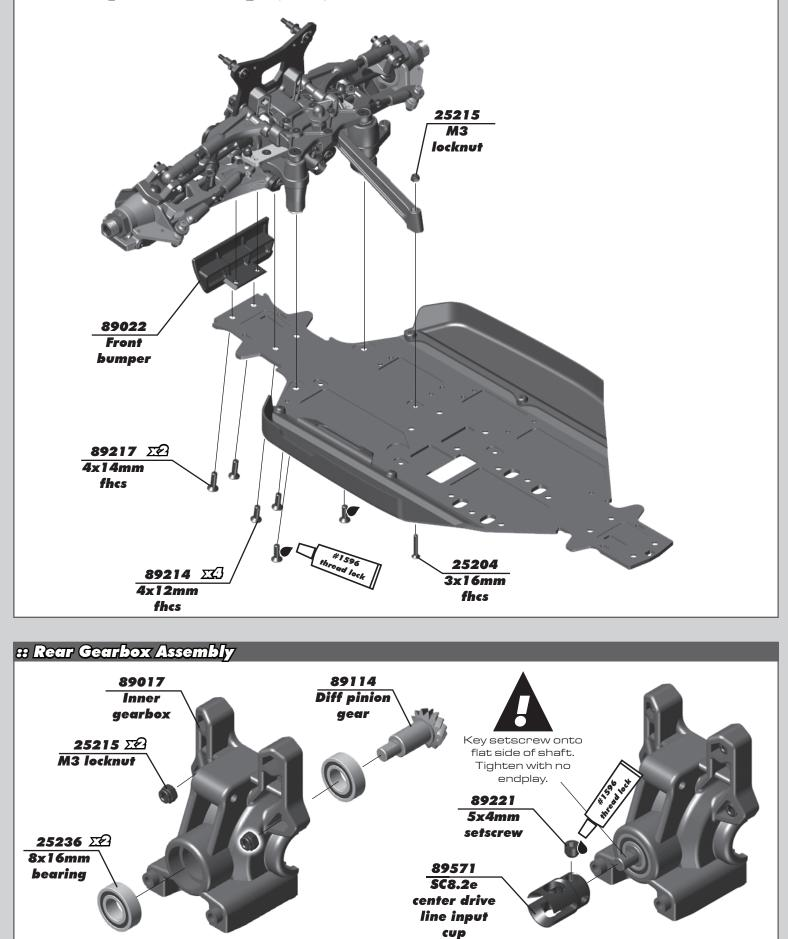
89041 Outer hinge pin 31520 2.5x6mm bhcs 89040 E

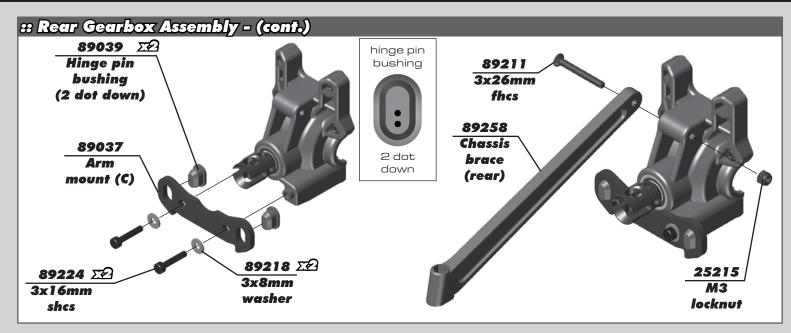


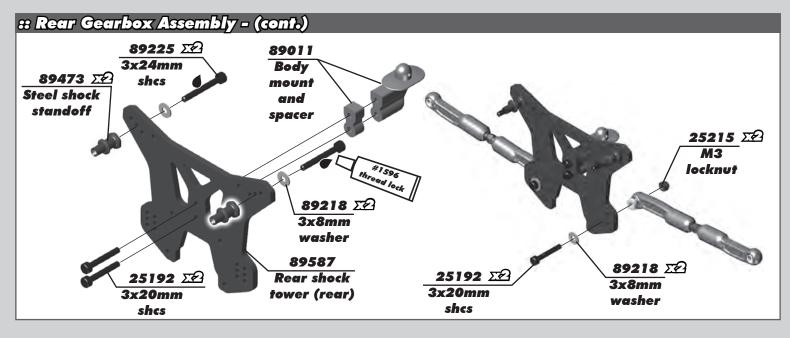





:: Front Suspension Assembly - (cont.)






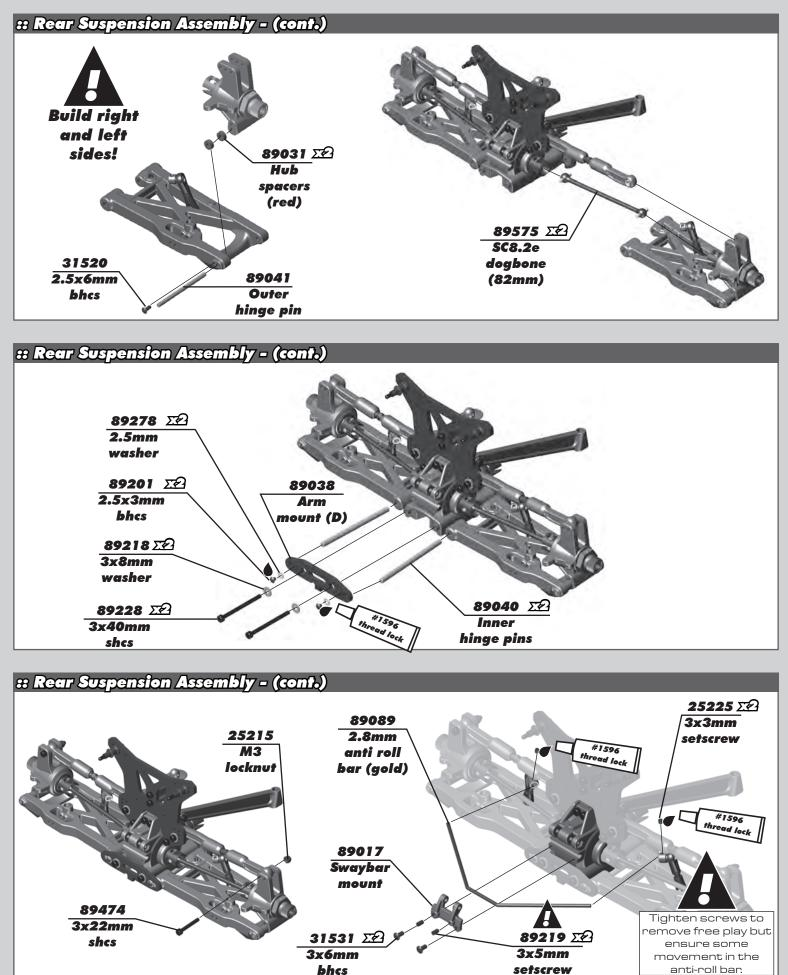


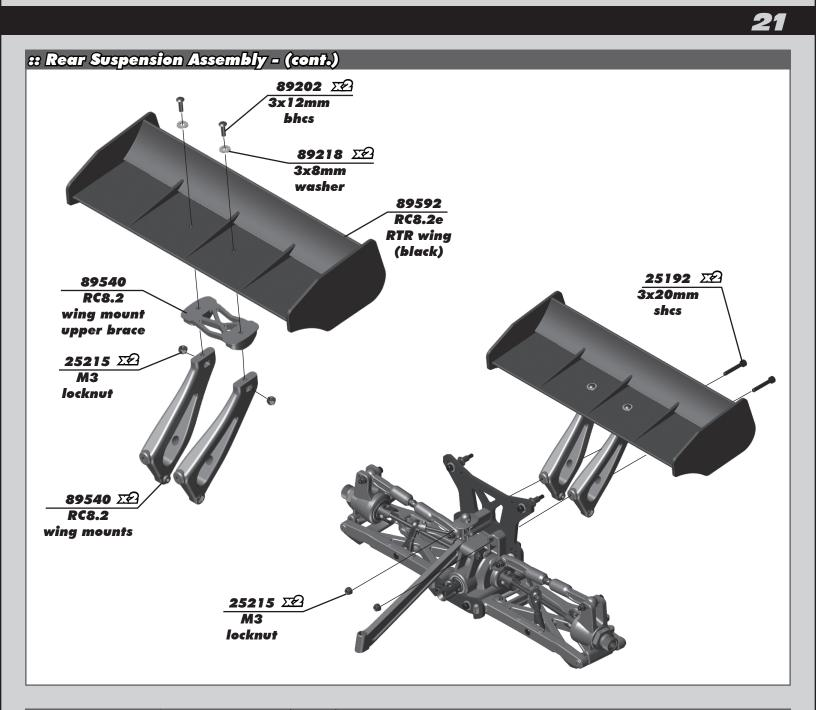
:: Rear Gearbox Assembly - (cont.)



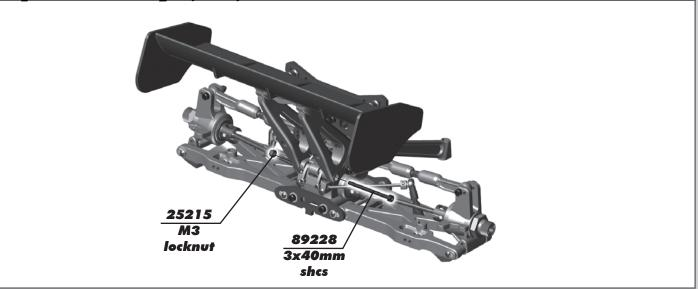






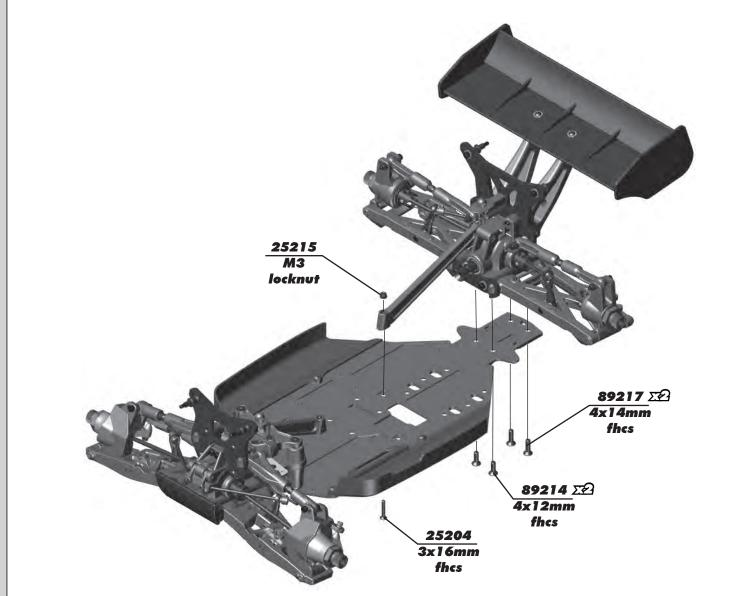


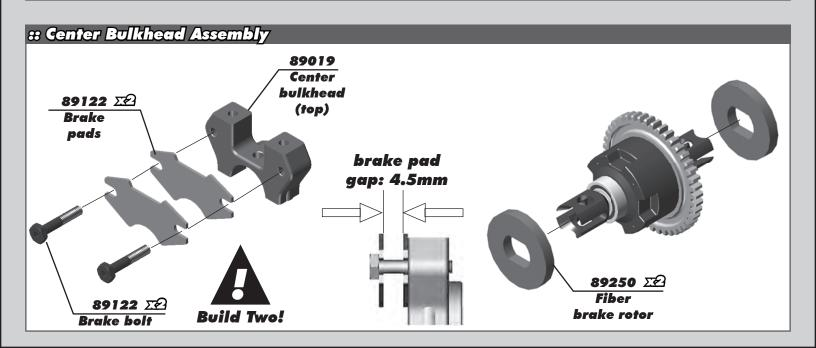
:: Rear Suspension Assembly - (cont.)



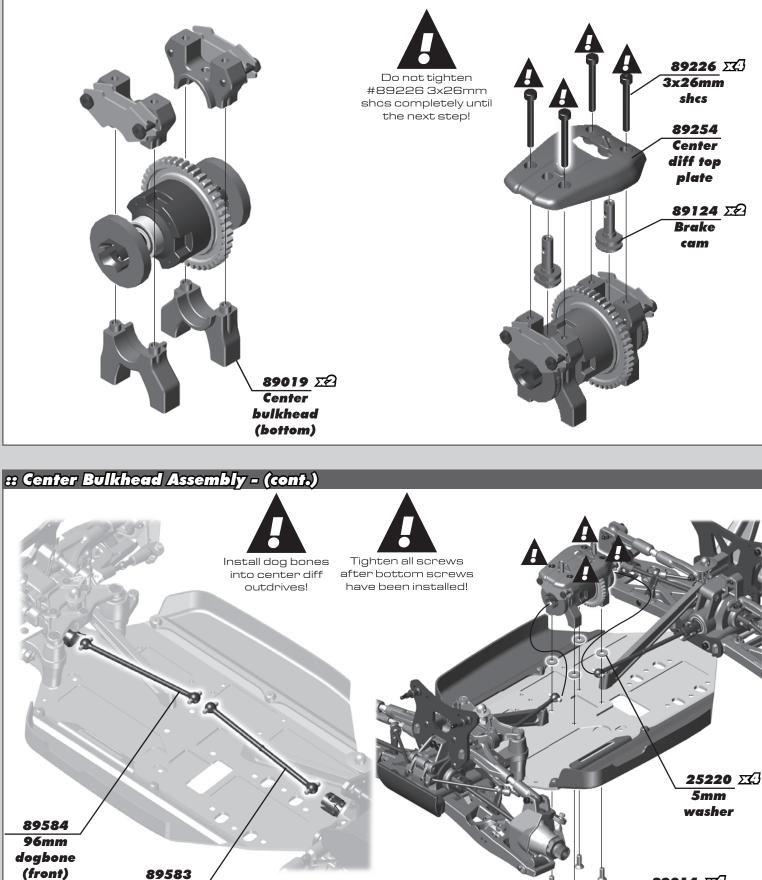


:: Rear Suspension Assembly - (cont.)



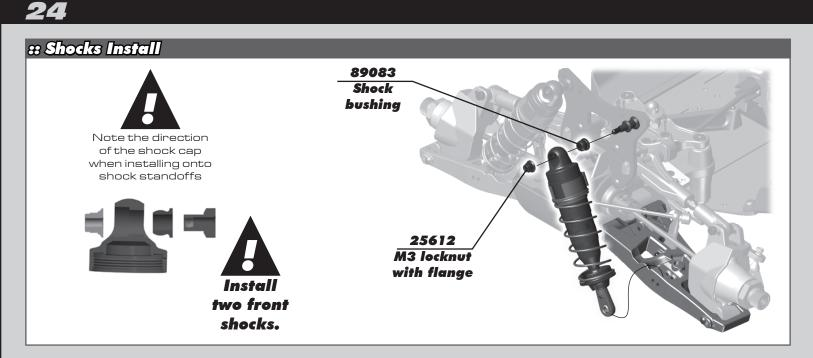


:: Center Bulkhead Assembly (cont.)

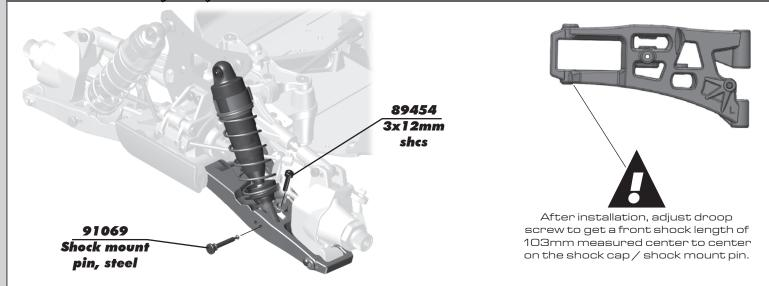


89583 99mm dogbone (rear)

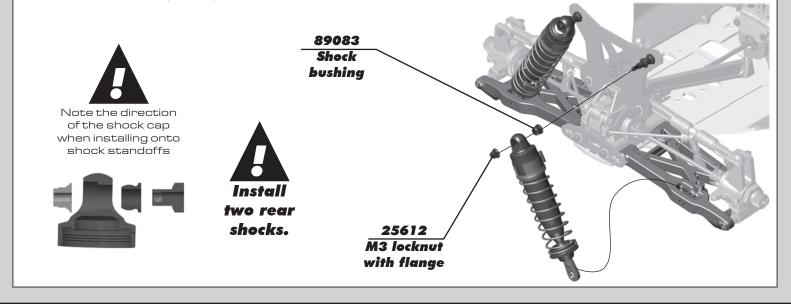
89214 22 4x12mm fhcs




:: Shocks Install - (cont.)

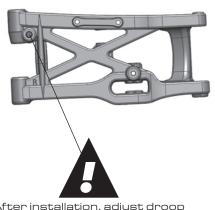


:: Shocks Install - (cont.)

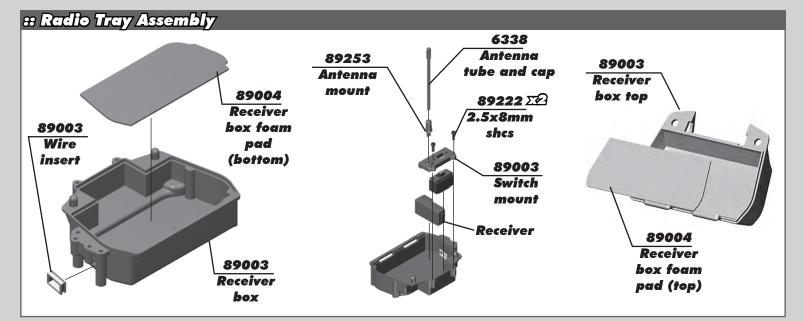


:: Shocks Install - (cont.)



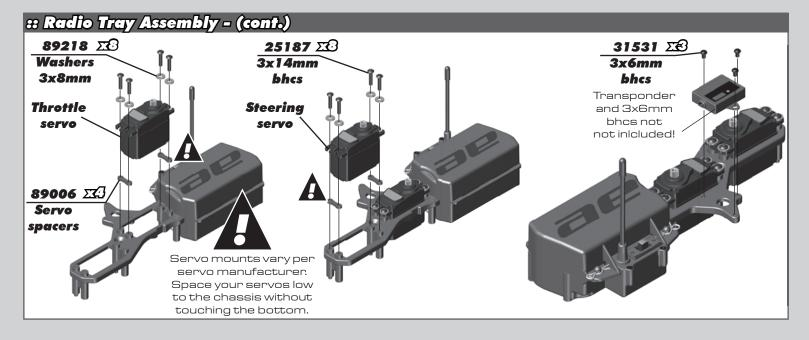


After installation, adjust droop screw to get a rear shock length of 122mm measured center to center on the shock cap / shock mount pin.

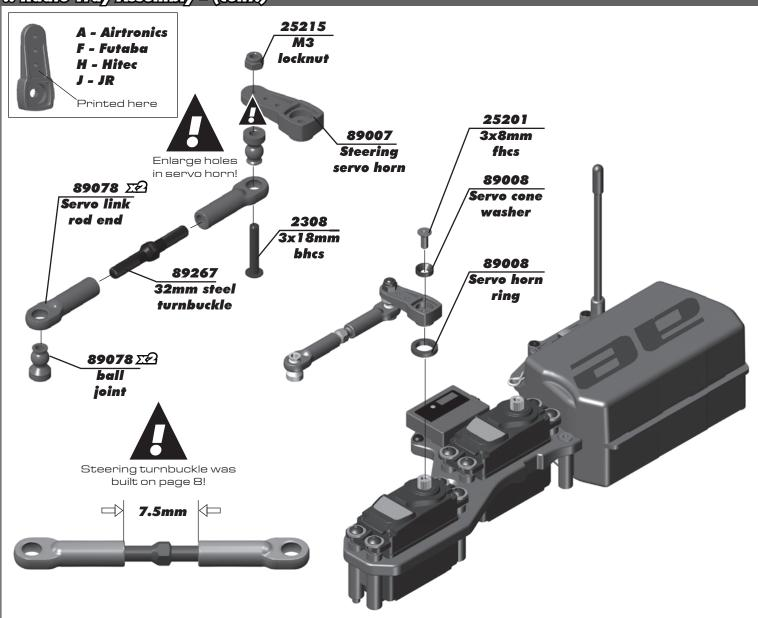


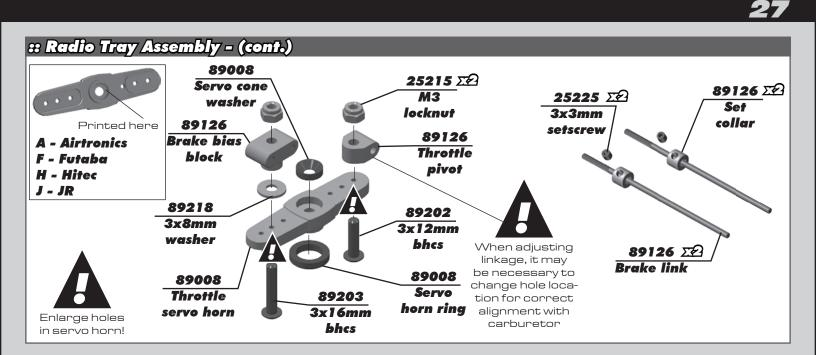
:: Radio Tray Assembly - (cont.) 5 cell inline pack configuration 21173 🖽 shown. For hump pack or LiPo Small packs, use optional forward body clip battery box #89471. 25203 22 3x12mm fhcs 89253 **AA** receiver Radio tray pack (4 AA batteries not included) 00

25

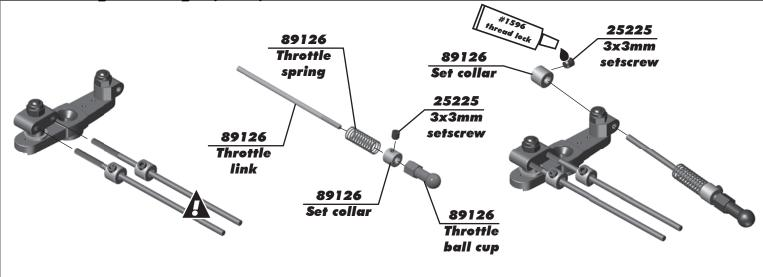




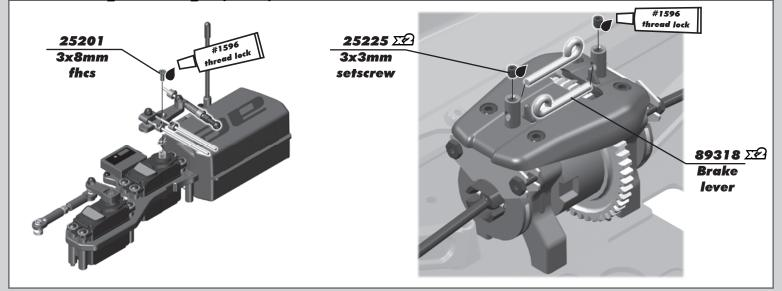




:: Radio Tray Assembly - (cont.)

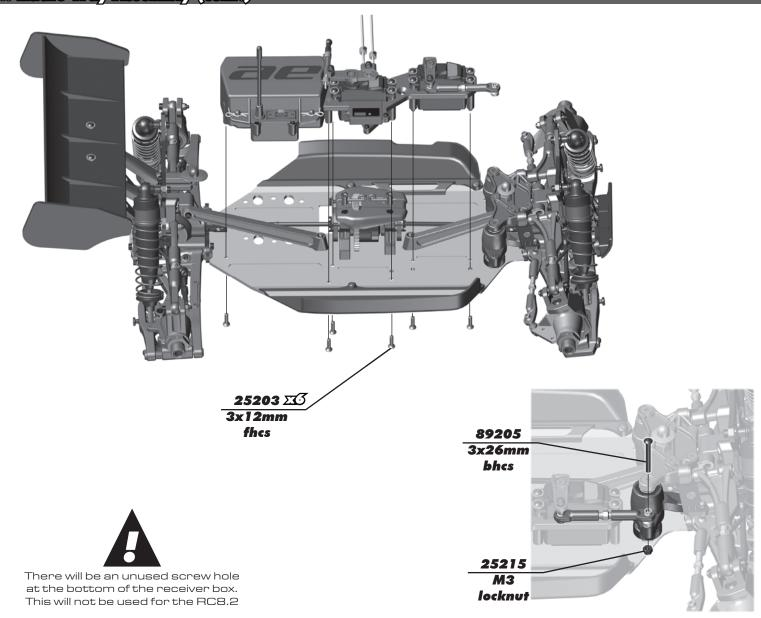


:: Radio Tray Assembly - (cont.)

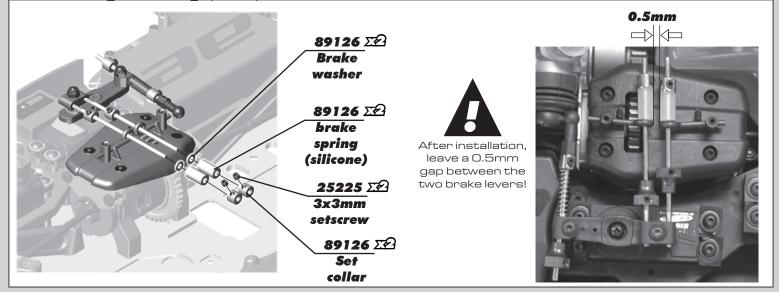





:: Radio Tray Assembly (cont.)



:: Radio Tray Assembly (cont.)




:: Radio Tray Assembly (cont.)



- ::1 Turn on transmitter and buggy. Adjust servo horn until position is parallel with centerline at neutral.
- ::2 Set pre-load on spring so that throttle will close.
- ::3 Set 0.5mm gap on throttle collar.

::4 - Trim off excess rod.



::5 - Pull cams to engage brakes. Set collar (with brakes engaged) to have 1mm gap between tubing and collar.

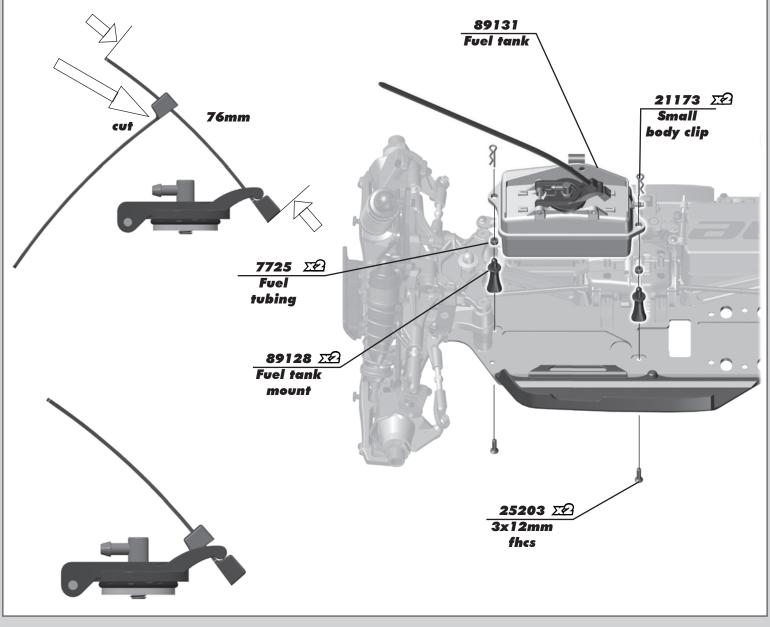
Remember: transmitter is still on during this step.

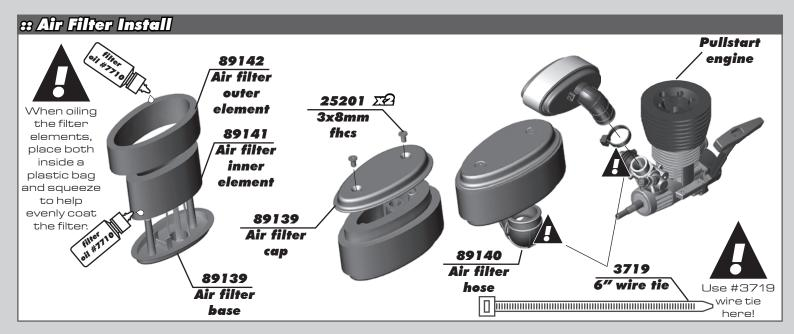
::6 - Trim off excess brake link wire.



- ::7 Set throttle EPA to max. Apply full throttle on transmitter and set EPA so that the carb is full open. Be careful not to over-extend the carb.
- ::8 Set max brake EPA at 30% as a starting point.
- ::9 Brake bias adjusters: thread the adjuster into the mount to achieve stronger brakes on that end of the buggy.

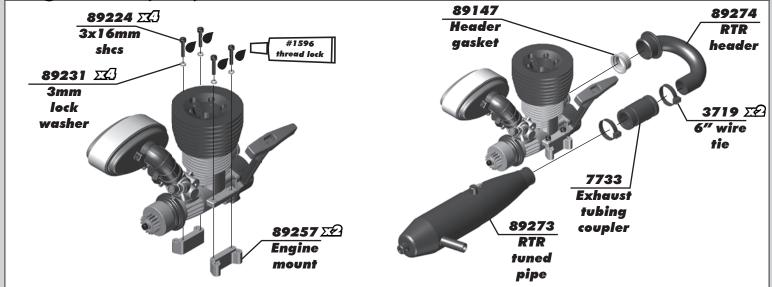
:: Fuel Tank Install



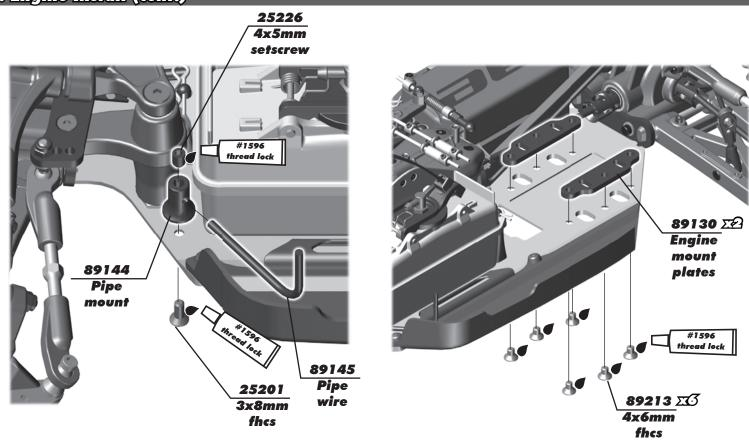


:: Engine Install Clutch shimming 89218 instructions: 3x8mm If assembly does not spin freely, washer use #89218 RACERS TIP: (small clutch shim trim clutch shim. included in kit) on 89138 screw to increase **Flywheel** end play. collet 89132 If crankcase 89135 16T extends past **Clutch nut** clutch bearing, lutchbel 89136 use#89218 **Flywhee**l (large clutch shim 89133 ZE 25237 I included in kit) to 1.0mm 89137 reduce end play. 00 5x10mm clutch Clutch 89148 X bearina 89265 II springs 89223 Use upper shock Clutchbell shim **RTR** fiber 3x8mm tool to install shim clutch shoe clutch springs. shcs

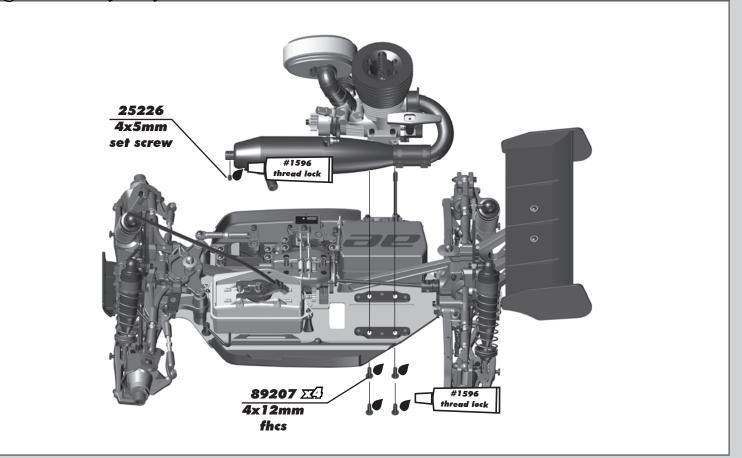
:: Engine Install (cont.)




:: Engine Install (cont.)



:: Engine Install (cont.)




:: Engine Install (cont.)



Pressure line from fuel tank lid to exhaust pipe nipple

Fuel line from fuel tank to carburetor

:: Engine Install (cont.)







Adjust angle of carb ball joint to align with throttle servo.

:: Wheels, Tires, and Body Install





Tires:

When gluing tires to wheels, use a fast-curing Tire glue (CA) (AE Pt# 1597). This is available at your local hobby shop. Make sure to clean the mounting surface of the tire with alchohol for best adhesion.



:: Wheels, Tires, and Body Install (cont.) 2208 हरी 89498 or 89499 Large **RC8.2 RTR Body** hood (# 89498 Gray) pins (#89499) White) 31531 3x6mm bhcs 89252 🖾 Wheel hex nuts (silver)

:: Building Tips

Tires:

The tires need to be glued to the wheels using any fast-curing FT Tire glue (CA) (AE Pt# 1597). This is available at your local hobby shop. Make sure to clean the mounting surface of the tire with alchohol for best adhesion.

Receiver Pack:

Your RC8.2 does not come with a receiver pack. It is recommended that you use a 5-cell 1600mah pack (minimum) in either stick (AE Pt #612) or hump (AE Pt#613) pack configuration (your RC8.2 will accepteither). Charge your pack per the battery manufacturer's instructions. This will need to be done before you can setup up your RC8.2.

Engine Tuning:

Follow the manufacturers instructions to correctly tune your engine. You will need to adjust the fuel mixture according to altitude, weather, etc.

:: Chassis Tips

Gearing:

Recommended gearing: 16:44. This is a good starting point for most tracks. Follow your engine manufacturer's recommendations for gearing options. Typically on larger, more open track layouts a 17T clutch bell is used.

Gear Mesh:

To correctly set your gear mesh, follow the steps below:

- 1. Loosen the engine mount screws so you can slide your engine from side to side freely.
- 2. Slide the engine until the clutch bell comes in contact with the spur gear. Tighten the engine mount screws.
- Now "rock" the spur gear. There should be a little "free play" between the gears.
- 3. If you have a small amount of 'free-play', continue building your RC8.2. If not, go back to Step 1. Be sure to check for "free-play" through a full rotation of the spur gean

WARNING! Caution when setting / checking gear mesh after running your vehicle, the clutch bell WILL BE HOT!

Differential Fluid:

Team Associated includes a complete bottle of 5,000cst diff oil. You can also provide your own oil and try one of the optional setups.

Standard differential fluid setup: Front = 5,000cst; Center = 5,000cst; Rear = 5,000cst.

Optional diff setup 1 (high grip track): Front = 5,000cst; Center = 10,000cst; Rear = 5,000cst.

Center Differential:

Use the standard setup for most cases. Some racers will try thicker oil (7,000-10,000cst) when greater acceleration is needed. This is typically done on very smooth tracks since thicker fluid can reduce handling in bumpy conditions.

:: Front End Tips

Front Differential:

Use the standard setup for most cases. Try 7,000cst to 10,000cst to get less low speed steering and better acceleration out of turns.

Kickup Bushing:

Generally more kick-up will provide better handling in the bumps and have better straight line acceleration. Less kick-up will provide more all around steering and have a more aggressive feel.

Caster:

The standard caster block insert setup is for 16 degrees. The standard inboard kick-up is 9 degrees (2-dot up insert in A-plate). You can reduce the caster using 14 degree inserts (also move both upper cone washers in front of the ball joint) for smoother steering. Changing to 18 degree inserts (also move both upper cone washers behind the ball joint) will typically provide more steering on power but reduce handling in bumpy conditions.

Front Upper Pivot Insert:

The standard setup is to use 2-dot up in the tower and 1-dot in the top plate. It is recommended to maintain a 1 dot gap (1mm per dot) front to rear when using 2-dot up in the A-Plate. Reducing the A-Plate insert to 1-dot allows the use of same dot number insert in both tower and top plate. Going up to 3-dot up in the tower will give more turn in, but less steering on power/exit. Going down (1-dot, 2-dot down) will reduce turn in, but give more steering on exit.

:: Front End Tips (cont.)

Front Camber Link-Outer:

The standard short location will work the best for most tracks. Going to the long front link will give you more steering,

but can make the car less predictable in bumps and exiting turns.

Front Camber Angle:

A good starting camber setting is -2 degrees. Positive camber, where the top of the tire is leaning out, is typically not recommended.

Front Toe-In:

Zero degree toe-in (tires pointing straight forward) is a good starting setting. You can increase turn in by adding 1-2 degrees of toe-out (front of tires point slightly out). Front toe - in is not a typical tuning adjustment used by the Team.

Front Ride Height:

The front ride height setting you should use most often is with 29mm of gap between the chassis bottom and the ground. Check the ride height with the FT Ride Height Gauge (#1449) by lifting up the entire vehicle about 8-12 inches off the bench and drop it. After the suspension "settles" into place, then raise or lower the ride height with the shock clips as necessary and recheck.

Front Arm Shock Location:

Inside on the arm will give a more responsive front end. Outside on the arm will be less responsive steering, but will be more predictable through bumps.

:: Rear End Tips

Rear Differential:

Start with the standard setup. For expert drivers, the most popular setting is 3,000 cst. The thicker 5,000cst kit oil will rotate less in the turns and accelerate straight on power. The thinner oil (2,000 or 3,000cst) will give more low speed traction.

Anti-squat:

Anti-squat denotes the angel of the rear inner hinge pin relative to the ground. This setting is adjusted by changing the insert bushing in the C-Plate. The kit setting is 2 degrees (2-dot down) but you change to 1 degree (3-dot down). Typically less anti-squat lets the suspension work more over the bumps, but it will sacrifice the ability to square up on power.

Rear Camber Link Length & Vertical Adjustment:

You can change the length of the camber link on the hub or tower as well as adjust the vertical location on the tower. A longer link will give the feeling of the most grip, but it will not be as responsive to square up on throttle, and might get loose if driven hard. This can easily be corrected by running the shorter link on the hub, but it will sacrifice some forward grip.

Changing to a higher location on the tower will be a smaller adjustment than changing the length of the upper link. Going up on the tower location has a similar effect as a longer camber link, but not as drastic. For example, if you change to the short rear link on the hub and you need to gain more forward grip, try raising the link up on the tower. New additional lower holes should be used when running the optional hinge pin hole in the rear hub carrier.

Rear Hub Hinge Pin Height:

The upper hole gives more rear grip on turn in, and good forward traction, but it might have difficulty squaring up out of turns. The lower hinge pin hole in the hub will be more responsive on throttle, and give more side grip in the turns.

Rear Hub Spacing:

You have 3 options for rear hub spacing, FWD, MIDDLE, & BACK. The kit setting provides a good balance of rear traction and steering, and will be used most often. Moving the hubs FWD will give more rear traction for low grip tracks. You can use the hubs BACK on high grip tracks for more on-power steering. Also, you can replace the included shims to get intermediate settings.

Rear Camber:

A good starting camber setting is -2 degrees. Use the included #1719 camber gauge to set your camber. Adding a small amount of positive camber, where the top of the tire is leaning out, will tend to improve straight-line acceleration on loose tracks.

Rear Ride Height:

The rear ride height setting you should use most often is 29mm of gap between the chassis bottom and ground. Check the ride height with the FT Ride Height Gauge (# 1449) by lifting up the entire vehicle about 8-12 inches off the bench and drop it. After the suspension "settles" into place, then raise or lower the ride height with the shock clips as necessary and recheck.

Rear Arm Shock Location:

Inside on the arm will give less entry steering, accelerates better straightline through bumps, but may lack side bite. Outside on the arm will be less grip, more steering, but will be more predictable when it breaks traction.


:: Droop Settings (Buggy shown but applicable for all vehicles)

Note: Rear hub spacing is not recommended with RTR dog bones. For more adjustability, use CVA's in place of dog bones.





Step 1: With only the bottom of the shocks attatched, the droop screws raised all the way, and the chassis above your working surface so the arms are at full extension, you should be able to easily slide the top of your shock over the standoff screw, while leaving the shock at full extension. If the mounting hole of the shock cap is above or below the standoff screw, adjust the droop screw accordingly. Repeat for all corners of your vehicle. Measure from the center of the standoff screw to the center of the shock riser button to get your FULL DROOP setting. The front shocks should be 102mm, while the rear shocks should be 120mm.



Step 2: Finish installing the shock to the standoff. Set your vehicle to your desired droop setting. To increase your droop turn the droop screw (from the top) counter-clockwise (loosen), turn the droop screw (from the top) clockwise (tighten) to decrease your droop. Remember, never back the screw out beyond full droop or you could risk damage to your vehicle.



Step 3: Measure from the center of the shock standoff screw to the center of the shock riser button to get your final droop setting. The front shocks should both be set at the same lenght, as should the rear shocks. * The normal droop setting is between O-5mm from the FULL DROOP measurement.

Front Droop: Increasing front droop (loosen droop screws) will increase off-throttle steering. It also allows the front end to lift more, giving more rear grip and less front grip on-power. Remember to never loosen the screws beyond the FULL DROOP setting. Decreasing front droop (tighten droop screws) yields more on-power steering and quicker response at the expense of some stability in bumpy sections. It will also give less off-throttle steering.

Rear Droop: Increasing rear droop (loosen droop screws) will increase traction in bumpy sections, but will reduce high-speed stability. Remember to never loosen the screws beyond the FULL DROOP setting. Decreasing rear droop (tighten droop screws) will increase stability in high speed sections, but will reduce stability in bumpy sections.

Setup Sheets:

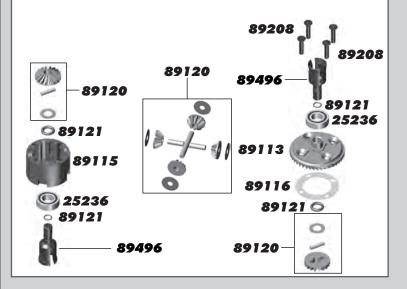
Most often the best way to get your car handling right is to go to our website www.rc10.com and click on the "Setup Sheets" link, then the link to your vehicle, then search for your vehicle. Our team of professional drivers help develop these setups at National events. Also, most drivers have a "base" setup that they use as a starting point for every event. Try running some of our base setups OR look for track conditions and tires that are similar to your local track and mimic that setup. Remember, each adjustment has a purpose, so copy everything from the setup sheet and then make adjustments based on the recommendations in here at http://www.rc10.com/rc/tuning.

:: Sho	cks	
25612	M3 Locknut With Flange	20
89065	Shock Rod End	4
89066	Shock O-Rings	8
89067	Shock Limiters, Set	1
89083	Shock Bushings	4
89215	Piston Locknut	10
89260	29mm RTR Shock Shaft, Front	2
89261	38mm RTR Shock Shaft, Rear	2
89278	2.5mm Washer	20
89335	16mm Shock Caps	2
89351	16mm Shock Bladders	8
89352	16mm Shock Rebuild Kit	1
89353	16mm Shock Pistons	8
89354	16mm Shock Spring Cups	4
89396	16mm RTR Pre-load Clips, Shock Collar Set	1
89556	RC8.2 Shock Boot Set	1
89580	16x29mm Shock Body RTR, Blue	2
89582	16x38mm Shock Body RTR, Blue	2

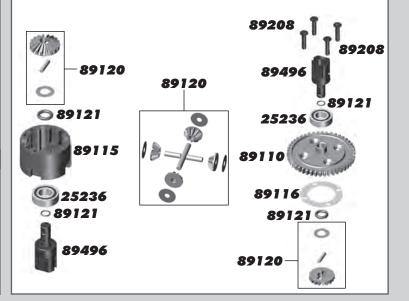
# Spri	ings	
89292	16x29mm front spring black (3.3lbs)	Pr.
89293	16x29mm front spring silver (3.9lbs) - Kit	Pr.
89294	16x29mm front spring bronze (4.7lbs)	Pr.
89295	16x29mm front spring complete set	1
89347	16x38mm rear spring black (2.7 lbs)	Pr.
89348	16x38mm rear spring silver (3.3 lbs) - Kit	Pr.
89349	16x38mm rear spring bronze (4.0 lbs)	Pr.
89350	16x38mm rear spring complete set	1

33 Front and Rear Gear Differential 25236 8x16x5 Bearings 2 89113 Diff Ring Gear, Includes Diff Gasket 1 89115 Diff Housing 1 89116 Diff Gasket 4

89117	Diff Shims	8
89120	Diff Sun/Planet Gears, Includes	1
	Washers and Pins, Set	
89121	Diff 0-Rings, Big and Small, Set	1
89208	3x14mm FHCS	10
89496	Diff Outdrive, 16mm	2

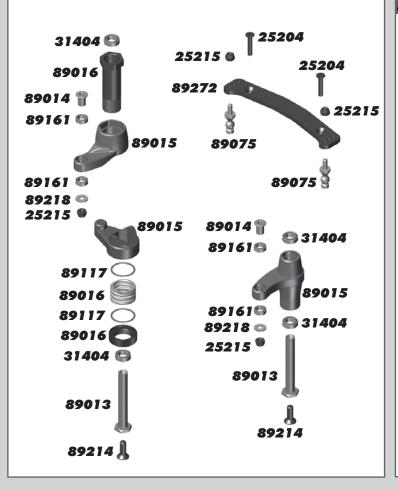


# Cen	ter Gear Differential	
25236	8x16x5 Bearings	2
89109	Spur Gear 44T, Includes Diff Gasket - metal	1
89110	Spur Gear 46T, Includes Diff Gasket - metal - Kit	1
89115	Diff Housing	1
89116	Diff Gasket	4
89120	Diff Sun/Planet Gears, Includes	1
	Washers and Pins, Set	
89121	Diff O-Rings, Big and Small, Set	1
89208	3x14mm FHCS	10
89372	Spur Gear 50T, Includes Diff Gasket - metal	1
89373	Spur Gear 52T, Includes Diff Gasket - metal	1
89374	Spur Gear 54T, Includes Diff Gasket - metal	1
89496	Diff Outdrive, 16mm	2

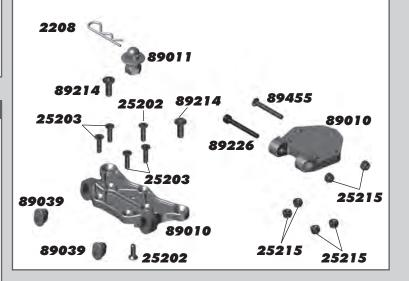


:: She	ock Fluid		
5420	10 Weight Silicone Shock Fluid	20z.	
5421	20 Weight Silicone Shock Fluid	20z.	
5422	30 Weight Silicone Shock Fluid	20z.	
5423	40 Weight Silicone Shock Fluid	20z.	
5424	22.5 Weight Silicone Shock Fluid	20z.	
5425	80 Weight Silicone Shock Fluid	20z.	
5426	27.5 Weight Silicone Shock Fluid	20z.	
5427	15 Weight Silicone Shock Fluid	20z.	
5428	25 Weight Silicone Shock Fluid	20z.	ACTORY
5429	35 Weight Silicone Shock Fluid	20z.	1 Parti
5430	45 Weight Silicone Shock Fluid	20z.	Premium Silicone
5431	55 Weight Silicone Shock Fluid	20z.	SHOCK FLU
5432	32.5 Weight Silicone Shock Fluid	20z.	
5433	37.5 Weight Silicone Shock Fluid	20z.	24.7
5434	42.5 Weight Silicone Shock Fluid	20z.	
5435	50 Weight Silicone Shock Fluid	20z.	425 cSt
5436	60 Weight Silicone Shock Fluid	20z.	#5429 TAX ASSOCIATED Lake Forent, CA, 12521 II
5437	70 Weight Silicone Shock Fluid	20z.	www.rc10.com + www.leamassociatel.m
5438	47.5 Weight Silicone Shock Fluid	20z.	(MEXTLUTION

:: Steering			
25204	3x16mm FHCS	20	
25215	M3 Locknut	20	
31404	6x10mm Bearing	2	
89013	Steering Posts	2	
89014	Steering Rack Post	2	
89015	Servo Saver (plastic), Set	1	
89016	Servo Saver Bolt, Nut, Spring, Set	1	
89075	Steering Ballstuds	4	
89117	Diff Shims	8	
89161	Steering Bearing Set	1	
89214	4x12mm FHCS	10	
89218	3x8mm Washer	10	
89272	RTR Steering Rack	1	

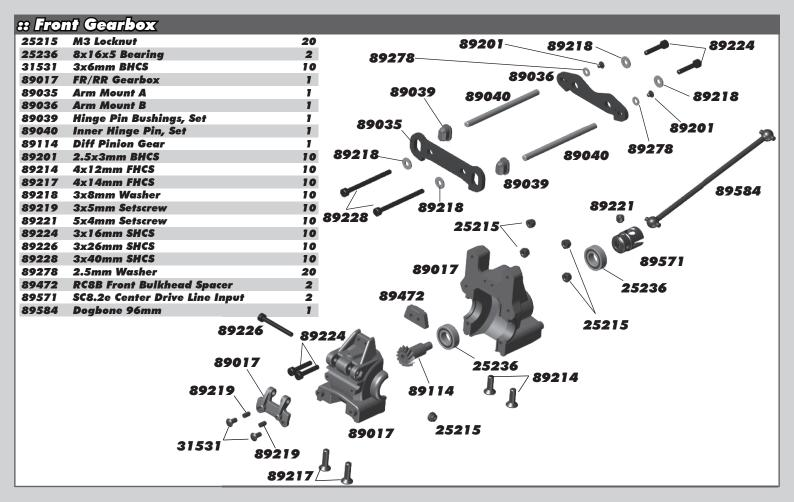


ж Тор	Plate	
2208	Large Hood Pins	6
25202	3x10mm FHCS	20
25203	3x12mm FHCS	20
25215	M3 Locknut	20
89010	Top Plate - Kit	1
89011	Body Mount Set	1
89039	Hinge Pin Bushings, 1/2/3 dot, Set	1
89214	4x12mm FHCS	10
89226	3x26mm SHCS	10
89234	Blue Aluminum Top Plate (FT)	1
89236	Black Aluminum Top Plate (FT)	1
89455	3x22mm FHCS	10



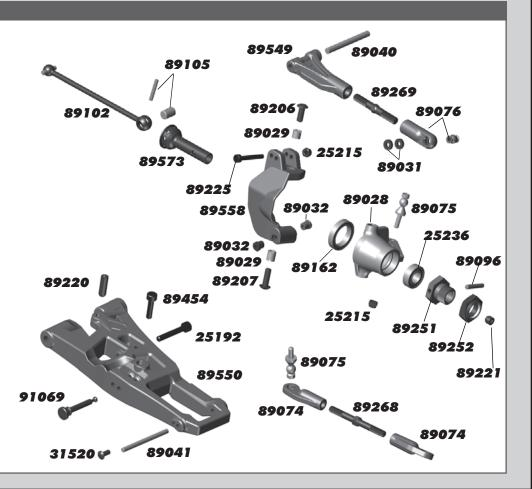
:: Lubes & Adhesives / Decals / Misc.

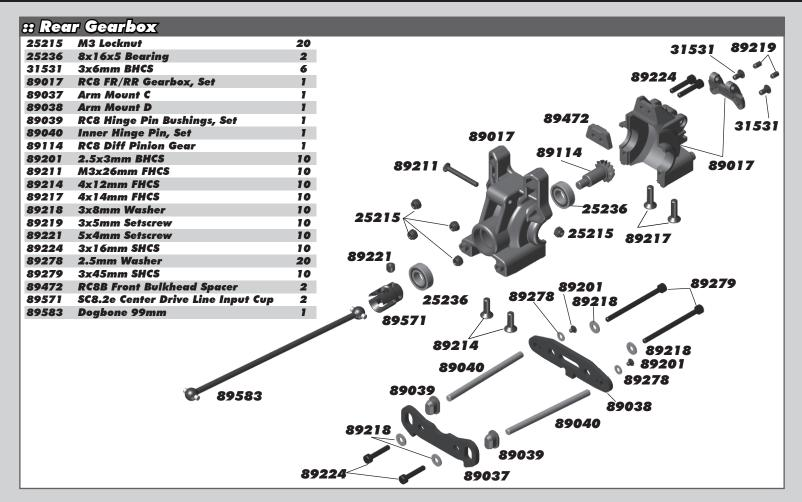
		\circ μ μ	
1105	FT Green Slime Shock Lube	1	
1596	FT Locking Adhesive	1	
1597	FT Tire Adhesive, Medium	1	
5450	Silicone Diff Fluid 1000cst	1	
5451	Silicone Diff Fluid 2000cst	1	
5452	Silicone Diff Fluid 3000cst	1	
5453	Silicone Diff Fluid 5000cst	1	
5454	Silicone Diff Fluid 7000cst	1	
5455	Silicone Diff Fluid 10000cst	1	
5456	Silicone Diff Fluid 20000cst	1	
5457	Silicone Diff Fluid 30000cst	1	The second se
5458	Silicone Diff Fluid 60000cst	1	
5459	Silicone Diff Fluid 100000cst	1	
6588	Black Grease - 4cc	1	
6591	S.Diff Lube - 4cc	1	Team
6636	Silicone Grease - 4cc	1	TITITITI !
6727	Servo Tape	2	ALL CONTRACTOR
716	Reedy 2009 Sticker Set	1	
717	Reedy Powered Logo Decal	1	
3816	American Bumper Sticker	1	
3820	AE Logo Decal Sheet	1	
3834	AE Blue Embossed Logo Sticker	2	
	-		



:: Front Suspension

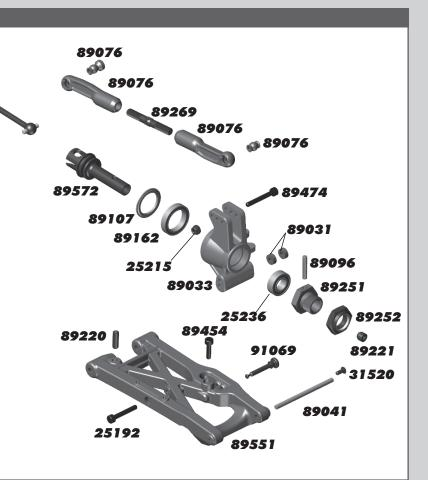
25192	3x20mm SHCS	20
25215	M3 Locknut	20
25236	8x16x5 Bearing	2
31520	2.5x6mm BHCS	6
89028	Steering Blocks	Pr.
89029	Steering Block Bushings, Set	1
89031	Caster/Hub Spacers, Set	1
89032	Caster Angle Bushings, Set	1
89040	RC8 Inner Hinge Pins, Set	1
89041	RC8 Outer Hinge Pins, Set	1
89074	Steering Rod Ends	4
89075	RC8 Steering Ballstuds	4
89076	RC8 Camber Rod Ends, Set	1
89096	RC8 Wheel Hex Pins	4
89102	RC8 Front/Rear CVA Bone	2
89105	RC8 CVA Rebuild FR/RR, Set	1
89162	15x21x4 Bearing	2
89206	4x10mm BHCS	10
89207	4x12mm BHCS	10
89220	4x12mm Setscrew	10
89221	5x4mm Setscrew	10
89225	3x24mm SHCS	10
89251	Wheel Hex Drive	Pr.
89252	Wheel Hex Nut, silver	2
89268	Steel Turnbuckle, 42mm	2
89269	Steel Turnbuckle, 38mm	2
89454	3x12mm SHCS	10
89549	RC8.2 Front Upper Arms	Pr.
89550	RC8.2 Front Arms	Pr.
89558	RC8.2 Caster Blocks	Pr.
89573	SC8.2e Light Weight CV	2
	Axle, Steel	
91069	Shock Mount Pin, Steel	4

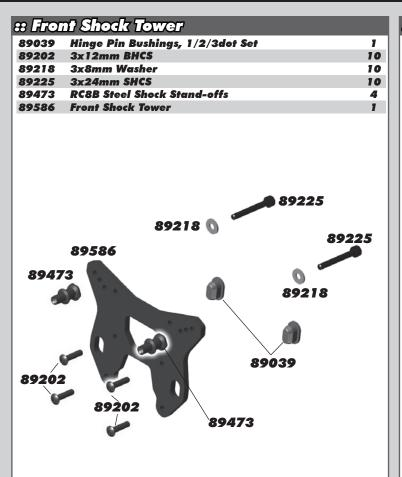




:: Rear Suspension

25192	3x20mm SHCS	20
25215	M3 Locknut	20
25236	8x16x5 Bearings	2
31520	2.5x6mm BHCS	6
89031	RC8 Caster/Hub Spacers, Set	1
89033	RC8 Hub Carriers	Pr.
89041	RC8 Outer Hinge Pins, Set	1
89076	RC8 Camber Rod Ends, Set	1
89096	RC8 Wheel Hex Pins	4
89107	RC8 Rear CVA Shield/Boot, Set	1
89162	15x21x4 Bearing	2
89220	4x12mm Setscrew	10
89221	5x4mm SHCS	10
89251	Wheel Hex Drive	Pr.
89252	Wheel Hex Nut, silver	2
89269	38mm Steel Turnbuckle	2
89454	3x12mm SHCS	10
89474	3x22mm SHCS	10
89551	RC8.2 Rear Arms	Pr.
89572	SC8.2e Dog Bone Axle	2
89575	SC8.2e RTR Dogbone 82mm	2
91069	Shock Mount Pin, Steel	4
	-	

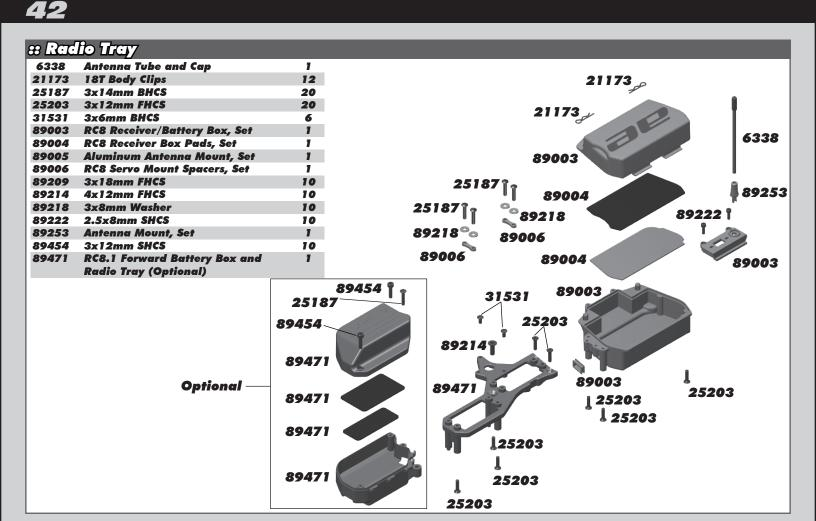


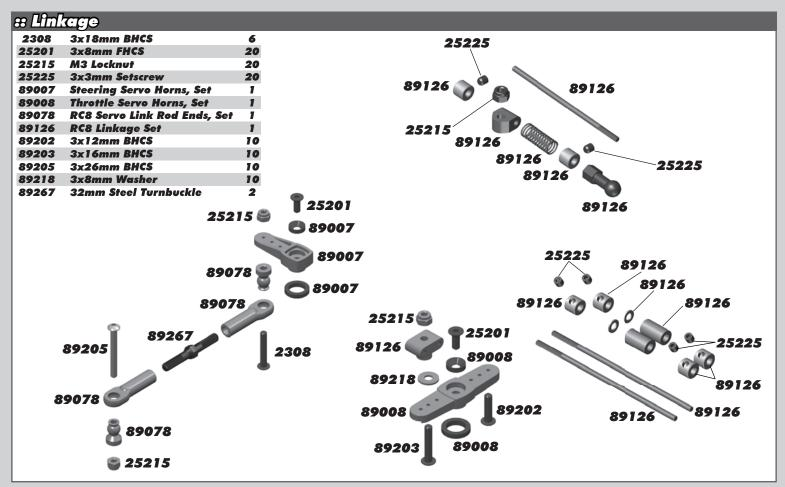


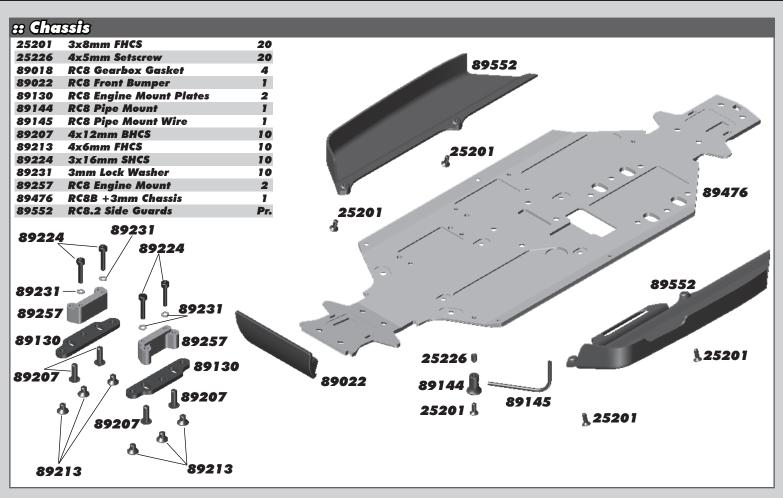
:: Rear Shock Tower 3x20mm SHCS M3 Locknut **Body Mount Set** 3x8mm Washer 3x24mm SHCS 3x12mm SHCS **RC8 Steel Shock Standoffs Rear Shock Tower**



	ter Bulkhead		8 Gha	ssis Braces	
25220	Washer, 5 x 12 x 1	25	25204	M3x16mm FHCS	20
25225	3x3mm Setscrew	20	25215	M3 Locknut	20
89019	RC8 Center Bulkhead, Set	1	89068	RC8 Pivot Chassis Brace Set (Front)	1
89122	RC8 Brake Pads, Set	1	89069	RC8 Pivot Chassis Brace Set (Rear)	1
89123	Heatsink Brake Discs - Kit	2	89077	Chassis Brace Rod Ends, Set	1
89124	RC8 Brake Cams/Levers, Set	1		works with #89068, 89069	
89214	4x12mm FHCS	10	89238	FT Aluminum Chassis Brace (Front)	1
89226	3x26mm SHCS	10	89239	FT Aluminum Chassis Brace (Rear)	1
89250	Fiber Brake Rotors	2	89258	RC8 Chassis Braces, Plastic - Kit	1
89254	Center Top Plate	1		(Front, Rear)	
891	89226 89226 89226 89226 89226 89124 89122 89124 89124 89123 89122 89019 89019 89019 89019 25220 89019 25220 89019 25220 89019 25220 89019 890226 89124 89124 89123 89019 89026 89124 89124 89124 89124 89123 89019 89019 25220 89019 89026 89026 89124 89124 89124 89124 89123 89019 89019 25220 89019 89026 89019 89026 89019 89026 89019 89026 89019 89026 89019 89026 89019 89026 89019 89026 89019 89026 89019 89026 89019 89026 89019 89026 89026 89019 89026 89026 89019 89026 89026 89019 89026 89026 89019 89026 89026 89026 89019 89026 80026 8		25215	Eront	215 215 25204

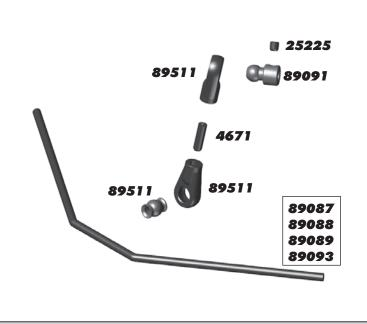






# Ant	i-Swaybars
4671	3x10mm Setscrew

4671	3x10mm Setscrew	6
25225	3x3mm Setscrew	20
89086	FT Antiroll Bar Set	1
89087	FT Antiroll Bar Black, 2.2mm	1
89088	FT Antiroll Bar Silver, 2.5mm - Kit (rear)	1
89089	FT Antiroll Bar Gold, 2.8mm - Kit (front)	1
89091	FT Antiroll Bar Socket Joint	4
89093	FT Antiroll Bar Black, 3.0mm	1
89511	RC8.2e RTR Swaybar Link Set	1





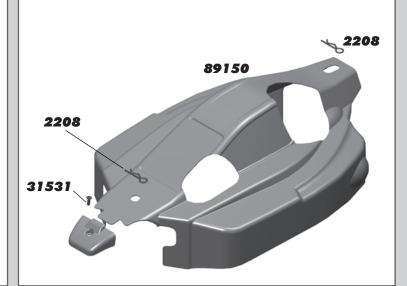
Solution Solution

:: Body / Decals

Pr.


2208	Large Hood Pins	6
31531	3x6mm BHCS	6
89150	RC8 Body w/Window Mask (Clear)	1
89275	RC8 RTR Body (Black)	1
89276	RC8 RTR Body (White)	1
89277	RC8 RTR Body Wrap Decals	1
89497	RC8.2 RTR Decal Sheet	1
89498	RC8.2 RTR Body (Gray)	1
89499	RC8.2 RTR Body (White)	1
89523	RC8e Body w/Window Masks (Clear)	1
89559	RC8.2 Decal Sheet	1





:: F uel Tank	:: Air Filter
21173 18T Body Clips	12 3719 6" Nylon Wire Ties
25203 3x12mm FHCS	20 7710 Pre-Filter Fluid
89066 Shock O-Rings	8 25201 3x8mm FHCS
89128 Fuel Tank Mount, Set	1 89139 RC8 Air Filter Set
89131 RC8 Fuel Tank	1 89140 RC8 Air Filter Hose
89325 Fuel Line Clips, Set	1 89141 Air Filter Elements
89325	89142 Air Filter Outer Elements





Glutch 25237 5x10x4 Bearings Clutch Bell, 17T Clutch Bell, 16T - Kit Clutch Springs 1.0 - Kit Clutch Shoes (aluminum) w/ Shims, Set **Clutch Nut** Flywheel (Hard Anodized) **Clutch Shims Flywheel Collet Clutch Bell Shim Set 0.9 Clutch Springs** 89158 1.1 Clutch Springs Short Clutch Nut 3x8mm Washer 3x8mm SHCS Fiber Clutch Shoes - Kit 89375 Clutch Bell, 14T 89376 Clutch Bell, 13T



:: Exhaust

2357	Rear Exhaust Manifold Spring	6
7733	Exhaust Tubing Coupler	1
25094	Header Spring	1
89147	Header Gasket	1
89175	Black Non-Stick Muffler	1
89176	Black Non-Stick Header	1
89177	Polished Muffler	1
89178	Polished Header	1
89181	Muffler to Header Springs	3
89273	RTR Tuned Pipe	1
89274	RTR Header	1



# Fue	ling		# Sfa	rting Equipment	
1748	Nitro Fuel Bottle 600cc	1	1738	FT Glow Starter	2
1749	Nitro Fuel Bottle 350cc	1	1750	FT Starter Box	1
7724	Fuel Line 15″	1	7994	D-Size Glow Ignitor	20
7725	Fuel Line 3'	1			1
25076	Fuel Primer Bulb	7			
•	7724 7725	1748			

:: Factory Team and Option Parts

\$1550 M3 Aluminum Lock Nut 6 80930 1/8 Scale Electric Conversion Kit 1 89012 RC3 Steering Rack, Carbon Fiber 1 89013 Scros Saver Bolk, Nut, Spring (Blue) 1 89016 Servo Saver Bolk, Nut, Spring (Blue) 1 89026 Center Bulkhead Plate CF 1 89035 Gold Sheck Shaft 29mm 2 89054 Gold Sheck Shaft 38mm 2 89073 Servo Turnbuckle Som 2 89074 Geald Sheck Shaft 38mm 2 89075 Wheel Hex, Nuts, Blue 2 89078 Servo Turnbuckle Som 2 89079 Whoel Mech Hex Nuts, Blue 2 89123 RC8 Hotsink Brake Disc 2 89124 RC8 Hightmen Bearing, Set 1 89160 Drivetrain Bearing, Set 1 89224 Blue Countersunk Washer 10 89235 RC8 C Rear Stub Azle (Aluminum) 2 89236 RC8 C3 Gearbox Input Cup (Aluminum) 2 89236 RC8 Gearb	31550	2mm Blue Lecknut Elanged	
80030 1/8 Scale Electric Conversion Kit 1 89005 Aluminum Antonna Mount 1 89012 RC3 Stoering Rack, Carbon Fiber 1 89012 Center Bulkhead Plate CF 1 89045 RC8 FT 0.5 Degree Tee Bushing 1 89045 RC9 FT 0.5 Degree Tee Bushing 2 89054 Gold Sheck Sheft 38mm 2 89070 RC8 Ti Turnbuckle Sot 1 89073 Serve Turnbuckle Sot 2 89074 Rober Varnbuckles Smm 2 89075 Wheel Hex Aluminum 4 89094 Nyloc Wheel Hex Aluminum 2 89123 RC8 Heatsink Brake Disc 2 89136 RC8 Tlywheel, Kard 3 89160 Drivetrain Bearing, Set 1 89235 RC8 CMC Aluminum Top Plate (FT) 1 89236 RC8 CM Aluminum Top Plate (FT) 1 89237 RC8 Stob Alz (Aluminum) 2 89238 RC8 Gearbox Input Cup (Aluminum) 2 89238 RC8 Gearbox Input Cup (Alu		Shim blee Lockhol, Hunged	10
89005 Aluminum Antenna Mount 1 89012 RC3 Steering Rack, Carbon Fiber 1 89016 Servo Save Belk, Nut, Spring (Blue) 1 89045 RCG FT 0.5 Degree Tee Bushing 1 89045 RCG FT 0.5 Degree Tee Bushing 1 89054 Gold Shock Shaft 29mm 2 89075 Gold Shock Shaft 29mm 2 89071 Camber Turnbuckle Stm 1 89073 Sorro Turnbuckle Stm 2 89074 Myloc Wheel Hex Muts, Blue 2 89095 Wheel Hex, Aluminum 2 89123 RCG Hywheel, Mard 1 89146 RCG /T Clutch Shoes, Hard 3 89150 Drivetrain Bearing, Set 1 89234 Blue Aluminum Top Plate (FT) 1 89235 Black Aluminum Top Plate (FT) 1 89236 RCB Aren Stub Axle (Aluminum) 2 89235 RCB Cont Aluminum Steering Rack 1 89236 RCB Cont Stub Axle (Aluminum) 2 89245 RCB Cont Stub Axle (Aluminum) 2 89246 RCB Cont Stub Axle (80930	M3 Aluminum Lock Nut	6
89012 RC8 Steering Rack, Carbon Fiber 1 89016 Sorvo Saver Bolt, Nut, Spring (Blue) 1 89020 Center Bulkhead Plate CF 1 89043 RC8 TI 0.5 Degree Tee Bushing 1 89045 RC8 TI 0.5 Degree Tee Bushing 2 89053 Gold Sheck Shaft 38mm 2 89071 Camber Turnbuckle Som 2 89072 Servo Turnbuckle Amm 1 89082 RC8 Shack Standoffs, Aluminum 4 89095 Wheel Hex, Aluminum 2 89095 Wheel Hex, Aluminum 2 89163 RC8 Flywheel, Mard 1 89164 RC67/ Clutch Shees, Hard 3 89160 Drivetrain Bearing, Set 1 89223 RC8 C CNC Aluminum Top Plate (FT) 1 89235 RC8 Kal Aluminum Top Plate (FT) 1 89236 RC8 Gearbox Input Cup (Aluminum) 2 89235 RC6 Rear Stub Axle (Aluminum) 2 89236 RC8 Gearbox Input Cup (Aluminum) 2 89236 <td< td=""><td></td><td>1/8 Scale Electric Conversion Kit</td><td>1</td></td<>		1/8 Scale Electric Conversion Kit	1
89012 RC& Steering Rack, Carbon Fiber 1 89016 Servo Saver Bolt, Nut, Spring (Blue) 1 89020 Centor Bulkhead Plate CF 1 89043 RCB TT 0.5 Degree Toe Bushing 1 89045 Gold Shock Shaft 38mm 2 89053 Gold Shock Shaft 38mm 2 89070 RC& Ti Turnbuckle Som 2 89071 Camber Turnbuckle Som 2 89092 RCe Shock Standoffs, Aluminum 4 89093 Wheel Hex, Aluminum 2 89095 Wheel Hex, Aluminum 2 89133 RCG Heatsink Brack Disc 2 89146 RCG JT Clutch Shoes, Hard 3 89160 Drivetrain Bearing, Set 1 89228 RCG CA Cluminum Top Plate (FT) 1 89238 RCG Rear Stub Axle (Aluminum) 2 89238 RCG Gearbox Input Cup (Aluminum) 2 89238 RCG CA Collar, threaded Pr. 71 64229 Blue Countersunk Washer 1 89246 <t< td=""><td>89005</td><td>Aluminum Antenna Mount</td><td>1</td></t<>	89005	Aluminum Antenna Mount	1
spo16 Serve Saver Bell, Nut, Spring (Blue) 1 spo20 Center Bulkhead Plate CF 1 spo45 RCB FT 0.5 Degree Toe Bushing 1 spo54 Gold Sheck Shaft 32mm 2 spo70 RCB TT Urnbuckle Set 1 spo71 Camber Turnbuckle Samm 2 spo73 Serve Turnbuckle Amm 1 spo24 RCB Shock Standoffs, Aluminum 2 spo73 Serve Turnbuckle Amm 1 spo39 Whoel Mex, Aluminum 2 spo39 Whoel Mex, Aluminum 2 spo316 RCB Flywheel, Hard 3 sp160 Drivertrain Bearing, Set 1 sp223 Blue Countersunk Washer 10 sp223 RCG CA CA luminum Top Plate (FT) 1 sp2235 RCG CA CA luminum Steering Rack 1 sp2236 RCG Rear Stub Azle (Aluminum) 2 sp236 RCG Set and La (Aluminum) 2 sp236 RCG CA CA Lawinum Top Plate (FT) 1 sp236 RCG Rear Stub Azle (Al	89012	RC8 Steering Rack Carbon Fiber	
89020 Center Bulkhead Plaie CF 1 89045 RCB FT 0.5 Degree Toe Bushing 1 89053 Gold Shock Shaft 29mm 2 89053 Gold Shock Shaft 38mm 2 89070 RCB Ti Vurnbuckle 55m 2 89073 Servo Turnbuckle 55m 2 89073 Servo Turnbuckle 55m 2 89074 Myloc Wheel Mex Auts, Blue 2 89075 Wheel Mex Auts, Blue 2 89136 RCB Flywheel, Hard 3 89160 Drivetrain Bearing, Set 1 89229 Blue Aluminum Top Plate (FT) 1 89235 RCB CNC Aluminum Top Plate (FT) 1 89236 RCB Sout Aluminum Top Plate (FT) 1 89237 RCB Sout Aluminum Top Plate (FT) 1 89238 RCB Gearbox Input Cup (Aluminum) 2 89238 RCB Gearbox Input Cup (Aluminum) 2 89239 FT 1 6x23mm Front Shock Kit 1 89240 FT 1 6x23mm Front Shock Sole, Isrd Coated & Pr. Threaded - requires #39555 shock shafts <		. .	
89045 RC8 FT 0.5 Degree Toe Bushing 1 89053 Gold Shock Shaft 32mm 2 89070 RC8 Ti Turnbuckle Set 1 89071 Camber Turnbuckle Som 2 89073 Serve Turnbuckle Som 2 89073 Serve Turnbuckle Amm 1 89084 Gold Shock Standoffs, Aluminum 4 89095 Wheel Hex, Aluminum 2 89073 SC8 Heetsink Brake Disc 2 89132 RC8 Flywheel, Mard 1 89140 Drivetrain Bearing, Set 1 891512 RC8 Tfurth Shees, Hard 3 89160 Drivetrain Bearing, Set 1 89235 Blue Aluminum Top Plate (FT) 1 89236 RC8 Kor Stub Axle (Aluminum) 2 89236 RC8 Rear Stub Axle (Aluminum) 2 89236 RC8 Rear Stub Axle (Aluminum) 2 89236 RC8 Rear Stub Axle (Aluminum) 2 89237 RC8 Rear Stub Axle (Aluminum) 2 89238 RC8 Front Stub Axle (Aluminum)			
59053 Gold Shock Shaft 38mm 2 89054 Gold Shock Shaft 38mm 2 89070 RC8 T1 Turnbuckle Smm 2 89071 Camber Turnbuckle Smm 2 89072 RC8 Shock Standoffs, Aluminum 4 89093 Wheel Hex, Aluminum 2 89095 Wheel Hex, Aluminum 2 89133 RC8 Hywheel, Hard 1 89143 Steering Bearing, Set 1 89146 Steering Bearing, Set 1 89224 Blue Countersunk Washer 10 89235 RC8 CMC Aluminum Top Plate (FT) 1 89236 RC8 CMC Aluminum Top Plate (FT) 1 89237 RC8 Skid Plate 1 89238 RC8 Cearbox Input Cup (Aluminum) 2 89246 RC8 Gearbox Input Cup (Aluminum) 2 89239 FT 16x29mm Front Shock Moles, Hard Coarted & Pr. 89246 RC8 Searbox Input Cup (Aluminum) 2 89246 RC8 Searbox Maked Caluminum) 2 89245 16mm Shock Collar, Hreaded			
89054 Gold Shock Shaft 38mm 2 89070 RC8 Ti Turnbuckle Somm 1 89071 Camber Turnbuckle Somm 1 89072 Serve Turnbuckle Amm 1 89082 RC8 Shock Standoffs, Aluminum 4 89094 Nylec Wheel Hex Nuts, Blue 2 89095 Wheel Hex, Aluminum 2 89123 RC8 Heytsink Brack Disc 2 89136 RC8 Flywheel, Hard 3 89160 Drivetrain Bearing, Set 1 89232 Blue Countersunk Washer 10 89234 Blue Aluminum Top Plate (FT) 1 89235 RC8 Krent Stub Axle (Aluminum) 2 89236 RC8 Rear Stub Axle (Aluminum) 2 89236 RC8 Gerbox Input Cup (Aluminum) 2 89236 FT 16x29mm Front Shock Bodies, Hard Coated & Pr. Threaded - requires #39555 shock shafts 89346 FT 16x38m Rear Shock Kli 1 89345 I6mm Shock Collar, threaded 2 89346 RC8 FT Machined Rear Hubs Pr. Threaded - requires #39555 shock shafts	89045		1
89070 RC8 Ti Turnbuckle Set 1 89071 Camber Turnbuckle Smm 2 89073 Serve Turnbuckle Smm 1 89082 RC8 Shock Stendoffs, Aluminum 4 89095 Wheel Hex, Aluminum 2 89133 RC8 Hywheel, Hard 1 89146 RC8 Flywheel, Hard 3 89161 Steering Bearing, Set 1 89232 Blue Countersunk Washer 10 89233 RC8 CNC Aluminum Top Plete (FT) 1 89235 RC8 Ker Stub Axle (Aluminum) 2 89235 RC8 Kear Stub Axle (Aluminum) 2 89235 RC8 Gerbox Input Cup (Aluminum) 2 89236 RC8 Gerbox Input Cup (Aluminum) 2 89236 RC8 Gerbox Input Cup (Aluminum) 2 89237 RC8 Kol Gelax, Hard Coated & Pr. Threaded - requires #89555 shock shafts 7 89236 F1 fox29mm Front Shock Bodies, Hard Coated & Pr. Threaded - requires #89555 shock shafts 7 89345 Ioms Shock Collar, threaded 2	89053	Gold Shock Shaft 29mm	2
89071 Camber Turnbuckles Smm 2 89073 Serve Turnbuckle Amm 1 89082 RC8 Shock Standoffs, Aluminum 4 89094 Nyloc Wheel Hex, Nuts, Blue 2 89095 Wheel Hex, Aluminum 2 89133 RC8 Heatsink Brake Disc 2 89136 RC8 Flywheel, Hard 1 89160 Drivetrain Bearing, Set 1 89223 Blue Countersunk Washer 10 89235 RC8 CM Aluminum Top Plate (FT) 1 89235 RC8 CM Aluminum Top Plate (FT) 1 89235 RC8 Care Stub Axle (Aluminum) 2 89236 RC8 Gearbox Input Cup (Aluminum) 2 89236 RC8 FT Machined Steering Blocks Pr. Threaded - requires #39555 shock shafts 1 89346 FT 16x38mm Rear Shock Kit 1 89330 RC8	89054	Gold Shock Shaft 38mm	2
89071 Camber Turnbuckles Smm 2 89073 Serve Turnbuckle Amm 1 89082 RC8 Shock Standoffs, Aluminum 4 89094 Nyloc Wheel Hex, Nuts, Blue 2 89095 Wheel Hex, Aluminum 2 89133 RC8 Heatsink Brake Disc 2 89136 RC8 Flywheel, Hard 1 89160 Drivetrain Bearing, Set 1 89223 Blue Countersunk Washer 10 89235 RC8 CM Aluminum Top Plate (FT) 1 89235 RC8 CM Aluminum Top Plate (FT) 1 89235 RC8 Care Stub Axle (Aluminum) 2 89236 RC8 Gearbox Input Cup (Aluminum) 2 89236 RC8 FT Machined Steering Blocks Pr. Threaded - requires #39555 shock shafts 1 89346 FT 16x38mm Rear Shock Kit 1 89330 RC8			_
89073 Servo Turnbuckle 4mm 1 89082 RC8 Shock Standoffs, Aluminum 4 89094 Nyloc Wheel Hex, Aluminum 2 89123 RC8 Heatsink Brake Disc 2 89136 RC8 Flywheel, Hard 1 89146 RC8/T Clutch Shoes, Hard 3 89160 Drivetrain Bearing, Set 1 89123 Blue Countersunk Washer 10 89234 Blue Aluminum Top Plate (FT) 1 89235 RC8 CK CAluminum Steering Rack 1 89236 RC8 Skid Plate 1 89237 RC8 Skid Plate 1 89238 RC8 Gearbox Input Cup (Aluminum) 2 89239 FT 16x29mm Front Shock Kid 1 89239 FT 16x29mm Front Shock Bodies, Hard Coated & Pr. Threaded - requires #89555 shock shafts 89345 89345 FT 16x23mm Rear Shock Kit 1 89345 If Machined Steering Blocks Pr. 89345 If Machined Steering Blocks Pr. 89346 RC8 Aluminum A-Plate <td< td=""><td></td><td></td><td>-</td></td<>			-
89082 RC8 Shock Standoffs, Aluminum 4 89094 Nyloc Wheel Hex Nuts, Blue 2 89095 Wheel Hex Aluminum 2 89132 RC8 Heatsink Brake Disc 2 89134 RC8 Flywheel, Hard 1 89146 RC8/T Clutch Shoes, Hard 3 89160 Drivetrain Bearing, Set 1 89235 RC8 CMC Aluminum Top Plate (FT) 1 89235 RC8 CMC Aluminum Top Plate (FT) 1 89235 RC8 CR Caluminum Top Plate (FT) 1 89236 RC8 Front Stub Axle (Aluminum) 2 89236 RC8 Gearbox Input Cup (Aluminum) 2 89236 RC8 Front Stub Axle (Aluminum) 2 89236 RC8 Aluminum Sheplate Matheeeeeeeeeeeeeeeeeeeeeeeeeeeeeeeeeeee			
89094 Nyloc Wheel Hex Nots, Blue 2 89095 Wheel Hex, Aluminum 2 89132 RCB Hetsink Brake Disc 2 89134 RCB Hetsink Brake Disc 2 89146 RCB/T Clutch Shoes, Hard 3 89146 RCB/T Clutch Shoes, Hard 3 89146 Drivetrain Bearing, Set 1 89232 Blue Countersunk Washer 10 89233 RCB COUNTERSUNK Washer 1 89234 Black Aluminum Top Plate (FT) 1 89237 RCB Skid Plate 1 89238 RCG Front Stub Axie (Aluminum) 2 89288 RCG Fort Stub Axie (Aluminum) 2 89284 RCI 16x29mm Front Shock Kit 1 89291 F1 16x29mm Front Shock Kit 1 892934 FT 16x38mm Rear Shock Kit 1 89285 Shock Shafts 8 89344 FT 16x38mm Rear Shock Kit 1 89355 Iomm Shock Collar, threaded 2 89345 Iomm Piston 10x1.1 4 <	89073		1
89095 Wheel Hex, Aluminum 2 89123 RC8 Heatsink Brake Disc 2 89136 RC8 Flywheel, Hard 1 89146 RC8 Flywheel, Hard 3 89160 Drivetrain Bearing, Set 1 89224 Blue Countersunk Washer 10 89234 Blue Aluminum Top Plete (FT) 1 89235 RC8 CNC Aluminum Steering Rack 1 89237 RC8 Skid Plete 1 89238 RC8 Gearbox Input Cup (Aluminum) 2 89280 FT 16x29mm Front Shock Kit 1 89290 FT 16x29mm Front Shock Kit 1 89281 RC8 Gearbox Input Cup (Aluminum) 2 89280 RT 16x29mm Front Shock Kit 1 89281 RC8 FT Machined Steering Blocks Pr. Threaded - requires #89555 shock shafts 89346 FT 16x38mm Rear Shock Kolles, Hard Coated & Pr. 89346 FT 16x38mm Rear Shock Kol 1 1 89355 Shock Shaft 1 1 89345 I6mm Piston 1021.1 4	89082	RC8 Shock Standoffs, Aluminum	4
89095 Wheel Hex, Aluminum 2 89123 RC8 Heatsink Brake Disc 2 89136 RC8 Flywheel, Hard 1 89146 RC8 Flywheel, Hard 3 89160 Drivetrain Bearing, Set 1 89224 Blue Countersunk Washer 10 89234 Blue Aluminum Top Plete (FT) 1 89235 RC8 CNC Aluminum Steering Rack 1 89237 RC8 Skid Plete 1 89238 RC8 Gearbox Input Cup (Aluminum) 2 89280 FT 16x29mm Front Shock Kit 1 89290 FT 16x29mm Front Shock Kit 1 89281 RC8 Gearbox Input Cup (Aluminum) 2 89280 RT 16x29mm Front Shock Kit 1 89281 RC8 FT Machined Steering Blocks Pr. Threaded - requires #89555 shock shafts 89346 FT 16x38mm Rear Shock Kolles, Hard Coated & Pr. 89346 FT 16x38mm Rear Shock Kol 1 1 89355 Shock Shaft 1 1 89345 I6mm Piston 1021.1 4	89094	Nyloc Wheel Hex Nuts, Blue	2
89123 RC8 Heatsink Brake Disc 2 89136 RC8 Flywheel, Hard 1 89146 RC8/T Clutch Shoes, Hard 3 89160 Drivetrain Bearing Set 1 89228 Blue Countersunk Washer 10 89233 RC8 CMC Aluminum Top Plate (FT) 1 89234 Blue Aluminum Top Plate (FT) 1 89235 RC8 CMC Aluminum Top Plate (FT) 1 89236 RC8 Gearbox Input Cup (Aluminum) 2 89285 RC8 Front Stub Axle (Aluminum) 2 89286 RC8 Gearbox Input Cup (Aluminum) 2 89287 FT 16x29mm Front Shock Kolt 1 89298 FT 16x29mm Front Shock Bodies, Hard Coated & Pr. Threaded - requires #89555 shock shafts 89346 FT 16x38mm Rear Shock Kolt 1 89355 Iomas Shock Collar, threaded 2 89380 RC8 FT Machined Steering Blocks Pr. 89451 Myloc Wheel Nuts (Black) 4 89456 Iomminum A-Plate 1 89456 RC8 Aluminum P-Plate w/Pins, Set 1 89457 MD Shock Shaft, 4x38mm 1<			
89136 RCS Flywheel, Hard 1 89140 RCS/T Clutch Shoes, Hard 3 89160 Drivertrain Bearing, Set 1 89234 Blue Aluminum Top Plate (FT) 1 89235 RCS CNC Aluminum Steering Rack 1 89237 Blue Aluminum Top Plate (FT) 1 89237 RCS KMC Aluminum Top Plate (FT) 1 89237 RCS Kear Stub Axle (Aluminum) 2 89238 RCS Front Stub Axle (Aluminum) 2 89280 RCS Gearbox Input Cup (Aluminum) 2 89290 FT 16x29mm Front Shock Kit 1 89344 FT 16x38mm Rear Shock Bodies, Hard Coated & Pr. Threaded - requires #89555 shock shafts 89344 FT 16x38mm Rear Shock Kit 1 89355 16mm Shock Collar, threaded 2 89348 RCB FT Machined Steering Blocks Pr. Threaded - requires #89555 shock shafts 89348 RCB FT Machined Steering Blocks Pr. S9405 89405 Nyloc Wheel Nuts (Silver) 4 89406 RCB Aluminum A-Plate 1 89461 RCB Aluminum Rear Shock Tower 1 89462 <td< td=""><td></td><td>· · · · · · · · · · · · · · · · · · ·</td><td></td></td<>		· · · · · · · · · · · · · · · · · · ·	
89146 RC8/T Clutch Shoes, Hard 3 89160 Drivetrain Bearing, Set 1 89161 Steering Bearing Set 1 189229 Blue Countersunk Washer 10 89229 Blue Countersunk Washer 10 89232 RC6 CNC Aluminum Top Plate (FT) 1 89233 RC6 CMC Aluminum Top Plate (FT) 1 89234 RC6 Rear Stub Axle (Aluminum) 2 89285 RC6 Gearbox Input Cup (Aluminum) 2 89286 RC8 Gearbox Input Cup (Aluminum) 2 89286 RC8 Gearbox Input Cup (Aluminum) 2 89287 FT 16x29mm Front Shock Rodies, Hard Coated & Pr. Threaded - requires #89555 shock shafts 89344 FT 16x38mm Rear Shock Bodies, Hard Coated & Pr. Threaded - requires #89555 shock shafts 89345 I Gam Shock Collar, threaded 2 89346 FT 16x38mm Rear Shock Rodies, Hard Coated & Pr. 1 89345 I Gam Shock Collar, threaded 2 89346 FT 16x38mm Rear Shock Shafts 1 89345 I Gam Shock Collar, threaded 2 89346 FT 16x38mm Rear Shock Shores 1 </td <td></td> <td></td> <td></td>			
89160 Drivetrain Bearing, Set 1 89161 Steering Bearing Set 1 89223 Blue Aluminum Top Plate (FT) 1 89234 Blue Aluminum Top Plate (FT) 1 89235 RC8 CNC Aluminum Top Plate (FT) 1 89236 Black Aluminum Top Plate (FT) 1 89237 RC8 Skid Plate 1 89238 RC6 Front Stub Axle (Aluminum) 2 89288 RC6 Gearbox Input Cup (Aluminum) 2 89280 FT 16x29mm Front Shock Kult 1 89291 FT 16x29mm Front Shock Bodies, Hard Coated & Pr. Threaded - requires #89555 shock shafts 89344 FT 16x38mm Rear Shock Kult 1 1 89355 16mm Shock Collar, threaded 2 89380 89348 RC8 FT Machined Steering Blocks Pr. 89406 Nyloc Wheel Nuts (Silver) 4 89405 Nyloc Wheel Nuts (Silver) 4 89406 RC8 Aluminum A-Plate w/Pins, Set 1 89465 16mm Piston 10x1.1 4 89465 16mm Piston 10x1.1 4 89465 RC8 Aluminum Top			
89161 Steering Bearing Set 1 89229 Blue Countersunk Washer 10 89234 Blue Aluminum Top Plate (FT) 1 89235 RC8 CNC Aluminum Steering Rack 1 89235 RC8 CNC Aluminum Top Plate (FT) 1 89237 RC8 Skid Plate 1 89238 RC8 Front Stub Axle (Aluminum) 2 89286 RC8 Gear Stub Axle (Aluminum) 2 89280 FT 16x29mm Front Shock Kit 1 89290 FT 16x29mm Front Shock Bodies, Hard Coated & Pr. Threaded - requires #89555 shock shafts Pr. Threaded - requires #89555 shock shafts 89344 FT 16x38mm Rear Shock Kit 1 89355 16mm Shock Collar, threaded 2 89380 RC8 FT Machined Steering Blocks Pr. 89405 Nyloc Wheel Nuts (Silver) 4 89406 Nyloc Wheel Nuts (Silver) 4 89406 RC8 Aluminum Dol 1.1 4 89406 RC8 Aluminum Fort Shock Tower 1 89406 RC8 Aluminum Fort Shock Tower 1 89461 RC8	89146	RC8/T Clutch Shoes, Hard	3
89229 Blue Countersunk Washer 10 89234 Blue Aluminum Top Plate (FT) 1 89235 RC8 CKC Aluminum Steering Rack 1 89236 Black Aluminum Top Plate (FT) 1 89237 RC8 Skid Plate 1 89238 RC8 Front Stub Axle (Aluminum) 2 89285 RC8 Front Stub Axle (Aluminum) 2 89286 RC8 Gearbox Input Cup (Aluminum) 2 89280 FT 16x29mm Front Shock Koti 1 89291 FT 16x29mm Front Shock Koti 1 89344 FT 16x38mm Rear Shock Bodies, Hard Coated & Pr. Threaded - requires #89555 shock shafts 89345 I 16x38mm Rear Shock Bodies, Hard Coated & Pr. 1 89345 I Gmm Shock Collex, threaded 2 89380 RC8 FT Machined Steering Blocks Pr. 89345 I Gmashock Collex, threaded 2 89406 Nyloc Wheel Nuts (Black) 4 89406 Nyloc Wheel Nuts (Black) 4 89461 RC8 Aluminum C-Plate w/Pins, Set 1 89462 RC8 Alum	89160	Drivetrain Bearing, Set	1
89229 Blue Countersunk Washer 10 89234 Blue Aluminum Top Plate (FT) 1 89235 RC8 CKC Aluminum Steering Rack 1 89236 Black Aluminum Top Plate (FT) 1 89237 RC8 Skid Plate 1 89238 RC8 Front Stub Axle (Aluminum) 2 89285 RC8 Front Stub Axle (Aluminum) 2 89286 RC8 Gearbox Input Cup (Aluminum) 2 89280 FT 16x29mm Front Shock Koti 1 89291 FT 16x29mm Front Shock Koti 1 89344 FT 16x38mm Rear Shock Bodies, Hard Coated & Pr. Threaded - requires #89555 shock shafts 89345 I 16x38mm Rear Shock Bodies, Hard Coated & Pr. 1 89345 I Gmm Shock Collex, threaded 2 89380 RC8 FT Machined Steering Blocks Pr. 89345 I Gmashock Collex, threaded 2 89406 Nyloc Wheel Nuts (Black) 4 89406 Nyloc Wheel Nuts (Black) 4 89461 RC8 Aluminum C-Plate w/Pins, Set 1 89462 RC8 Alum	89161		1
89234 Blue Aluminum Top Plate (FT) 1 89235 RC8 CNC Aluminum Steering Rack 1 89236 Black Aluminum Top Plate (FT) 1 89237 RC8 Skid Plate 1 89238 RC8 Rear Stub Axle (Aluminum) 2 89285 RC8 Gearbox Input Cup (Aluminum) 2 89286 RC8 Gearbox Input Cup (Aluminum) 2 89280 FT 16x29mm Front Shock Kot 1 89291 FT 16x29mm Front Shock Bodies, Hard Coated & Threaded - requires #89555 shock shafts 8 89344 FT 16x38mm Rear Shock Rotit 1 89355 16mm Shock Coller, threaded 2 89380 RC8 FT Machined Rear Hubs Pr. 89340 Nyloc Wheel Nuts (Silver) 4 89450 Nyloc Wheel Nuts (Slack) 4 89451 IGmm Piston 10x1.1 4 89462 RC8 Aluminum A-Plate 1 89463 RC8 Aluminum Front Shock Tower 1 89464 RC8 Aluminum Front Shock Tower 1 89465 RC8 Aluminum Rear Shock Tower <td< td=""><td></td><td></td><td>-</td></td<>			-
89235RC8 CNC Aluminum Steering Rack189237RC8 Kid Plate189237RC8 Skid Plate189284RC8 Rear Stub Axle (Aluminum)289285RC8 Front Stub Axle (Aluminum)289286RC8 Gearbox Input Cup (Aluminum)289287RC8 Front Stub Axle (Aluminum)289286RC8 Gearbox Input Cup (Aluminum)289290FT 1 6x29mm Front Shock Kdt189291FT 16x29mm Front Shock Bodies, Hard Coated & Pr. Threaded - requires #89555 shock shafts89346FT 16x38mm Rear Shock Kdt189355Idmus Shock Collex, threaded289380RC8 FT Machined Steering BlocksPr.89381RC8 FT Machined Rear HubsPr.89405Nyloc Wheel Nuts (Slver)489406RC8 Aluminum A-Plate189464RC8 Aluminum A-Plate w/Pins, Set189465IGmm Piston 10x1.1489466RC8 Aluminum Rear Shock Tower189467RC8 Aluminum C-Plate w/Pins, Set189468RC8 Aluminum Rear Shock Tower189464RC8B Aluminum Rear Shock Tower189465RC8B Inner Hinge Pins, Amm HMA, Set189466RC8B Inner Hinge Pins, Amm HMA, Set189467HD Shock Shaft, 4x29mm189468HD Shock Shaft, 4x38mm189469HD Shock Shaft, 4x38mm189470RC8B Inner Hinge Pins, Set189476FT RC8B Light Outdrive, Front <td>-</td> <td></td> <td>-</td>	-		-
89236Black Aluminum Top Plate (FT)189237RC8 Skid Plate189284RC8 Rear Stub Axle (Aluminum)289285RC8 Front Stub Axle (Aluminum)289286RC8 Gearbox Input Cup (Aluminum)289290FT 16x29mm Front Shock Kit189291FT 16x29mm Front Shock Bodies, Hard Coated & Threaded - requires #89555 shock shafts89344FT 16x38mm Rear Shock Bodies, Hard Coated & Threaded - requires #89555 shock shafts89345FT 16x38mm Rear Shock Kit189380RC8 FT Machined Steering BlocksPr.89381RC8 FT Machined Steering BlocksPr.89405Nyloc Wheel Nuts (Black)489406RC8 Aluminum A-Plate189406RC8 Aluminum A-Plate189407RC8 Aluminum P-Plate w/Pins, Set189408RC8 Aluminum Forlate N/Pins, Set189409RC8 Aluminum Forlate N/Pins, Set189464RC8 Aluminum Forlate N/Pins, Set189465RC8 B Inner Hinge Pins, 4mm HMA, Set189466RC8B Inner Hinge Pins, 4mm HMA, Set189467HD Shock Shaft, 4x29mm189468HD Shock Shaft, 4x29mm189470RC8B Light Outdrive, Front289473FT RC8B Light Outdrive, Front289474FT RC8B Light Outdrive, Front289475FT RC8B Light Outdrive, Rear289488RC8.2 FT Rear Swaybar, 2.5 Green189499RC8.2 FT Rear Swaybar, 2.			
89237RC8 Skid Plate189284RC8 Rear Stub Axle (Aluminum)289285RC8 Front Stub Axle (Aluminum)289286RC8 Gearbox Input Cup (Aluminum)289280FT I6x29mm Front Shock Kit189290FT I6x29mm Front Shock Kot189241FT I6x29mm Front Shock Bodies, Hard Coated & Threaded - requires #89555 shock shafts89344FT I6x38mm Rear Shock Kit189345If Machined Steering BlocksPr.89346FT I6x38mm Rear Shock Kit189355I6mm Shock Collar, threaded289380RC8 FT Machined Steering BlocksPr.89405Nyloc Wheel Nuts (Silver)489406Nyloc Wheel Nuts (Black)489405Ifomm Piston 10x1.1489466RC8 Aluminum A-Plate189467RC8 Aluminum Font Shock Tower189468RC8 Aluminum C-Plate189464RC8B Aluminum Rear Shock Tower189465RC8B Aluminum Rear Shock Tower189466RC8B Aluminum Rear Shock Tower189467HD Shock Shaft, 4x29mm189468HD Shock Shaft, 4x29mm1894706FT RC8B Aluminum Rear Shock Tower1894707HD Shock Shaft, 4x29mm1894708HD Shock Shaft, 4x29mm1894709RC8B Aluminum Rear Shock Tower1894709HD Shock Shaft, 4x29mm1894709HD Shock Shaft, 4x29mm1894709 <td></td> <td></td> <td>1</td>			1
89284RC3 Rear Stub Axle (Aluminum)289285RC3 Front Stub Axle (Aluminum)289286RC3 Gearbox Input Cup (Aluminum)289280RC3 Gearbox Input Cup (Aluminum)289290FT 16x29mm Front Shock Klt189291FT 16x38mm Rear Shock Bodies, Hard Coated & Threaded - requires #89555 shock shafts89344FT 16x38mm Rear Shock Koles, Hard Coated & Threaded - requires #89555 shock shafts8935516mm Shock Collar, threaded289380RC8 FT Machined Steering BlocksPr.89381RC8 FT Machined Rear HubsPr.89405Nyloc Wheel Nuts (Silver)489406Nyloc Wheel Nuts (Black)489406RC8 Aluminum A-Plate189461RC8 Aluminum P-Plate w/Pins, Set189462RC8 Aluminum Front Shock Tower189463RC8 Aluminum Front Shock Tower189464RC8B Aluminum Rear Shock Tower189465RC8B Aluminum Rear Shock Tower189466RC8B Aluminum Rear Shock Tower189467HD Shock Shaft, 4x29mm189468HD Shock Shaft, 4x29mm189469RC8B Shock Tower Hinge Pin Bushings, Set189470RC8B Shock Standoff289471FT RC8B Light Outdrive, Rear289473Steel Shock Standoff289474FT RC8B Light Outdrive, Rear289483FT RC8B Light Outdrive, Rear189499RC8.2 FT Rear Swaybar, 2.5 Green <td>89236</td> <td>Black Aluminum Top Plate (FT)</td> <td>1</td>	89236	Black Aluminum Top Plate (FT)	1
89284RC3 Rear Stub Axle (Aluminum)289285RC3 Front Stub Axle (Aluminum)289286RC3 Gearbox Input Cup (Aluminum)289280RC3 Gearbox Input Cup (Aluminum)289290FT 16x29mm Front Shock Klt189291FT 16x38mm Rear Shock Bodies, Hard Coated & Threaded - requires #89555 shock shafts89344FT 16x38mm Rear Shock Koles, Hard Coated & Threaded - requires #89555 shock shafts8935516mm Shock Collar, threaded289380RC8 FT Machined Steering BlocksPr.89381RC8 FT Machined Rear HubsPr.89405Nyloc Wheel Nuts (Silver)489406Nyloc Wheel Nuts (Black)489406RC8 Aluminum A-Plate189461RC8 Aluminum P-Plate w/Pins, Set189462RC8 Aluminum Front Shock Tower189463RC8 Aluminum Front Shock Tower189464RC8B Aluminum Rear Shock Tower189465RC8B Aluminum Rear Shock Tower189466RC8B Aluminum Rear Shock Tower189467HD Shock Shaft, 4x29mm189468HD Shock Shaft, 4x29mm189469RC8B Shock Tower Hinge Pin Bushings, Set189470RC8B Shock Standoff289471FT RC8B Light Outdrive, Rear289473Steel Shock Standoff289474FT RC8B Light Outdrive, Rear289483FT RC8B Light Outdrive, Rear189499RC8.2 FT Rear Swaybar, 2.5 Green <td>89237</td> <td></td> <td>1</td>	89237		1
89285RC8 Front Stub Axle (Aluminum)289286RC8 Gearbox Input Cup (Aluminum)289290FT 16x29mm Front Shock Rodies, Hard Coated & Threaded - requires #89555 shock shafts89344FT 16x38mm Rear Shock Bodies, Hard Coated & Threaded - requires #89555 shock shafts89344FT 16x38mm Rear Shock Bodies, Hard Coated & Threaded - requires #89555 shock shafts89346FT 16x38mm Rear Shock Kit189380RC8 FT Machined Steering BlocksPr.89381RC8 FT Machined Rear HubsPr.89405Nyloc Wheel Nuts (Silver)489406Nyloc Wheel Nuts (Black)489406RC8 Aluminum A-Plate189461RC8 Aluminum B-Plate w/Pins, Set189462RC8 Aluminum C-Plate189463RC8 Aluminum Front Shock Tower189464RC8B Aluminum Rep Shock Tower189465RC8B Aluminum Rep Shock Tower189466MD Shock Shaft, 4x29mm189467MD Shock Shaft, 4x29mm189468HD Shock Shaft, 4x38mm189469HD Shock Shaft, 4x29mm189470RC8B Light Outdrive, Front289473Steel Shock Standoff289474FT RC8B Light Outdrive, Rear289487FT RC8B Light Outdri			
89286RC8 Gearbox Input Cup (Aluminum)289290FT 16x29mm Front Shock Kit189291FT 16x29mm Front Shock Kolies, Hard Coated & Threaded - requires #89555 shock shafts89344FT 16x38mm Rear Shock Bodies, Hard Coated & Threaded - requires #89555 shock shafts89345FT 16x38mm Rear Shock Kit189346FT 16x38mm Rear Shock Kit189345I Gmm Shock Collar, threaded289380RC8 FT Machined Steering BlocksPr.89405Nyloc Wheel Nuts (Slack)489406Nyloc Wheel Nuts (Black)489406RC8 Aluminum A-Plate189407RC8 Aluminum B-Plate w/Pins, Set189408RC8 Aluminum C-Plate189404RC8 Aluminum C-Plate w/Pins, Set189405RC8 Aluminum Rear Shock Tower189406RC8 Aluminum Rear Shock Tower189407MD Shock Shaft, 4x29mm189408MD Shock Shaft, 4x38mm189409MD Shock Shaft, 4x38mm189470RC8B Shock Tower Hinge Pin Bushings, Set189473Steel Shock Standoff289474FT RC8B Light Outdrive, Front289478FT RC8B Light Outdrive, Rear289478FT RC8B Light Outdrive, Rear289478FT RC8B Light Outdrive, Rear289478FT RC8B Light Outdrive, Rear289478FT RC8B Light Outdrive, Rear289489RC8.2 FT Rear Swaybar, 2.5 Green1<			
89290FT 16x29mm Front Shock Kit189291FT 16x29mm Front Shock Bodies, Hard Coated & Threaded - requires #89555 shock shaftsPr. Threaded - requires #89555 shock shafts89344FT 16x33mm Rear Shock Bodies, Hard Coated & Threaded - requires #89555 shock shaftsPr. 189355 16mm Shock Collar, threaded2 289380 RC8 FT Machined Steering BlocksPr. 89381 RC8 FT Machined Rear HubsPr. 89405 Nyloc Wheel Nuts (Silver)4 4 89406 Nyloc Wheel Nuts (Black)4 89406 RC8 Aluminum A-Plate1 189461 RC8 Aluminum A-Plate1 189462 RC8 Aluminum D-Plate w/Pins, Set1 189463 RC8 Aluminum D-Plate w/Pins, Set1 189464 RC8B Aluminum Front Shock Tower1 189464 RC8B Aluminum Front Shock Tower1 189466 RC8B Inner Hinge Pins, 4mm HMA, Set1 189467 HD Shock Shaft, 4x29mm1 189467 HD Shock Shaft, 4x29mm1 189470 RC8B Shock Tower Hinge Pin Bushings, Set1 1189477 FT RC8B Light Outdrive, Front2 2 2 89487 FT RC8B Light Outdrive, Rear2 2 89487 FT RC8B Light Outdrive, Rear2 2 89488 FT RC8B Light Outdrive, Rear2 2 89489 RC8.2 FT Rear Swaybar, 2.5 Green1 1 89499 RC8.2 FT Rear Swaybar, 2.5 Green1 1 89499 RC8.2 FT Rear Swaybar, 2.5 Green1 1 89499 RC8.2 FT Rear Swaybar, 2.4 Bilue1 89499 RC8.2 FT Rear Swaybar, 2.7 Blue1 1 89499 RC8.2 FT Rear Swaybar, 2.7 Blue			_
89291 FT 16x29mm Front Shock Bodies, Hard Coated & Pr. Threaded - requires #89555 shock shafts 89344 FT 16x38mm Rear Shock Bodies, Hard Coated & Pr. Threaded - requires #89555 shock shafts 89346 FT 16x38mm Rear Shock Kit 1 89347 RC8 FT Machined Steering Blocks Pr. 89380 RC8 FT Machined Rear Hubs Pr. 89405 Nyloc Wheel Nuts (Slack) 4 89406 Nyloc Wheel Nuts (Black) 4 89456 16mm Piston 10x1.1 4 89462 RC8 Aluminum A-Plate 1 89463 RC8 Aluminum C-Plate w/Pins, Set 1 89464 RC8B Aluminum Rear Shock Tower 1 89465 RC8B Aluminum Rear Shock Tower 1 89466 RC8B Aluminum Rear Shock Tower 1 89467 HD Shock Shaft, 4x29mm 1 89468 MD Shock Shaft, 4x29mm 1 89469 HD Shock Shaft, 4x38mm 1 89470 RC8B Shock Shaft, 4x38mm			
Threaded - requires #89555 shock shafts89344FT 15x38mm Rear Shock Bodies, Hard Coated & Threaded - requires #89555 shock shafts89346FT 15x38mm Rear Shock Kit18935516mm Shock Collar, threaded289380RC8 FT Machined Steering BlocksPr.89381RC8 FT Machined Rear HubsPr.89405Nyloc Wheel Nuts (Sliver)489406Nyloc Wheel Nuts (Black)48940516mm Piston 10x1.1489460RC8 Aluminum A-Plate189461RC8 Aluminum C-Plate189462RC8 Aluminum D-Plate w/Pins, Set189463RC8 Aluminum Front Shock Tower189464RC8B Aluminum Front Shock Tower189465RC8B Aluminum Rear Shock Tower189466RC8B Aluminum Front Shock Tower189467HD Shock Shaft, 4x29mm189468HD Shock Shaft, 4x38mm189473Steel Shock Tower Hinge Pin Bushings, Set189474FT RC8B Light Outdrive, Front289475FT RC8B Light Outdrive, Rear289476FT RC8B Light Outdrive, Rear289481FT RC8B Light Outdrive, Rear289482FT RC8B Light Outdrive, Rear289483RC8.2 FT Rear Swaybar, 2.5 Green189484RC8.2 FT Rear Swaybar, 2.6 White189499RC8.2 FT Rear Swaybar, 2.7 Blue189499RC8.2 FT Rear Swaybar, 2.7 Blue189499RC8.2 FT Re	89290	FT 16x29mm Front Shock Kit	1
89344FT 16x38mm Rear Shock Bodies, Hard Coated & Threaded - requires #89555 shock shafts89346FT 16x38mm Rear Shock Kit18935516mm Shock Collar, threaded289380RC8 FT Machined Steering BlocksPr.89381RC8 FT Machined Rear HubsPr.89405Nyloc Wheel Nuts (Silver)489406RC8 Aluminum A-Plate189461RC8 Aluminum A-Plate189462RC8 Aluminum A-Plate189463RC8 Aluminum D-Plate w/Pins, Set189464RC8B Aluminum Front Shock Tower189465RC8B Aluminum Front Shock Tower189466RC8B Aluminum Rear Shock Tower189467HD Shock Shaft, 4x29mm189468HD Shock Shaft, 4x29mm189469HC 8B Shock Tower Hinge Pins, 4mm HMA, Set189469HD Shock Shaft, 4x38mm189470FT RC8B Light Outdrive, Front289473Steel Shock Tower Hinge Pin Bushings, Set189476FT RC8B Light Outdrive, Front289481FT RC8B Light Outdrive, Front289482FT RC8B Light Outdrive, Rear289483RC8.2 FT Rear Swaybar, 2.5 Green1894949RC8.2 FT Rear Swaybar, 2.5 Green189499RC8.2 FT Rear Swaybar, 2.6 White189499RC8.2 FT Rear Swaybar, 2.6 White189499RC8.2 FT Rear Swaybar, 2.7 Blue189499RC8.2 FT Rear Swaybar, 2.7 Blue18	89291	FT 16x29mm Front Shock Bodies, Hard Coated &	Pr.
89344FT 16x38mm Rear Shock Bodies, Hard Coated & Threaded - requires #89555 shock shafts89346FT 16x38mm Rear Shock Kit18935516mm Shock Collar, threaded289380RC8 FT Machined Steering BlocksPr.89381RC8 FT Machined Rear HubsPr.89405Nyloc Wheel Nuts (Silver)489406RC8 Aluminum A-Plate189461RC8 Aluminum A-Plate189462RC8 Aluminum A-Plate189463RC8 Aluminum D-Plate w/Pins, Set189464RC8B Aluminum Front Shock Tower189465RC8B Aluminum Front Shock Tower189466RC8B Aluminum Rear Shock Tower189467HD Shock Shaft, 4x29mm189468HD Shock Shaft, 4x29mm189469HC 8B Shock Tower Hinge Pins, 4mm HMA, Set189469HD Shock Shaft, 4x38mm189470FT RC8B Light Outdrive, Front289473Steel Shock Tower Hinge Pin Bushings, Set189476FT RC8B Light Outdrive, Front289481FT RC8B Light Outdrive, Front289482FT RC8B Light Outdrive, Rear289483RC8.2 FT Rear Swaybar, 2.5 Green1894949RC8.2 FT Rear Swaybar, 2.5 Green189499RC8.2 FT Rear Swaybar, 2.6 White189499RC8.2 FT Rear Swaybar, 2.6 White189499RC8.2 FT Rear Swaybar, 2.7 Blue189499RC8.2 FT Rear Swaybar, 2.7 Blue18	-	Threaded - requires #89555 shock shafts	
Threaded - requires #89555 shock shafts 89346 FT 16x38mm Rear Shock Kit 1 89355 16mm Shock Collar, threaded 2 89380 RC8 FT Machined Steering Blocks Pr. 89381 RC8 FT Machined Rear Hubs Pr. 89405 Nyloc Wheel Nuts (Sliver) 4 89406 Nyloc Wheel Nuts (Black) 4 89456 16mm Piston 10x1.1 4 89462 RC8 Aluminum A-Plate 1 89463 RC8 Aluminum B-Plate w/Pins, Set 1 89464 RC88 Aluminum Front Shock Tower 1 89464 RC88 Aluminum Rear Shock Tower 1 89466 RC88 Inner Hinge Pins, 4mm HMA, Set 1 89466 RC88 Inner Hinge Pins, 4mm HMA, Set 1 89467 HD Shock Shaft, 4x38mm 1 89468 HD Shock Shaft, 4x38mm 1 89469 HD Shock Shaft, 4x38mm 1 89470 RC88 Light Outdrive, Front 2 89473 Steel Shock Standoff 2 89478 FT RC88 Light Ou	902//	•	D.
89346 FT 16x38mm Rear Shock Kit 1 89355 16mm Shock Collar, threaded 2 89380 RC8 FT Machined Steering Blocks Pr. 89381 RC8 FT Machined Rear Hubs Pr. 89405 Nyloc Wheel Nuts (Silver) 4 89406 Nyloc Wheel Nuts (Black) 4 89406 RC8 Aluminum A-Plate 1 89462 RC8 Aluminum A-Plate w/Pins, Set 1 89463 RC8 Aluminum C-Plate w/Pins, Set 1 89464 RC8B Aluminum Front Shock Tower 1 89465 RC8B Aluminum Rear Shock Tower 1 89466 RC8B Inner Hinge Pins, 4mm HMA, Set 1 89467 HD Shock Shaft, 4x29mm 1 89468 HD Shock Shaft, 4x38mm 1 89469 HD Shock Shaft, 4x38mm 1 89470 RC8B Shock Tower Hinge Pin Bushings, Set 1 89477 FT RC8B Light Outdrive, Front 2 89478 FT RC8B Light Outdrive, Rear 2 89481 FT RC8B Low B-Plate 1 89482 FT Rc8B Light Outdrive, Rear 2 8948	07344	· · · ·	F 1.
89355 16mm Shock Collar, threaded 2 89380 RC8 FT Machined Steering Blocks Pr. 89380 RC8 FT Machined Rear Hubs Pr. 89405 Nyloc Wheel Nuts (Silver) 4 89405 Nyloc Wheel Nuts (Black) 4 89406 RC8 Aluminum A-Plate 1 89460 RC8 Aluminum B-Plate w/Pins, Set 1 89461 RC8 Aluminum D-Plate w/Pins, Set 1 89462 RC8 Aluminum D-Plate w/Pins, Set 1 89463 RC8 Aluminum Pront Shock Tower 1 89464 RC8B Aluminum Rear Shock Tower 1 89465 RC8B Inner Hinge Pins, 4mm HMA, Set 1 89466 RC8B Inner Hinge Pins, 4mm HMA, Set 1 89467 HD Shock Shaft, 4x29mm 1 89468 HD Shock Kands, 5et 1 89470 RC8B Shock Tower Hinge Pin Bushings, Set 1 89477 FT RC8B Light Outdrive, Front 2 89478 FT RC8B Light Outdrive, Rear 2 89485 FT RC8B Low B-Plate 1 89485 FT RC8B Low B-Plate 1 <			
89380 RC8 FT Machined Steering Blocks Pr. 89381 RC8 FT Machined Rear Hubs Pr. 89405 Nyloc Wheel Nuts (Silver) 4 89406 Nyloc Wheel Nuts (Black) 4 89406 Nyloc Wheel Nuts (Black) 4 89406 RC8 Aluminum A-Plate 1 89462 RC8 Aluminum A-Plate w/Pins, Set 1 89463 RC8 Aluminum C-Plate w/Pins, Set 1 89464 RC88 Aluminum Front Shock Tower 1 89465 RC88 Aluminum Front Shock Tower 1 89466 RC88 Aluminum Rear Shock Tower 1 89467 HD Shock Shaft, 4x29mm 1 89468 HD Shock Shaft, 4x38mm 1 89469 HD Shock Shaft, 4x38mm 1 89470 RC88 Shock Tower Hinge Pin Bushings, Set 1 89473 Steel Shock Standoff 2 89474 FT RC8B Light Outdrive, Front 2 89481 FT RC8B Low B-Plate Inserts 2 89482 FT RC8B Low B-Plate Inserts 2 89483 RC8.2 FT Rear Swaybar, 2.5 Green 1 89489	89346		1
89381 RC8 FT Machined Rear Hubs Pr. 89405 Nyloc Wheel Nuts (Silver) 4 89406 Nyloc Wheel Nuts (Black) 4 89406 Nyloc Wheel Nuts (Black) 4 89456 16mm Piston 10x1.1 4 89460 RC8 Aluminum A-Plate 1 89461 RC8 Aluminum B-Plate w/Pins, Set 1 89462 RC8 Aluminum C-Plate 1 89463 RC8 Aluminum Pents W/Pins, Set 1 89464 RC8B Aluminum Front Shock Tower 1 89465 RC8B Aluminum Rear Shock Tower 1 89466 RC8B Inner Hinge Pins, 4mm HMA, Set 1 89467 HD Shock Shaft, 4x29mm 1 89468 HD Shock Shaft, 4x38mm 1 89470 RC8B Shock Tower Hinge Pin Bushings, Set 1 89473 Steel Shock Tower Hinge Pin Bushings, Set 1 89476 FT RC8B Light Outdrive, Front 2 89478 FT RC8B Light Outdrive, Rear 2 89478 FT RC8B Low B-Plate 1 89482 FT RC8B Low B-Plate Inserts 2 89483	89355	16mm Shock Collar, threaded	2
89381 RC8 FT Machined Rear Hubs Pr. 89405 Nyloc Wheel Nuts (Silver) 4 89406 Nyloc Wheel Nuts (Black) 4 89406 Nyloc Wheel Nuts (Black) 4 89456 16mm Piston 10x1.1 4 89460 RC8 Aluminum A-Plate 1 89461 RC8 Aluminum B-Plate w/Pins, Set 1 89462 RC8 Aluminum C-Plate 1 89463 RC8 Aluminum Pents W/Pins, Set 1 89464 RC8B Aluminum Front Shock Tower 1 89465 RC8B Aluminum Rear Shock Tower 1 89466 RC8B Inner Hinge Pins, 4mm HMA, Set 1 89467 HD Shock Shaft, 4x29mm 1 89468 HD Shock Shaft, 4x38mm 1 89470 RC8B Shock Tower Hinge Pin Bushings, Set 1 89473 Steel Shock Tower Hinge Pin Bushings, Set 1 89476 FT RC8B Light Outdrive, Front 2 89478 FT RC8B Light Outdrive, Rear 2 89478 FT RC8B Low B-Plate 1 89482 FT RC8B Low B-Plate Inserts 2 89483	89380	RC8 FT Machined Steering Blocks	Pr.
89405 Nyloc Wheel Nuts (Silver) 4 89406 Nyloc Wheel Nuts (Black) 4 89406 RC8 Aluminum A-Plate 1 89460 RC8 Aluminum A-Plate w/Pins, Set 1 89461 RC8 Aluminum B-Plate w/Pins, Set 1 89462 RC8 Aluminum B-Plate w/Pins, Set 1 89463 RC8 Aluminum C-Plate w/Pins, Set 1 89464 RC8B Aluminum Front Shock Tower 1 89465 RC8B Aluminum Front Shock Tower 1 89466 RC8B Aluminum Rear Shock Tower 1 89467 HD Shock Shaft, 4x29mm 1 89468 HD Shock Shaft, 4x29mm 1 89469 HD Shock Shaft, 4x38mm 1 89470 RC8B Shock Tower Hinge Pin Bushings, Set 1 89473 Steel Shock Standoff 2 89474 FT RC8B Light Outdrive, Front 2 89475 FT RC8B Light Outdrive, Rear 2 89481 FT RC8B Low B-Plate Inserts 2 89482 FT RC8B Aluminum Steering Posts 2 89483 RC8.2 FT Rear Swaybar, 2.6 White 1	80381		-
89406 Nyloc Wheel Nuts (Black) 4 89456 16mm Piston 10x1.1 4 89450 RC8 Aluminum A-Plate 1 89460 RC8 Aluminum B-Plate w/Pins, Set 1 89461 RC8 Aluminum C-Plate w/Pins, Set 1 89462 RC8 Aluminum C-Plate w/Pins, Set 1 89464 RC8 Aluminum Front Shock Tower 1 89465 RC8 Aluminum Front Shock Tower 1 89466 RC8B Aluminum Front Shock Tower 1 89466 RC8B Aluminum Front Shock Tower 1 89467 HD Shock Shaft, 4x29mm 1 89468 HD Shock Shaft, 4x29mm 1 89469 HD Shock Shaft, 4x38mm 1 89469 HD Shock Shaft, 4x38mm 1 89470 RC8B Shock Tower Hinge Pin Bushings, Set 1 89473 Steel Shock Tower Hinge Pin Bushings, Set 1 89476 FT RC8B Light Outdrive, Front 2 89477 FT RC8B Light Outdrive, Rear 2 89481 FT RC8B Low B-Plate 1 89482 FT RC8B Light Outdrive, Rear 2 89			
8945616mm Piston 10x1.1489460RC8 Aluminum A-Plate189461RC8 Aluminum B-Plate w/Pins, Set189462RC8 Aluminum C-Plate189463RC8 Aluminum D-Plate w/Pins, Set189464RC8B Aluminum Front Shock Tower189465RC8B Aluminum Front Shock Tower189466RC8B Inner Hinge Pins, 4mm HMA, Set189467HD Shock Shaft, 4x29mm189468HD Shock Shaft, 4x38mm189469HD Shock Ends, Set189470RC8B Shock Tower Hinge Pin Bushings, Set189473Steel Shock Standoff289476FT RC8B Light Outdrive, Front289477FT RC8B Light Outdrive, Rear289478FT RC8B Light Outdrive, Rear289481FT RC8B Low B-Plate189482FT RC8B Aluminum Steering Posts289483RC8.2 FT Rear Swaybar, 2.5 Green189489RC8.2 FT Rear Swaybar, 2.5 Green189490RC8.2 FT Rear Swaybar, 2.6 White189491RG8B Light Diff Ring Gear, Includes Diff Gasket18949216mm Piston 5x1.1 + 5x1.2489494RC8B Light Diff Ring Gear, A4T189495RC8.2 FT Rear Swaybar, 2.3 White189496Diff Outdrive289529RC8.2 FT Front Swaybar, 2.2 Green189530RC8.2 FT Front Swaybar, 2.3 White189533RC8.2 FT Front Swaybar, 2.3 White1 <t< td=""><td></td><td></td><td>-</td></t<>			-
89460 RC8 Aluminum A-Plate 1 89461 RC8 Aluminum B-Plate w/Pins, Set 1 89462 RC8 Aluminum C-Plate 1 89463 RC8 Aluminum Front Shock Tower 1 89464 RC8B Aluminum Front Shock Tower 1 89465 RC8B Aluminum Front Shock Tower 1 89466 RC8B Aluminum Rear Shock Tower 1 89467 HD Shock Shaft, 4x29mm 1 89468 HD Shock Shaft, 4x38mm 1 89469 HD Shock Ends, Set 1 89470 RC8B Shock Tower Hinge Pin Bushings, Set 1 89473 Steel Shock Standoff 2 89474 FT RC8B Light Outdrive, Front 2 89473 FT RC8B Light Outdrive, Rear 2 89474 FT RC8B Light Outdrive, Rear 2 89475 FT RC8B Light Outdrive, Rear 2 89476 FT RC8B Light Outdrive, Its and the set and the s	89406		4
89461 RC8 Aluminum B-Plate w/Pins, Set 1 89462 RC8 Aluminum C-Plate 1 89463 RC8 Aluminum Front Shock Tower 1 89464 RC8B Aluminum Front Shock Tower 1 89465 RC8B Aluminum Front Shock Tower 1 89466 RC8B Inner Hinge Pins, 4mm HMA, Set 1 89467 HD Shock Shaft, 4x29mm 1 89468 HD Shock Shaft, 4x29mm 1 89469 HD Shock Ends, Set 1 89470 RC8B Shock Tower Hinge Pin Bushings, Set 1 89473 Steel Shock Standoff 2 89476 FT RC8B Light Outdrive, Front 2 89478 FT RC8B Light Outdrive, Rear 2 89481 FT RC8B Light Outdrive, Rear 2 89482 FT RC8B Low B-Plate 1 89483 FT RC8B Aluminum Steering Posts 2 89484 RC8.2 FT Rear Swaybar, 2.5 Green 1 89489 RC8.2 FT Rear Swaybar, 2.8 Yellow 1 89490 RC8.2 FT Rear Swaybar, 2.8 Yellow 1 89492 Iomm Piston 5x1.1 + 5x1.2 4			
89462 RC8 Aluminum C-Plate 1 89463 RC8 Aluminum D-Plate w/Pins, Set 1 89464 RC8B Aluminum Front Shock Tower 1 89464 RC8B Aluminum Rear Shock Tower 1 89465 RC8B Aluminum Rear Shock Tower 1 89466 RC8B Inner Hinge Pins, Amm HMA, Set 1 89467 HD Shock Shaft, 4x29mm 1 89469 HD Shock Ends, Set 1 89470 RC8B Shock Tower Hinge Pin Bushings, Set 1 89477 RC8B Shock Tower Hinge Pin Bushings, Set 1 89473 Steel Shock Standoff 2 89476 FT RC8B Light Outdrive, Front 2 89477 FT RC8B Light Outdrive, Rear 2 89481 FT RC8B Low B-Plate 1 89482 FT RC8B Aluminum Steering Posts 2 89483 RC8.2 FT Rear Swaybar, 2.5 Green 1 89489 RC8.2 FT Rear Swaybar, 2.6 White 1 89489 RC8.2 FT Rear Swaybar, 2.8 Yellow 1 89490 RC8.2 FT Rear Swaybar, 2.4 White 1 89492 I6mm Piston 5x1.1 + 5x1.2 4 <	89456		4
89462 RC8 Aluminum C-Plate 1 89463 RC8 Aluminum D-Plate w/Pins, Set 1 89464 RC8B Aluminum Front Shock Tower 1 89464 RC8B Aluminum Rear Shock Tower 1 89465 RC8B Aluminum Rear Shock Tower 1 89466 RC8B Inner Hinge Pins, Amm HMA, Set 1 89467 HD Shock Shaft, 4x29mm 1 89469 HD Shock Ends, Set 1 89470 RC8B Shock Tower Hinge Pin Bushings, Set 1 89477 RC8B Shock Tower Hinge Pin Bushings, Set 1 89473 Steel Shock Standoff 2 89476 FT RC8B Light Outdrive, Front 2 89477 FT RC8B Light Outdrive, Rear 2 89481 FT RC8B Low B-Plate 1 89482 FT RC8B Aluminum Steering Posts 2 89483 RC8.2 FT Rear Swaybar, 2.5 Green 1 89489 RC8.2 FT Rear Swaybar, 2.6 White 1 89489 RC8.2 FT Rear Swaybar, 2.8 Yellow 1 89490 RC8.2 FT Rear Swaybar, 2.4 White 1 89492 I6mm Piston 5x1.1 + 5x1.2 4 <		RC8 Aluminum A-Plate	-
89463 RC8 Aluminum D-Plate w/Pins, Set 1 89464 RC8B Aluminum Front Shock Tower 1 89465 RC8B Aluminum Rear Shock Tower 1 89465 RC8B Inner Hinge Pins, 4mm HMA, Set 1 89466 RC8B Inner Hinge Pins, 4mm HMA, Set 1 89467 HD Shock Shaft, 4x29mm 1 89468 HD Shock Shaft, 4x38mm 1 89469 HD Shock Ends, Set 1 89470 RC8B Shock Tower Hinge Pin Bushings, Set 1 89473 Steel Shock Standoff 2 89474 FT RC8B Light Outdrive, Front 2 89475 FT RC8B Light Outdrive, Front 2 89478 FT RC8B Light Outdrive, Rear 2 89481 FT RC8B Low B-Plate 1 89482 FT RC8B Low B-Plate Inserts 2 89483 FT RC8B Aluminum Steering Posts 2 89484 RC8.2 FT Rear Swaybar, 2.5 Green 1 89489 RC8.2 FT Rear Swaybar, 2.7 Blue 1 89490 RC8.2 FT Rear Swaybar, 2.8 Yellow 1 89492 16mm Piston 5x1.1 + 5x1.2 4 <	89460		1
89464 RC8B Aluminum Front Shock Tower 1 89465 RC8B Aluminum Rear Shock Tower 1 89465 RC8B Inner Hinge Pins, 4mm HMA, Set 1 89466 RC8B Inner Hinge Pins, 4mm HMA, Set 1 89467 HD Shock Shaft, 4x29mm 1 89468 HD Shock Shaft, 4x38mm 1 89469 HD Shock Ends, Set 1 89470 RC8B Shock Tower Hinge Pin Bushings, Set 1 89473 Steel Shock Standoff 2 89474 FT RC8B +3mm Chassis 1 89475 FT RC8B Light Outdrive, Front 2 89476 FT RC8B Light Outdrive, Rear 2 89478 FT RC8B Light Outdrive, Rear 2 89481 FT RC8B Low B-Plate 1 89482 FT RC8B Aluminum Steering Posts 2 89483 RC8.2 FT Rear Swaybar, 2.5 Green 1 89489 RC8.2 FT Rear Swaybar, 2.6 White 1 89489 RC8.2 FT Rear Swaybar, 2.7 Blue 1 89490 RC8.2 FT Rear Swaybar, 2.8 Yellow 1 89492 Iomm Piston 5x1.1 + 5x1.2 4	89460 89461	RC8 Aluminum B-Plate w/Pins, Set	1
SolarNoteNote89465RC8B Aluminum Rear Shock Tower189466RC8B Inner Hinge Pins, 4mm HMA, Set189467HD Shock Shaft, 4x29mm189468HD Shock Shaft, 4x38mm189469HD Shock Ends, Set189470RC8B Shock Tower Hinge Pin Bushings, Set189473Steel Shock Standoff289476FT RC8B +3mm Chassis189477FT RC8B Light Outdrive, Front289478FT RC8B Light Outdrive, Rear289481FT RC8B Light Outdrive, Rear289485FT RC8B Low B-Plate189482FT RC8B Low B-Plate Inserts289483RC8.2 FT Rear Swaybar, 2.5 Green189489RC8.2 FT Rear Swaybar, 2.6 White189490RC8.2 FT Rear Swaybar, 2.7 Blue189491I6mm Piston 5x1.1 + 5x1.2489492I6mm Piston 5x1.1 + 5x1.2489493RC8 FT Light Spur Gear, 44T189495RC8 FT Light Spur Gear, 44T189530RC8.2 FT Rear Swaybar Kit189531RC8.2 FT Front Swaybar, 2.3 White189532RC8.2 FT Front Swaybar, 2.3 White189533RC8.2 FT Front Swaybar, 2.4 Blue1	89460 89461 89462	RC8 Aluminum B-Plate w/Pins, Set RC8 Aluminum C-Plate	1 1 1
89466 RC8B Inner Hinge Pins, 4mm HMA, Set 1 89467 HD Shock Shaft, 4x29mm 1 89468 HD Shock Shaft, 4x38mm 1 89468 HD Shock Ends, Set 1 89469 HD Shock Ends, Set 1 89469 HD Shock Ends, Set 1 89470 RC8B Shock Tower Hinge Pin Bushings, Set 1 89473 Steel Shock Standoff 2 89474 FT RC8B + 3mm Chassis 1 89475 FT RC8B Light Outdrive, Front 2 89476 FT RC8B Light Outdrive, Rear 2 89478 FT RC8B Low B-Plate 1 89482 FT RC8B Low B-Plate Inserts 2 89485 FT RC8B Aluminum Steering Posts 2 89487 RC8.2 FT Rear Swaybar, 2.5 Green 1 89488 RC8.2 FT Rear Swaybar, 2.6 White 1 89489 RC8.2 FT Rear Swaybar, 2.7 Blue 1 89490 RC8.2 FT Rear Swaybar, 2.8 Yellow 1 89491 I6mm Piston 5x1.1 + 5x1.2 4 89492 RC8 FT Light Spur Gear, 44T 1 89495 RC8.2	89460 89461 89462 89463	RC8 Aluminum B-Plate w/Pins, Set RC8 Aluminum C-Plate RC8 Aluminum D-Plate w/Pins, Set	1 1 1 1
89467 HD Shock Shaft, 4x29mm 1 89468 HD Shock Shaft, 4x38mm 1 89468 HD Shock Ends, Set 1 89469 HD Shock Ends, Set 1 89470 RC8B Shock Tower Hinge Pin Bushings, Set 1 89473 Steel Shock Standoff 2 89474 FT RC8B +3mm Chassis 1 89475 FT RC8B Light Outdrive, Front 2 89476 FT RC8B Light Outdrive, Rear 2 89478 FT RC8B Light Outdrive, Rear 2 89481 FT RC8B Low B-Plate 1 89482 FT RC8B Low B-Plate Inserts 2 89485 FT RC8B Aluminum Steering Posts 2 89487 RC8.2 FT Rear Swaybar, 2.5 Green 1 89488 RC8.2 FT Rear Swaybar, 2.6 White 1 89489 RC8.2 FT Rear Swaybar, 2.7 Blue 1 89490 RC8.2 FT Rear Swaybar, 2.8 Yellow 1 89491 I6mm Piston 5x1.1 + 5x1.2 4 89492 I6m Piston 5x1.1 + 5x1.2 4 89495 RC8 FT Light Spur Gear, Includes Diff Gasket 1 89495	89460 89461 89462 89463	RC8 Aluminum B-Plate w/Pins, Set RC8 Aluminum C-Plate RC8 Aluminum D-Plate w/Pins, Set	1 1 1 1
89467 HD Shock Shaft, 4x29mm 1 89468 HD Shock Shaft, 4x38mm 1 89468 HD Shock Ends, Set 1 89469 HD Shock Ends, Set 1 89470 RC8B Shock Tower Hinge Pin Bushings, Set 1 89473 Steel Shock Standoff 2 89474 FT RC8B +3mm Chassis 1 89475 FT RC8B Light Outdrive, Front 2 89476 FT RC8B Light Outdrive, Rear 2 89478 FT RC8B Light Outdrive, Rear 2 89481 FT RC8B Low B-Plate 1 89482 FT RC8B Low B-Plate Inserts 2 89485 FT RC8B Aluminum Steering Posts 2 89487 RC8.2 FT Rear Swaybar, 2.5 Green 1 89488 RC8.2 FT Rear Swaybar, 2.6 White 1 89489 RC8.2 FT Rear Swaybar, 2.7 Blue 1 89490 RC8.2 FT Rear Swaybar, 2.8 Yellow 1 89491 I6mm Piston 5x1.1 + 5x1.2 4 89492 I6m Piston 5x1.1 + 5x1.2 4 89495 RC8 FT Light Spur Gear, Includes Diff Gasket 1 89495	89460 89461 89462 89463 89464	RC8 Aluminum B-Plate w/Pins, Set RC8 Aluminum C-Plate RC8 Aluminum D-Plate w/Pins, Set RC8B Aluminum Front Shock Tower RC8B Aluminum Rear Shock Tower	1 1 1 1 1
89468 HD Shock Shaft, 4x38mm 1 89469 HD Shock Ends, Set 1 89469 HD Shock Ends, Set 1 89470 RC8B Shock Tower Hinge Pin Bushings, Set 1 89470 RC8B Shock Standoff 2 89473 Steel Shock Standoff 2 89474 FT RC8B + 3mm Chassis 1 89475 FT RC8B Light Outdrive, Front 2 89478 FT RC8B Light Outdrive, Rear 2 89481 FT RC8B Low B-Plate 1 89482 FT RC8B Low B-Plate Inserts 2 89485 FT RC8B Aluminum Steering Posts 2 89487 RC8.2 FT Rear Swaybar, 2.5 Green 1 89488 RC8.2 FT Rear Swaybar, 2.6 White 1 89489 RC8.2 FT Rear Swaybar, 2.7 Blue 1 89490 RC8.2 FT Rear Swaybar, 2.8 Yellow 1 89491 I6mm Piston 5x1.1 + 5x1.2 4 89492 I6mm Piston 5x1.1 + 5x1.2 4 89495 RC8 FT Light Spur Gear, 44T 1 89495 RC8.2 FT Motor Mount Set 1 89530 RC8.2 FT Fron	89460 89461 89462 89463 89464 89465	RC8 Aluminum B-Plate w/Pins, Set RC8 Aluminum C-Plate RC8 Aluminum D-Plate w/Pins, Set RC8B Aluminum Front Shock Tower RC8B Aluminum Rear Shock Tower	1 1 1 1 1 1 1
89469 HD Shock Ends, Set 1 89470 RC8B Shock Tower Hinge Pin Bushings, Set 1 89470 Steel Shock Standoff 2 89473 Steel Shock Standoff 2 89474 FT RC8B +3mm Chassis 1 89475 FT RC8B Light Outdrive, Front 2 89476 FT RC8B Light Outdrive, Rear 2 89477 FT RC8B Light Outdrive, Rear 2 89478 FT RC8B Low B-Plate 1 89482 FT RC8B Low B-Plate Inserts 2 89485 FT RC8B Aluminum Steering Posts 2 89487 RC8.2 FT Rear Swaybar, 2.5 Green 1 89488 RC8.2 FT Rear Swaybar, 2.6 White 1 89489 RC8.2 FT Rear Swaybar, 2.7 Blue 1 89489 RC8.2 FT Rear Swaybar, 2.8 Yellow 1 89490 RC8.2 FT Rear Swaybar, 2.8 Yellow 1 89491 I6mm Piston 5x1.1 + 5x1.2 4 89492 I6mm Piston 5x1.1 + 5x1.2 4 89493 RC8.2 FT Motor Mount Set 1 89495 RC8.2 FT Motor Mount Set 1 89530	89460 89461 89462 89463 89464 89465 89466	RC8 Aluminum B-Plate w/Pins, Set RC8 Aluminum C-Plate RC8 Aluminum D-Plate w/Pins, Set RC8B Aluminum Front Shock Tower RC8B Aluminum Rear Shock Tower RC8B Inner Hinge Pins, 4mm HMA, Set	1 1 1 1 1 1 1
89470 RC8B Shock Tower Hinge Pin Bushings, Set 1 89473 Steel Shock Standoff 2 89473 Steel Shock Standoff 2 89476 FT RC8B +3mm Chassis 1 89477 FT RC8B Light Outdrive, Front 2 89478 FT RC8B Light Outdrive, Rear 2 89478 FT RC8B Light Outdrive, Rear 2 89481 FT RC8B Low B-Plate 1 89482 FT RC8B Low B-Plate Inserts 2 89485 FT RC8B Aluminum Steering Posts 2 89487 RC8.2 FT Rear Swaybar, 2.5 Green 1 89488 RC8.2 FT Rear Swaybar, 2.6 White 1 89489 RC8.2 FT Rear Swaybar, 2.7 Blue 1 89489 RC8.2 FT Rear Swaybar, 2.8 Yellow 1 89490 RC8.2 FT Rear Swaybar, 2.8 Yellow 1 89492 16mm Piston 5x1.1 + 5x1.2 4 89494 RC8B Light Diff Ring Gear, Includes Diff Gasket 1 89495 RC8 FT Light Spur Gear, 44T 1 89496 Diff Outdrive 2 89529 RC8.2 FT Motor Mount Set 1	89460 89461 89462 89463 89464 89465 89466 89466 89467	RC8 Aluminum B-Plate w/Pins, Set RC8 Aluminum C-Plate RC8 Aluminum D-Plate w/Pins, Set RC8B Aluminum Front Shock Tower RC8B Aluminum Rear Shock Tower RC8B Inner Hinge Pins, 4mm HMA, Set HD Shock Shaft, 4x29mm	1 1 1 1 1 1 1 1 1
89473 Steel Shock Standoff 2 89476 FT RC8B +3mm Chassis 1 89476 FT RC8B Light Outdrive, Front 2 89477 FT RC8B Light Outdrive, Rear 2 89478 FT RC8B Light Outdrive, Rear 2 89478 FT RC8B Light Outdrive, Rear 2 89481 FT RC8B Low B-Plate 1 89482 FT RC8B Low B-Plate Inserts 2 89485 FT RC8B Aluminum Steering Posts 2 89487 RC8.2 FT Rear Swaybar, 2.5 Green 1 89488 RC8.2 FT Rear Swaybar, 2.6 White 1 89489 RC8.2 FT Rear Swaybar, 2.7 Blue 1 89490 RC8.2 FT Rear Swaybar, 2.8 Yellow 1 89491 I6mm Piston 5x1.1 + 5x1.2 4 89492 I6mm Piston 5x1.1 + 5x1.2 4 89493 RC8.2 FT Light Spur Gear, Includes Diff Gasket 1 89495 RC8 FL Light Spur Gear, 44T 1 89496 Diff Outdrive 2 89529 RC8.2 FT Motor Mount Set 1 89530 RC8.2 FT Front Swaybar, 2.2 Green 1 8953	89460 89461 89462 89463 89464 89465 89466 89466 89467 89468	RC8 Aluminum B-Plate w/Pins, Set RC8 Aluminum C-Plate RC8 Aluminum D-Plate w/Pins, Set RC8B Aluminum Front Shock Tower RC8B Aluminum Rear Shock Tower RC8B Inner Hinge Pins, 4mm HMA, Set HD Shock Shaft, 4x29mm HD Shock Shaft, 4x38mm	1 1 1 1 1 1 1 1 1 1 1 1
89476 FT RC8B + 3mm Chassis 1 89477 FT RC8B Light Outdrive, Front 2 89478 FT RC8B Light Outdrive, Rear 2 89478 FT RC8B Light Outdrive, Rear 2 89478 FT RC8B Light Outdrive, Rear 2 89478 FT RC8B Low B-Plate 1 89482 FT RC8B Low B-Plate Inserts 2 89485 FT RC8B Aluminum Steering Posts 2 89487 RC8.2 FT Rear Swaybar, 2.5 Green 1 89488 RC8.2 FT Rear Swaybar, 2.6 White 1 89489 RC8.2 FT Rear Swaybar, 2.7 Blue 1 89489 RC8.2 FT Rear Swaybar, 2.8 Yellow 1 89490 RC8.2 FT Rear Swaybar, 2.8 Yellow 1 89492 16mm Piston 5x1.1 + 5x1.2 4 89494 RC8B Light Diff Ring Gear, Includes Diff Gasket 1 89495 RC8.7 FT Motor Mount Set 1 89496 Diff Outdrive 2 89530 RC8.2 FT Front Swaybar, 2.2 Green 1 89531 RC8.2 FT Front Swaybar, 2.3 White 1 89533 RC8.2 FT Front Swaybar, 2.4 Blue 1 <	89460 89461 89462 89463 89464 89465 89466 89467 89468 89469	RC8 Aluminum B-Plate w/Pins, Set RC8 Aluminum C-Plate RC8 Aluminum D-Plate w/Pins, Set RC8B Aluminum Front Shock Tower RC8B Aluminum Rear Shock Tower RC8B Inner Hinge Pins, 4mm HMA, Set HD Shock Shaft, 4x29mm HD Shock Shaft, 4x38mm HD Shock Ends, Set	1 1 1 1 1 1 1 1 1 1 1 1
89477 FT RC8B Light Outdrive, Front 2 89478 FT RC8B Light Outdrive, Rear 2 89478 FT RC8B Light Outdrive, Rear 2 89481 FT RC8B Low B-Plate 1 89482 FT RC8B Low B-Plate Inserts 2 89485 FT RC8B Aluminum Steering Posts 2 89485 FT RC8B Aluminum Steering Posts 2 89487 RC8.2 FT Rear Swaybar, 2.5 Green 1 89488 RC8.2 FT Rear Swaybar, 2.6 White 1 89489 RC8.2 FT Rear Swaybar, 2.7 Blue 1 89490 RC8.2 FT Rear Swaybar, 2.8 Yellow 1 89492 16mm Piston 5x1.1 + 5x1.2 4 89494 RC8B Light Diff Ring Gear, Includes Diff Gasket 1 89495 RC8 FT Light Spur Gear, 44T 1 89496 Diff Outdrive 2 89529 RC8.2 FT Motor Mount Set 1 89530 RC8.2 FT Front Swaybar, 2.2 Green 1 89531 RC8.2 FT Front Swaybar, 2.3 White 1 89533 RC8.2 FT Front Swaybar, 2.4 Blue 1	89460 89461 89462 89463 89464 89465 89466 89467 89468 89469 89469 89470	RC8 Aluminum B-Plate w/Pins, Set RC8 Aluminum C-Plate RC8 Aluminum D-Plate w/Pins, Set RC8B Aluminum Front Shock Tower RC8B Aluminum Rear Shock Tower RC8B Inner Hinge Pins, 4mm HMA, Set HD Shock Shaft, 4x29mm HD Shock Shaft, 4x38mm HD Shock Ends, Set RC8B Shock Tower Hinge Pin Bushings, Set	1 1 1 1 1 1 1 1 1 1 1 1 1
89477 FT RC8B Light Outdrive, Front 2 89478 FT RC8B Light Outdrive, Rear 2 89478 FT RC8B Light Outdrive, Rear 2 89481 FT RC8B Low B-Plate 1 89482 FT RC8B Low B-Plate Inserts 2 89485 FT RC8B Aluminum Steering Posts 2 89485 FT RC8B Aluminum Steering Posts 2 89487 RC8.2 FT Rear Swaybar, 2.5 Green 1 89488 RC8.2 FT Rear Swaybar, 2.6 White 1 89489 RC8.2 FT Rear Swaybar, 2.7 Blue 1 89490 RC8.2 FT Rear Swaybar, 2.8 Yellow 1 89492 16mm Piston 5x1.1 + 5x1.2 4 89494 RC8B Light Diff Ring Gear, Includes Diff Gasket 1 89495 RC8 FT Light Spur Gear, 44T 1 89496 Diff Outdrive 2 89529 RC8.2 FT Motor Mount Set 1 89530 RC8.2 FT Front Swaybar, 2.2 Green 1 89531 RC8.2 FT Front Swaybar, 2.3 White 1 89533 RC8.2 FT Front Swaybar, 2.4 Blue 1	89460 89461 89462 89463 89464 89465 89466 89467 89468 89469 89469 89470	RC8 Aluminum B-Plate w/Pins, Set RC8 Aluminum C-Plate RC8 Aluminum D-Plate w/Pins, Set RC8B Aluminum Front Shock Tower RC8B Aluminum Rear Shock Tower RC8B Inner Hinge Pins, 4mm HMA, Set HD Shock Shaft, 4x29mm HD Shock Shaft, 4x38mm HD Shock Ends, Set RC8B Shock Tower Hinge Pin Bushings, Set Steel Shock Standoff	1 1 1 1 1 1 1 1 1 1 1 1 1
89478 FT RC8B Light Outdrive, Rear 2 89481 FT RC8B Low B-Plate 1 89482 FT RC8B Low B-Plate Inserts 2 89485 FT RC8B Low B-Plate Inserts 2 89485 FT RC8B Aluminum Steering Posts 2 89485 FT RC8B Aluminum Steering Posts 2 89487 RC8.2 FT Rear Swaybar, 2.5 Green 1 89488 RC8.2 FT Rear Swaybar, 2.6 White 1 89489 RC8.2 FT Rear Swaybar, 2.7 Blue 1 89490 RC8.2 FT Rear Swaybar, 2.8 Yellow 1 89492 16mm Piston 5x1.1 + 5x1.2 4 89494 RC8B Light Diff Ring Gear, Includes Diff Gasket 1 89495 RC8 FT Light Spur Gear, 44T 1 89496 Diff Outdrive 2 89529 RC8.2 FT Motor Mount Set 1 89530 RC8.2 FT Front Swaybar, 2.2 Green 1 89531 RC8.2 FT Front Swaybar, 2.3 White 1 89533 RC8.2 FT Front Swaybar, 2.4 Blue 1	89460 89461 89462 89463 89464 89465 89466 89467 89468 89469 89469 89470 89473	RC8 Aluminum B-Plate w/Pins, Set RC8 Aluminum C-Plate RC8 Aluminum D-Plate w/Pins, Set RC8B Aluminum Front Shock Tower RC8B Aluminum Rear Shock Tower RC8B Inner Hinge Pins, 4mm HMA, Set HD Shock Shaft, 4x29mm HD Shock Shaft, 4x38mm HD Shock Ends, Set RC8B Shock Tower Hinge Pin Bushings, Set Steel Shock Standoff	1 1 1 1 1 1 1 1 1 1 1 1 1 2
89481 FT RC8B Low B-Plate 1 89482 FT RC8B Low B-Plate Inserts 2 89485 FT RC8B Aluminum Steering Posts 2 89487 RC8.2 FT Rear Swaybar, 2.5 Green 1 89488 RC8.2 FT Rear Swaybar, 2.6 White 1 89489 RC8.2 FT Rear Swaybar, 2.7 Blue 1 89490 RC8.2 FT Rear Swaybar, 2.8 Yellow 1 89490 RC8.2 FT Rear Swaybar, 2.8 Yellow 1 89492 16mm Piston 5x1.1 + 5x1.2 4 89494 RC8B Light Diff Ring Gear, Includes Diff Gasket 1 89495 RC8 FT Light Spur Gear, 44T 1 89495 RC8.2 FT Motor Mount Set 1 89529 RC8.2 FT Motor Mount Set 1 89530 RC8.2 FT Front Swaybar, 2.2 Green 1 89531 RC8.2 FT Front Swaybar, 2.3 White 1 89533 RC8.2 FT Front Swaybar, 2.4 Blue 1	89460 89461 89462 89463 89464 89465 89466 89467 89468 89469 89470 89473 89476	RC8 Aluminum B-Plate w/Pins, Set RC8 Aluminum C-Plate RC8 Aluminum D-Plate w/Pins, Set RC8B Aluminum Front Shock Tower RC8B Aluminum Rear Shock Tower RC8B Inner Hinge Pins, 4mm HMA, Set HD Shock Shaft, 4x29mm HD Shock Shaft, 4x38mm HD Shock Ends, Set RC8B Shock Tower Hinge Pin Bushings, Set Steel Shock Standoff FT RC8B +3mm Chassis	1 1 1 1 1 1 1 1 1 1 1 1 2 1
89482 FT RC8B Low B-Plate Inserts 2 89485 FT RC8B Aluminum Steering Posts 2 89485 FT RC8B Aluminum Steering Posts 2 89487 RC8.2 FT Rear Swaybar, 2.5 Green 1 89488 RC8.2 FT Rear Swaybar, 2.6 White 1 89489 RC8.2 FT Rear Swaybar, 2.7 Blue 1 89490 RC8.2 FT Rear Swaybar, 2.8 Yellow 1 89490 RC8.2 FT Rear Swaybar, 2.8 Yellow 1 89492 16mm Piston 5x1.1 + 5x1.2 4 89494 RC8B Light Diff Ring Gear, Includes Diff Gasket 1 89495 RC8 FT Light Spur Gear, 44T 1 89496 Diff Outdrive 2 89529 RC8.2 FT Motor Mount Set 1 89530 RC8.2 FT Front Swaybar, 2.2 Green 1 89531 RC8.2 FT Front Swaybar, 2.3 White 1 89533 RC8.2 FT Front Swaybar, 2.4 Blue 1	89460 89461 89462 89463 89464 89465 89466 89467 89468 89469 89470 89473 89476 89477	RC8 Aluminum B-Plate w/Pins, Set RC8 Aluminum C-Plate RC8 Aluminum D-Plate w/Pins, Set RC8B Aluminum Front Shock Tower RC8B Aluminum Rear Shock Tower RC8B Inner Hinge Pins, 4mm HMA, Set HD Shock Shaft, 4x29mm HD Shock Shaft, 4x38mm HD Shock Ends, Set RC8B Shock Tower Hinge Pin Bushings, Set Steel Shock Standoff FT RC8B + 3mm Chassis FT RC8B Light Outdrive, Front	1 1 1 1 1 1 1 1 1 1 1 2 1 2
89485 FT RC8B Aluminum Steering Posts 2 89487 RC8.2 FT Rear Swaybar, 2.5 Green 1 89487 RC8.2 FT Rear Swaybar, 2.6 White 1 89488 RC8.2 FT Rear Swaybar, 2.6 White 1 89489 RC8.2 FT Rear Swaybar, 2.7 Blue 1 89490 RC8.2 FT Rear Swaybar, 2.7 Blue 1 89490 RC8.2 FT Rear Swaybar, 2.8 Yellow 1 89492 16mm Piston 5x1.1 + 5x1.2 4 89492 RC8B Light Diff Ring Gear, Includes Diff Gasket 1 89495 RC8 FT Light Spur Gear, 44T 1 89496 Diff Outdrive 2 89529 RC8.2 FT Motor Mount Set 1 89530 RC8.2 FT Front Swaybar, 2.2 Green 1 89531 RC8.2 FT Front Swaybar, 2.3 White 1 89533 RC8.2 FT Front Swaybar, 2.4 Blue 1	89460 89461 89462 89463 89464 89465 89466 89467 89468 89469 89470 89473 89476 89477 89478	RC8 Aluminum B-Plate w/Pins, Set RC8 Aluminum C-Plate RC8 Aluminum D-Plate w/Pins, Set RC8B Aluminum Front Shock Tower RC8B Aluminum Rear Shock Tower RC8B Inner Hinge Pins, 4mm HMA, Set HD Shock Shaft, 4x29mm HD Shock Shaft, 4x38mm HD Shock Ends, Set RC8B Shock Tower Hinge Pin Bushings, Set Steel Shock Standoff FT RC8B + 3mm Chassis FT RC8B Light Outdrive, Front FT RC8B Light Outdrive, Rear	1 1 1 1 1 1 1 1 1 1 2 1 2 2
89487 RC8.2 FT Rear Swaybar, 2.5 Green 1 89488 RC8.2 FT Rear Swaybar, 2.6 White 1 89489 RC8.2 FT Rear Swaybar, 2.7 Blue 1 89490 RC8.2 FT Rear Swaybar, 2.8 Yellow 1 89492 16mm Piston 5x1.1 + 5x1.2 4 89494 RC8B Light Diff Ring Gear, Includes Diff Gasket 1 89495 RC8 FT Light Spur Gear, 44T 1 89496 Diff Outdrive 2 89529 RC8.2 FT Motor Mount Set 1 89530 RC8.2 FT Front Swaybar Kit 1 89531 RC8.2 FT Rear Swaybar, 2.2 Green 1 89533 RC8.2 FT Front Swaybar, 2.3 White 1 89534 RC8.2 FT Front Swaybar, 2.4 Blue 1	89460 89461 89462 89463 89464 89465 89466 89467 89468 89469 89470 89470 89473 89476 89477 89478 89481	RC8 Aluminum B-Plate w/Pins, Set RC8 Aluminum C-Plate RC8 Aluminum D-Plate w/Pins, Set RC8B Aluminum Front Shock Tower RC8B Aluminum Rear Shock Tower RC8B Inner Hinge Pins, 4mm HMA, Set HD Shock Shaft, 4x29mm HD Shock Shaft, 4x38mm HD Shock Ends, Set RC8B Shock Tower Hinge Pin Bushings, Set Steel Shock Standoff FT RC8B + 3mm Chassis FT RC8B Light Outdrive, Front FT RC8B Light Outdrive, Rear FT RC8B Low B-Plate	1 1 1 1 1 1 1 1 1 2 1 2 2 1
89488 RC8.2 FT Rear Swaybar, 2.6 White 1 89489 RC8.2 FT Rear Swaybar, 2.7 Blue 1 89490 RC8.2 FT Rear Swaybar, 2.8 Yellow 1 89490 RC8.2 FT Rear Swaybar, 2.8 Yellow 1 89492 16mm Piston 5x1.1 + 5x1.2 4 89494 RC8B Light Diff Ring Gear, Includes Diff Gasket 1 89495 RC8 FT Light Spur Gear, 44T 1 89496 Diff Outdrive 2 89529 RC8.2 FT Motor Mount Set 1 89530 RC8.2 FT Front Swaybar Kit 1 89531 RC8.2 FT Rear Swaybar, 2.2 Green 1 89533 RC8.2 FT Front Swaybar, 2.3 White 1 89534 RC8.2 FT Front Swaybar, 2.4 Blue 1	89460 89461 89462 89463 89464 89465 89466 89467 89468 89469 89470 89470 89473 89476 89477 89478 89481	RC8 Aluminum B-Plate w/Pins, Set RC8 Aluminum C-Plate RC8 Aluminum D-Plate w/Pins, Set RC8B Aluminum Front Shock Tower RC8B Aluminum Rear Shock Tower RC8B Inner Hinge Pins, 4mm HMA, Set HD Shock Shaft, 4x29mm HD Shock Shaft, 4x38mm HD Shock Ends, Set RC8B Shock Tower Hinge Pin Bushings, Set Steel Shock Standoff FT RC8B +3mm Chassis FT RC8B Light Outdrive, Front FT RC8B Light Outdrive, Rear FT RC8B Light Outdrive, Rear FT RC8B Low B-Plate FT RC8B Low B-Plate Inserts	1 1 1 1 1 1 1 1 1 2 1 2 2 1
89488 RC8.2 FT Rear Swaybar, 2.6 White 1 89489 RC8.2 FT Rear Swaybar, 2.7 Blue 1 89490 RC8.2 FT Rear Swaybar, 2.8 Yellow 1 89490 RC8.2 FT Rear Swaybar, 2.8 Yellow 1 89492 16mm Piston 5x1.1 + 5x1.2 4 89494 RC8B Light Diff Ring Gear, Includes Diff Gasket 1 89495 RC8 FT Light Spur Gear, 44T 1 89496 Diff Outdrive 2 89529 RC8.2 FT Motor Mount Set 1 89530 RC8.2 FT Front Swaybar Kit 1 89531 RC8.2 FT Rear Swaybar, 2.2 Green 1 89533 RC8.2 FT Front Swaybar, 2.3 White 1 89534 RC8.2 FT Front Swaybar, 2.4 Blue 1	89460 89461 89462 89463 89464 89465 89466 89467 89468 89469 89470 89473 89473 89475 89477 89478 89481 89482	RC8 Aluminum B-Plate w/Pins, Set RC8 Aluminum C-Plate RC8 Aluminum D-Plate w/Pins, Set RC8B Aluminum Front Shock Tower RC8B Aluminum Rear Shock Tower RC8B Inner Hinge Pins, 4mm HMA, Set HD Shock Shaft, 4x29mm HD Shock Shaft, 4x38mm HD Shock Ends, Set RC8B Shock Tower Hinge Pin Bushings, Set Steel Shock Standoff FT RC8B +3mm Chassis FT RC8B Light Outdrive, Front FT RC8B Light Outdrive, Rear FT RC8B Light Outdrive, Rear FT RC8B Low B-Plate FT RC8B Low B-Plate Inserts	1 1 1 1 1 1 1 1 1 2 2 1 2 1 2
89489 RC8.2 FT Rear Swaybar, 2.7 Blue 1 89490 RC8.2 FT Rear Swaybar, 2.8 Yellow 1 89490 RC8.2 FT Rear Swaybar, 2.8 Yellow 1 89492 16mm Piston 5x1.1 + 5x1.2 4 89494 RC8B Light Diff Ring Gear, Includes Diff Gasket 1 89495 RC8 FT Light Spur Gear, 44T 1 89496 Diff Outdrive 2 89529 RC8.2 FT Motor Mount Set 1 89530 RC8.2 FT Front Swaybar Kit 1 89531 RC8.2 FT Rear Swaybar Kit 1 89532 RC8.2 FT Front Swaybar, 2.2 Green 1 89533 RC8.2 FT Front Swaybar, 2.3 White 1 89534 RC8.2 FT Front Swaybar, 2.4 Blue 1	89460 89461 89462 89463 89464 89465 89466 89467 89468 89469 89470 89473 89476 89477 89478 89478 89481 89482 89485	RC8 Aluminum B-Plate w/Pins, Set RC8 Aluminum C-Plate RC8 Aluminum D-Plate w/Pins, Set RC8B Aluminum Front Shock Tower RC8B Aluminum Rear Shock Tower RC8B Inner Hinge Pins, 4mm HMA, Set HD Shock Shaft, 4x29mm HD Shock Shaft, 4x29mm HD Shock Ends, Set RC8B Shock Tower Hinge Pin Bushings, Set Steel Shock Standoff FT RC8B Shock Tower Hinge Pin Bushings, Set Steel Shock Standoff FT RC8B Light Outdrive, Front FT RC8B Light Outdrive, Rear FT RC8B Light Outdrive, Rear FT RC8B Low B-Plate FT RC8B Low B-Plate Inserts FT RC8B Aluminum Steering Posts	1 1 1 1 1 1 1 1 1 2 2 1 2 2 1 2 2
89490 RC8.2 FT Rear Swaybar, 2.8 Yellow 1 89492 16mm Piston 5x1.1 + 5x1.2 4 89494 RC8B Light Diff Ring Gear, Includes Diff Gasket 1 89495 RC8 FT Light Spur Gear, 44T 1 89496 Diff Outdrive 2 89529 RC8.2e FT Motor Mount Set 1 89530 RC8.2 FT Front Swaybar Kit 1 89531 RC8.2 FT Rear Swaybar Kit 1 89532 RC8.2 FT Front Swaybar, 2.2 Green 1 89533 RC8.2 FT Front Swaybar, 2.3 White 1 89534 RC8.2 FT Front Swaybar, 2.4 Blue 1	89460 89461 89462 89463 89464 89465 89466 89467 89468 89469 89470 89473 89476 89477 89478 89478 89481 89482 89485 89487	RC8 Aluminum B-Plate w/Pins, Set RC8 Aluminum C-Plate RC8 Aluminum D-Plate w/Pins, Set RC8B Aluminum Front Shock Tower RC8B Aluminum Rear Shock Tower RC8B Inner Hinge Pins, 4mm HMA, Set HD Shock Shaft, 4x29mm HD Shock Shaft, 4x38mm HD Shock Ends, Set RC8B Shock Tower Hinge Pin Bushings, Set Steel Shock Standoff FT RC8B Shock Tower Hinge Pin Bushings, Set Steel Shock Standoff FT RC8B +3mm Chassis FT RC8B Light Outdrive, Front FT RC8B Light Outdrive, Rear FT RC8B Light Outdrive, Rear FT RC8B Low B-Plate FT RC8B Low B-Plate Inserts FT RC8B Aluminum Steering Posts RC8.2 FT Rear Swaybar, 2.5 Green	1 1 1 1 1 1 1 1 1 2 2 1 2 2 1 2 2 1
89492 16mm Piston 5x1.1 + 5x1.2 4 89494 RC8B Light Diff Ring Gear, Includes Diff Gasket 1 89495 RC8 FT Light Spur Gear, 44T 1 89496 Diff Outdrive 2 89529 RC8.2e FT Motor Mount Set 1 89530 RC8.2 FT Front Swaybar Kit 1 89531 RC8.2 FT Rear Swaybar Kit 1 89532 RC8.2 FT Front Swaybar, 2.2 Green 1 89533 RC8.2 FT Front Swaybar, 2.3 White 1 89534 RC8.2 FT Front Swaybar, 2.4 Blue 1	89460 89461 89462 89463 89464 89465 89466 89467 89468 89469 89470 89470 89473 89476 89477 89478 89481 89482 89485 89487	RC8 Aluminum B-Plate w/Pins, Set RC8 Aluminum C-Plate RC8 Aluminum D-Plate w/Pins, Set RC8B Aluminum Front Shock Tower RC8B Aluminum Rear Shock Tower RC8B Inner Hinge Pins, 4mm HMA, Set HD Shock Shaft, 4x29mm HD Shock Shaft, 4x38mm HD Shock Ends, Set RC8B Shock Tower Hinge Pin Bushings, Set Steel Shock Standoff FT RC8B Shock Tower Hinge Pin Bushings, Set Steel Shock Standoff FT RC8B +3mm Chassis FT RC8B Light Outdrive, Front FT RC8B Light Outdrive, Rear FT RC8B Light Outdrive, Rear FT RC8B Low B-Plate FT RC8B Low B-Plate Inserts FT RC8B Aluminum Steering Posts RC8.2 FT Rear Swaybar, 2.5 Green RC8.2 FT Rear Swaybar, 2.6 White	1 1 1 1 1 1 1 1 1 2 2 1 2 1 2 1 2 1 1 2 2 1 1
89494RC8B Light Diff Ring Gear, Includes Diff Gasket189495RC8 FT Light Spur Gear, 44T189496Diff Outdrive289529RC8.2e FT Motor Mount Set189530RC8.2 FT Front Swaybar Kit189531RC8.2 FT Rear Swaybar Kit189532RC8.2 FT Front Swaybar, 2.2 Green189533RC8.2 FT Front Swaybar, 2.3 White189534RC8.2 FT Front Swaybar, 2.4 Blue1	89460 89461 89462 89463 89464 89465 89466 89467 89468 89470 89473 89473 89473 89473 89478 89481 89482 89485 89485 89485	RC8 Aluminum B-Plate w/Pins, Set RC8 Aluminum C-Plate RC8 Aluminum D-Plate w/Pins, Set RC8B Aluminum Front Shock Tower RC8B Aluminum Rear Shock Tower RC8B Inner Hinge Pins, 4mm HMA, Set HD Shock Shaft, 4x29mm HD Shock Shaft, 4x38mm HD Shock Ends, Set RC8B Shock Tower Hinge Pin Bushings, Set Steel Shock Standoff FT RC8B Shock Tower Hinge Pin Bushings, Set Steel Shock Standoff FT RC8B +3mm Chassis FT RC8B Light Outdrive, Front FT RC8B Light Outdrive, Rear FT RC8B Light Outdrive, Rear FT RC8B Low B-Plate FT RC8B Low B-Plate Inserts FT RC8B Aluminum Steering Posts RC8.2 FT Rear Swaybar, 2.5 Green RC8.2 FT Rear Swaybar, 2.7 Blue	1 1 1 1 1 1 1 1 1 1 2 2 1 2 1 2 1 2 1 1 2 1 1 1 1
89495 RC8 FT Light Spur Gear, 44T 1 89496 Diff Outdrive 2 89529 RC8.2e FT Motor Mount Set 1 89530 RC8.2 FT Front Swaybar Kit 1 89531 RC8.2 FT Rear Swaybar Kit 1 89532 RC8.2 FT Front Swaybar, 2.2 Green 1 89533 RC8.2 FT Front Swaybar, 2.3 White 1 89533 RC8.2 FT Front Swaybar, 2.4 Blue 1	89460 89461 89462 89463 89464 89465 89466 89467 89468 89469 89470 89473 89473 89473 89478 89481 89481 89481 89482 89485 89485 89485 89485	RC8 Aluminum B-Plate w/Pins, Set RC8 Aluminum C-Plate RC8 Aluminum D-Plate w/Pins, Set RC88 Aluminum Front Shock Tower RC8B Aluminum Rear Shock Tower RC8B Inner Hinge Pins, 4mm HMA, Set HD Shock Shaft, 4x29mm HD Shock Shaft, 4x38mm HD Shock Ends, Set RC8B Shock Tower Hinge Pin Bushings, Set Steel Shock Standoff FT RC8B Shock Tower Hinge Pin Bushings, Set Steel Shock Standoff FT RC8B + 3mm Chassis FT RC8B Light Outdrive, Front FT RC8B Light Outdrive, Rear FT RC8B Light Outdrive, Rear FT RC8B Light Outdrive, Rear FT RC8B Low B-Plate Inserts FT RC8B Aluminum Steering Posts RC8.2 FT Rear Swaybar, 2.5 Green RC8.2 FT Rear Swaybar, 2.7 Blue RC8.2 FT Rear Swaybar, 2.7 Blue	1 1 1 1 1 1 1 1 1 1 2 2 1 2 2 1 2 2 1 1 2 2 1
89495 RC8 FT Light Spur Gear, 44T 1 89496 Diff Outdrive 2 89529 RC8.2e FT Motor Mount Set 1 89530 RC8.2 FT Front Swaybar Kit 1 89531 RC8.2 FT Rear Swaybar Kit 1 89532 RC8.2 FT Front Swaybar, 2.2 Green 1 89533 RC8.2 FT Front Swaybar, 2.3 White 1 89533 RC8.2 FT Front Swaybar, 2.4 Blue 1	89460 89461 89462 89463 89464 89465 89466 89467 89468 89469 89470 89473 89473 89473 89478 89481 89481 89481 89482 89485 89485 89485 89485	RC8 Aluminum B-Plate w/Pins, Set RC8 Aluminum C-Plate RC8 Aluminum D-Plate w/Pins, Set RC8B Aluminum Front Shock Tower RC8B Aluminum Rear Shock Tower RC8B Inner Hinge Pins, 4mm HMA, Set HD Shock Shaft, 4x29mm HD Shock Shaft, 4x38mm HD Shock Ends, Set RC8B Shock Tower Hinge Pin Bushings, Set Steel Shock Standoff FT RC8B Shock Tower Hinge Pin Bushings, Set Steel Shock Standoff FT RC8B + 3mm Chassis FT RC8B + 3mm Chassis FT RC8B Light Outdrive, Front FT RC8B Light Outdrive, Rear FT RC8B Light Outdrive, Rear FT RC8B Light Outdrive, Rear FT RC8B Low B-Plate FT RC8B Low B-Plate Inserts FT RC8B Aluminum Steering Posts RC8.2 FT Rear Swaybar, 2.5 Green RC8.2 FT Rear Swaybar, 2.7 Blue RC8.2 FT Rear Swaybar, 2.7 Blue RC8.2 FT Rear Swaybar, 2.8 Yellow 16mm Piston 5x1.1 + 5x1.2	1 1 1 1 1 1 1 1 1 1 2 2 1 2 2 1 2 2 1 1 2 2 1
89496 Diff Outdrive 2 89529 RC8.2e FT Motor Mount Set 1 89530 RC8.2 FT Front Swaybar Kit 1 89531 RC8.2 FT Rear Swaybar Kit 1 89532 RC8.2 FT Front Swaybar, 2.2 Green 1 89533 RC8.2 FT Front Swaybar, 2.3 White 1 89534 RC8.2 FT Front Swaybar, 2.4 Blue 1	89460 89461 89462 89463 89464 89465 89466 89467 89468 89469 89470 89473 89476 89477 89478 89477 89478 89481 89482 89485 89485 89487 89488 89489 89489 89490 89492	RC8 Aluminum B-Plate w/Pins, Set RC8 Aluminum C-Plate RC8 Aluminum D-Plate w/Pins, Set RC8B Aluminum Front Shock Tower RC8B Aluminum Rear Shock Tower RC8B Inner Hinge Pins, 4mm HMA, Set HD Shock Shaft, 4x29mm HD Shock Shaft, 4x38mm HD Shock Ends, Set RC8B Shock Tower Hinge Pin Bushings, Set Steel Shock Standoff FT RC8B Shock Tower Hinge Pin Bushings, Set Steel Shock Standoff FT RC8B + 3mm Chassis FT RC8B + 3mm Chassis FT RC8B Light Outdrive, Front FT RC8B Light Outdrive, Rear FT RC8B Light Outdrive, Rear FT RC8B Light Outdrive, Rear FT RC8B Low B-Plate FT RC8B Low B-Plate Inserts FT RC8B Aluminum Steering Posts RC8.2 FT Rear Swaybar, 2.5 Green RC8.2 FT Rear Swaybar, 2.7 Blue RC8.2 FT Rear Swaybar, 2.7 Blue RC8.2 FT Rear Swaybar, 2.8 Yellow 16mm Piston 5x1.1 + 5x1.2	1 1 1 1 1 1 1 1 1 1 2 2 1 2 2 1 2 2 1 1 2 2 1
89529 RC8.2e FT Motor Mount Set 1 89530 RC8.2 FT Front Swaybar Kit 1 89531 RC8.2 FT Rear Swaybar Kit 1 89532 RC8.2 FT Front Swaybar, 2.2 Green 1 89533 RC8.2 FT Front Swaybar, 2.3 White 1 89534 RC8.2 FT Front Swaybar, 2.4 Blue 1	89460 89461 89462 89463 89464 89465 89466 89467 89468 89469 89470 89473 89476 89477 89478 89477 89478 89481 89481 89482 89485 89487 89483 89489 89489 89490 89492 89494	RC8 Aluminum B-Plate w/Pins, Set RC8 Aluminum C-Plate RC8 Aluminum D-Plate w/Pins, Set RC8B Aluminum Front Shock Tower RC8B Aluminum Rear Shock Tower RC8B Inner Hinge Pins, 4mm HMA, Set HD Shock Shaft, 4x29mm HD Shock Shaft, 4x38mm HD Shock Ends, Set RC8B Shock Tower Hinge Pin Bushings, Set Steel Shock Standoff FT RC8B Shock Tower Hinge Pin Bushings, Set Steel Shock Standoff FT RC8B Light Outdrive, Front FT RC8B Light Outdrive, Front FT RC8B Light Outdrive, Rear FT RC8B Light Outdrive, Rear FT RC8B Luminum Steering Posts RC8.2 FT Rear Swaybar, 2.5 Green RC8.2 FT Rear Swaybar, 2.7 Blue RC8.2 FT Rear Swaybar, 2.7 Blue RC8.2 FT Rear Swaybar, 2.8 Yellow 16mm Piston 5x1.1 + 5x1.2 RC8B Light Diff Ring Gear, Includes Diff Gasket	1 1 1 1 1 1 1 1 1 1 2 2 1 1 2 2 1 1 2 2 1
89530 RC8.2 FT Front Swaybar Kit 1 89531 RC8.2 FT Rear Swaybar Kit 1 89532 RC8.2 FT Front Swaybar, 2.2 Green 1 89533 RC8.2 FT Front Swaybar, 2.3 White 1 89534 RC8.2 FT Front Swaybar, 2.4 Blue 1	89460 89461 89462 89463 89464 89465 89466 89467 89468 89469 89470 89473 89476 89473 89476 89477 89478 89477 89481 89481 89482 89485 89487 89485 89487 89489 89490 89492 89494	RC8 Aluminum B-Plate w/Pins, Set RC8 Aluminum C-Plate RC8 Aluminum D-Plate w/Pins, Set RC8B Aluminum Front Shock Tower RC8B Aluminum Rear Shock Tower RC8B Aluminum Rear Shock Tower RC8B Inner Hinge Pins, 4mm HMA, Set HD Shock Shaft, 4x29mm HD Shock Shaft, 4x29mm HD Shock Shaft, 4x38mm HD Shock Ends, Set RC8B Shock Tower Hinge Pin Bushings, Set Steel Shock Standoff FT RC8B + 3mm Chassis FT RC8B + 3mm Chassis FT RC8B Light Outdrive, Front FT RC8B Light Outdrive, Rear FT RC8B Low B-Plate FT RC8B Low B-Plate Inserts FT RC8B Aluminum Steering Posts RC8.2 FT Rear Swaybar, 2.5 Green RC8.2 FT Rear Swaybar, 2.6 White RC8.2 FT Rear Swaybar, 2.7 Blue RC8.2 FT Rear Swaybar, 2.8 Yellow 16mm Piston 5x1.1 + 5x1.2 RC8B Light Diff Ring Gear, Includes Diff Gasket RC8 FT Light Spur Gear, 44T	1 1 1 1 1 1 1 1 1 1 2 2 1 1 2 2 1 1 2 2 1
89531 RC8.2 FT Rear Swaybar Kit 1 89532 RC8.2 FT Front Swaybar, 2.2 Green 1 89533 RC8.2 FT Front Swaybar, 2.3 White 1 89534 RC8.2 FT Front Swaybar, 2.4 Blue 1	89460 89461 89462 89463 89464 89465 89466 89467 89467 89468 89470 89473 89476 89477 89478 89478 89478 89482 89485 89485 89485 89487 89488 89489 89489 89490 89492 89494 89495 89496	RC8 Aluminum B-Plate w/Pins, Set RC8 Aluminum C-Plate RC8 Aluminum D-Plate w/Pins, Set RC8B Aluminum Front Shock Tower RC8B Aluminum Rear Shock Tower RC8B Aluminum Rear Shock Tower RC8B Inner Hinge Pins, 4mm HMA, Set HD Shock Shaft, 4x29mm HD Shock Shaft, 4x29mm HD Shock Shaft, 4x38mm HD Shock Ends, Set RC8B Shock Tower Hinge Pin Bushings, Set Steel Shock Standoff FT RC8B + 3mm Chassis FT RC8B + 3mm Chassis FT RC8B Light Outdrive, Front FT RC8B Light Outdrive, Rear FT RC8B Light Outdrive, Rear FT RC8B Light Outdrive, Rear FT RC8B Low B-Plate FT RC8B Low B-Plate Inserts FT RC8B Low B-Plate Inserts FT RC8B Aluminum Steering Posts RC8.2 FT Rear Swaybar, 2.5 Green RC8.2 FT Rear Swaybar, 2.6 White RC8.2 FT Rear Swaybar, 2.8 Yellow 16mm Piston 5x1.1 + 5x1.2 RC8B Light Diff Ring Gear, Includes Diff Gasket RC8 FT Light Spur Gear, 44T Diff Outdrive	1 1 1 1 1 1 1 1 1 1 1 2 2 1 1 2 2 1 1 1 1 1 2 2 1 1 1 1 2 2 1 1 1 2 2 1 1 1 1 1 1 1 1 1 1 1 1 1
89532 RC8.2 FT Front Swaybar, 2.2 Green 1 89533 RC8.2 FT Front Swaybar, 2.3 White 1 89534 RC8.2 FT Front Swaybar, 2.4 Blue 1	89460 89461 89462 89463 89464 89465 89466 89467 89468 89469 89470 89473 89476 89477 89478 89478 89478 89482 89485 89485 89485 89485 89485 89487 89488 89489 89490 89492 89494 89495 89496 89529	RC8 Aluminum B-Plate w/Pins, Set RC8 Aluminum C-Plate RC8 Aluminum D-Plate w/Pins, Set RC8B Aluminum Front Shock Tower RC8B Aluminum Rear Shock Tower RC8B Aluminum Rear Shock Tower RC8B Inner Hinge Pins, 4mm HMA, Set HD Shock Shaft, 4x29mm HD Shock Shaft, 4x38mm HD Shock Shaft, 4x38mm HD Shock Ends, Set RC8B Shock Tower Hinge Pin Bushings, Set Steel Shock Standoff FT RC8B + 3mm Chassis FT RC8B Light Outdrive, Front FT RC8B Light Outdrive, Rear FT RC8B Light Outdrive, Rear FT RC8B Light Outdrive, Rear FT RC8B Light Outdrive, Rear FT RC8B Low B-Plate FT RC8B Low B-Plate Inserts FT RC8B Low B-Plate Inserts FT RC8B Aluminum Steering Posts RC8.2 FT Rear Swaybar, 2.5 Green RC8.2 FT Rear Swaybar, 2.6 White RC8.2 FT Rear Swaybar, 2.7 Blue RC8.2 FT Rear Swaybar, 2.7 Blue RC8.2 FT Rear Swaybar, 2.8 Yellow 16mm Piston 5x1.1 + 5x1.2 RC8B Light Diff Ring Gear, Includes Diff Gasket RC8 FT Light Spur Gear, 44T Diff Outdrive RC8.2 FT Motor Mount Set	1 1 1 1 1 1 1 1 1 1 1 2 2 1 1 2 2 1 1 1 1 1 2 2 1 1 1 1 2 2 1 1 1 2 2 1 1 1 1 1 1 1 1 1 1 1 1 1
89532 RC8.2 FT Front Swaybar, 2.2 Green 1 89533 RC8.2 FT Front Swaybar, 2.3 White 1 89534 RC8.2 FT Front Swaybar, 2.4 Blue 1	89460 89461 89462 89463 89464 89465 89466 89467 89468 89469 89470 89473 89476 89477 89478 89478 89478 89482 89485 89485 89485 89485 89485 89487 89488 89489 89490 89492 89494 89495 89496 89529	RC8 Aluminum B-Plate w/Pins, Set RC8 Aluminum C-Plate RC8 Aluminum D-Plate w/Pins, Set RC88 Aluminum Front Shock Tower RC8B Aluminum Rear Shock Tower RC8B Aluminum Rear Shock Tower RC8B Aluminum Rear Shock Tower RC8B Aluminum Rear Shock Tower RC8B Inner Hinge Pins, 4mm HMA, Set HD Shock Shaft, 4x29mm HD Shock Shaft, 4x38mm HD Shock Ends, Set RC8B Shock Tower Hinge Pin Bushings, Set Steel Shock Standoff FT RC8B +3mm Chassis FT RC8B Light Outdrive, Front FT RC8B Light Outdrive, Rear FT RC8B Light Outdrive, Rear FT RC8B Low B-Plate FT RC8B Low B-Plate Inserts FT RC8B Aluminum Steering Posts RC8.2 FT Rear Swaybar, 2.5 Green RC8.2 FT Rear Swaybar, 2.6 White RC8.2 FT Rear Swaybar, 2.7 Blue RC8.2 FT Rear Swaybar, 2.8 Yellow 16mm Piston 5x1.1 + 5x1.2 RC8B Light Diff Ring Gear, Includes Diff Gasket RC8 FT Light Spur Gear, 44T Diff Outdrive RC8.2 FT Motor Mount Set RC8.2 FT Front Swaybar Kit	1 1 1 1 1 1 1 1 1 1 1 2 2 1 1 2 2 1 1 1 1 1 2 2 1 1 1 1 2 2 1 1 1 2 2 1 1 1 1 1 1 1 1 1 1 1 1 1
89533 RC8.2 FT Front Swaybar, 2.3 White 1 89534 RC8.2 FT Front Swaybar, 2.4 Blue 1	89460 89461 89462 89463 89464 89465 89466 89467 89468 89469 89470 89473 89476 89473 89476 89473 89476 89477 89478 89481 89482 89485 89489 89490 89492 89494 89495 89496 89530	RC8 Aluminum B-Plate w/Pins, Set RC8 Aluminum C-Plate RC8 Aluminum D-Plate w/Pins, Set RC88 Aluminum Front Shock Tower RC8B Aluminum Rear Shock Tower RC8B Aluminum Rear Shock Tower RC8B Aluminum Rear Shock Tower RC8B Aluminum Rear Shock Tower RC8B Inner Hinge Pins, 4mm HMA, Set HD Shock Shaft, 4x29mm HD Shock Shaft, 4x38mm HD Shock Ends, Set RC8B Shock Tower Hinge Pin Bushings, Set Steel Shock Standoff FT RC8B +3mm Chassis FT RC8B Light Outdrive, Front FT RC8B Light Outdrive, Rear FT RC8B Light Outdrive, Rear FT RC8B Low B-Plate FT RC8B Low B-Plate Inserts FT RC8B Aluminum Steering Posts RC8.2 FT Rear Swaybar, 2.5 Green RC8.2 FT Rear Swaybar, 2.6 White RC8.2 FT Rear Swaybar, 2.7 Blue RC8.2 FT Rear Swaybar, 2.8 Yellow 16mm Piston 5x1.1 + 5x1.2 RC8B Light Diff Ring Gear, Includes Diff Gasket RC8 FT Light Spur Gear, 44T Diff Outdrive RC8.2 FT Motor Mount Set RC8.2 FT Front Swaybar Kit	1 1 1 1 1 1 1 1 1 2 2 1 1 2 2 1 1 1 1 1 1 1 1 1 1 1 1 1
89534 RC8.2 FT Front Swaybar, 2.4 Blue 1	89460 89461 89462 89463 89464 89465 89466 89467 89468 89469 89470 89470 89473 89476 89473 89476 89477 89478 89481 89482 89485 89485 89489 89490 89492 89494 89495 89496 89530 89531	RC8 Aluminum B-Plate w/Pins, Set RC8 Aluminum C-Plate RC8 Aluminum D-Plate w/Pins, Set RC8B Aluminum Front Shock Tower RC8B Aluminum Rear Shock Tower RC8B Aluminum Rear Shock Tower RC8B Aluminum Rear Shock Tower RC8B Aluminum Rear Shock Tower RC8B Inner Hinge Pins, 4mm HMA, Set HD Shock Shaft, 4x29mm HD Shock Shaft, 4x38mm HD Shock Ends, Set RC8B Shock Tower Hinge Pin Bushings, Set Steel Shock Standoff FT RC8B Ham Chassis FT RC8B Light Outdrive, Front FT RC8B Light Outdrive, Front FT RC8B Light Outdrive, Rear FT RC8B Light Outdrive, Rear FT RC8B Light Outdrive, Rear FT RC8B Low B-Plate FT RC8B Low B-Plate FT RC8B Low B-Plate Inserts FT RC8B Aluminum Steering Posts RC8.2 FT Rear Swaybar, 2.5 Green RC8.2 FT Rear Swaybar, 2.6 White RC8.2 FT Rear Swaybar, 2.8 Yellow 16mm Piston 5x1.1 + 5x1.2 RC8B Light Diff Ring Gear, Includes Diff Gasket RC8 FT Light Spur Gear, 44T Diff Outdrive RC8.2 FT Motor Mount Set RC8.2 FT Front Swaybar Kit RC8.2 FT Rear Swaybar Kit	1 1 1 1 1 1 1 1 1 1 2 2 1 1 2 2 1 1 1 1 1 1 1 1 1 1 1 1 1
	89460 89461 89462 89463 89464 89465 89466 89467 89468 89469 89470 89473 89473 89476 89473 89476 89477 89478 89481 89482 89485 89485 89489 89490 89492 89494 89495 89496 89530 89531 89532	RC8 Aluminum B-Plate w/Pins, Set RC8 Aluminum C-Plate RC8 Aluminum D-Plate w/Pins, Set RC8B Aluminum Front Shock Tower RC8B Aluminum Rear Shock Tower RC8B Aluminum Rear Shock Tower RC8B Inner Hinge Pins, 4mm HMA, Set HD Shock Shaft, 4x29mm HD Shock Shaft, 4x29mm HD Shock Ends, Set RC8B Shock Tower Hinge Pin Bushings, Set Steel Shock Standoff FT RC8B +3mm Chassis FT RC8B Light Outdrive, Front FT RC8B Light Outdrive, Front FT RC8B Light Outdrive, Rear FT RC8B Light Outdrive, Rear FT RC8B Light Outdrive, Rear FT RC8B Low B-Plate FT RC8B Low B-Plate FT RC8B Low B-Plate Inserts FT RC8B Aluminum Steering Posts RC8.2 FT Rear Swaybar, 2.5 Green RC8.2 FT Rear Swaybar, 2.5 Green RC8.2 FT Rear Swaybar, 2.7 Blue RC8.2 FT Rear Swaybar, 2.8 Yellow 16mm Piston 5x1.1 + 5x1.2 RC8B Light Diff Ring Gear, Includes Diff Gasket RC8 FT Light Spur Gear, 44T Diff Outdrive RC8.2 FT Rear Swaybar Kit RC8.2 FT Rear Swaybar Kit RC8.2 FT Rear Swaybar Kit RC8.2 FT Rear Swaybar Kit RC8.2 FT Front Swaybar, 2.2 Green	1 1 1 1 1 1 1 1 1 1 2 2 1 1 2 2 1 1 1 1 1 1 1 1 1 1 1 1 1
	89460 89461 89462 89463 89464 89465 89466 89467 89468 89469 89470 89473 89473 89473 89476 89477 89478 89477 89478 89481 89482 89485 89485 89489 89490 89492 89494 89495 89496 89530 89531 89532	RC8 Aluminum B-Plate w/Pins, Set RC8 Aluminum C-Plate RC8 Aluminum D-Plate w/Pins, Set RC8B Aluminum Front Shock Tower RC8B Aluminum Rear Shock Tower RC8B Aluminum Rear Shock Tower RC8B Inner Hinge Pins, 4mm HMA, Set HD Shock Shaft, 4x29mm HD Shock Shaft, 4x29mm HD Shock Ends, Set RC8B Shock Tower Hinge Pin Bushings, Set Steel Shock Standoff FT RC8B Hight Outdrive, Front FT RC8B Light Outdrive, Front FT RC8B Light Outdrive, Rear FT RC8B Light Outdrive, Rear FT RC8B Light Outdrive, Rear FT RC8B Light Outdrive, Rear FT RC8B Low B-Plate FT RC8B Low B-Plate FT RC8B Low B-Plate Inserts FT RC8B Aluminum Steering Posts RC8.2 FT Rear Swaybar, 2.5 Green RC8.2 FT Rear Swaybar, 2.6 White RC8.2 FT Rear Swaybar, 2.7 Blue RC8.2 FT Rear Swaybar, 2.8 Yellow 16mm Piston 5x1.1 + 5x1.2 RC8B Light Diff Ring Gear, Includes Diff Gasket RC8 FT Light Spur Gear, 44T Diff Outdrive RC8.2 FT Rear Swaybar Kit RC8.2 FT Rear Swaybar Kit RC8.2 FT Rear Swaybar, 2.2 Green RC8.2 FT Front Swaybar, 2.3 White	1 1 1 1 1 1 1 1 1 1 2 2 1 1 2 2 1 1 1 1 1 1 1 1 1 1 1 1 1
89535 RC8.2 FT Front Swaybar, 2.5 Yellow 1	89460 89461 89462 89463 89464 89465 89466 89467 89468 89469 89470 89473 89476 89473 89478 89477 89478 89477 89478 89481 89482 89485 89487 89485 89487 89482 89489 89490 89492 89494 89495 89496 89530 89531 89532	RC8 Aluminum B-Plate w/Pins, Set RC8 Aluminum C-Plate RC8 Aluminum D-Plate w/Pins, Set RC8B Aluminum Front Shock Tower RC8B Aluminum Rear Shock Tower RC8B Aluminum Rear Shock Tower RC8B Aluminum Rear Shock Tower RC8B Inner Hinge Pins, 4mm HMA, Set HD Shock Shaft, 4x29mm HD Shock Shaft, 4x38mm HD Shock Ends, Set RC8B Shock Tower Hinge Pin Bushings, Set Steel Shock Standoff FT RC8B +3mm Chassis FT RC8B Light Outdrive, Front FT RC8B Light Outdrive, Rear FT RC8B Light Outdrive, Rear FT RC8B Light Outdrive, Rear FT RC8B Low B-Plate FT RC8B Low B-Plate Inserts FT RC8B Aluminum Steering Posts RC8.2 FT Rear Swaybar, 2.5 Green RC8.2 FT Rear Swaybar, 2.5 Green RC8.2 FT Rear Swaybar, 2.7 Blue RC8.2 FT Rear Swaybar, 2.8 Yellow 16mm Piston 5x1.1 + 5x1.2 RC8B Light Diff Ring Gear, Includes Diff Gasket RC8.2 FT Motor Mount Set RC8.2 FT Rear Swaybar Kit RC8.2 FT Rear Swaybar Kit RC8.2 FT Rear Swaybar, 2.2 Green RC8.2 FT Rear Swaybar Kit RC8.2 FT Front Swaybar, 2.3 White RC8.2 FT Front Swaybar, 2.4 Blue	1 1 1 1 1 1 1 1 1 1 1 2 2 1 1 2 2 1 1 1 1 1 1 1 1 1 1 1 1 1

:: Factory Team and Option Parts - (cont.)

where a		
89536	RC8.2 Swaybar Pivot Ball w/setscrews	4
89537	RC8.2 Swaybar Drop Link w/pivots	4
89541	FT RC8.2 Front Spring Kit	1
89542	FT RC8.2 Front Spring, 4.00 Green	2
89543	FT RC8.2 Front Spring, 4.30 Silver	2
89544	FT RC8.2 Front Spring, 4.65 Blue	2
89545	FT RC8.2 Rear Spring Kit	1
89546	FT RC8.2 Rear Spring, 3.25 Green	2
89547	FT RC8.2 Rear Spring, 3.55 Silver	2
89548	FT RC8.2 Rear Spring, 3.75 Blue	2
89553	RC8.2 Front Hinge Pin, TiN	2
89554	HD Shock Shaft, 4x26mm	Pr.
89555	HD Shock Shaft, 4x36mm	Pr.
89556	RC8.2 Shock Boots, Front & Rear	1
89557	Pin Reatainer O-Ring and Boot	2
89558	RC8.2 Caster Blocks, Left & Right	Pr.
89561	RC8.2 Mud Guards, Left & Right	Pr.
89563	FT Woven Carbon-fiber Shock Tower, front	1
89564	FT Woven Carbon-fiber Shock Tower, rear	1
89565	Vertical Caster Block, 16° (use #89566, 89567)	Pr.
89566	Vertical Steering Blocks (use #89565, 89567)	2
89567	Bushings and Pins (use #89565, 89566)	4ea
89568	Optional Gear Set	1
91069	Shock Mount Pin, Steel	4

:: XP Electronics 29133 XP DS1903 Servo 1 29134 XP DS1903MG Servo 1 29150 TX/RX Charger, charges transmitter and receiver 1 29166 XP DS1313 Digital Servo 1 29167XP D\$1015 Digital Servo29168XP D\$1510MG Digital Servo29209Gear Set, D\$1313 1 1 1 29210 Gear Set, DS1015 1 29211 Servo Case , DS1313/DS1015 1 29212 Accessory Pack, DS1313/DS1015 1 29214 TRS403-SSi 2.4GHz 3Ch Receiver 29215 XP2G 2.4GHz Radio System 1 1 29216 XP3G 2.4GHz Radio System 1 29217 TRS402-SSi 2.4GHz 2Ch Receiver 1

:: LRP Engines, Chargers, Soldering Irons

LRP32111	ZR.21X Spec.2 Non Pull Race Engine	1
LRP32120	LRP ZZ.21c Ceramic Competition Engine	1
LRP32802	LRP Z.28R Spec. 3 Engine	1
LRP32810	ZR.30 Spec.2 Pullstart	1
LRP32815	ZR.30 X Competition, non-pullstart	1
LRP32820	ZR.32 Spec.2 Pull Start Engine	1
LRP41281	Quadra Pro 2 Charger	1
LRP41555	Pulsar Touch Competition Charger	1
LRP42103	LiPo Balance Board XH	1
LRP42104	LiPo Balance Board FP/TP	1
LRP42105	LiPo Balance Board PQ	1
LRP42305	Pulsar Touch Temperature Sensor	1
LRP43200	LRP Competition 20A Power Supply	1
LRP45200	LiPo Parallel Balancer	1
LRP65800	High Power Solder Station	1
LRP65802	Soldering Tip 5mm	1
LRP65803	Soldering Tip 1.2mm	1
LRP65804	Soldering Handle	1
1		

# LRP 1/	/8 Brushless Systems	
LRP53225	Dynamic 8 Brushless Motor 1600KV	1
LRP53235	Dynamic 8 Brushless Motor 2000KV	1
LRP53240	Dynamic 8 Brushless Motor 2200KV	1
LRP80786	IX8/Dynamic 8 2200KV	1
LRP80788	IX8/Dynamic 8 2000KV	1
LRP80880	IX8 Brushless ESC	1

:: Reedy Nitro Engines and Parts

88 Rec	edy Nitro Engines and Parts	
800	Reedy 121VR .21 Off-Road Comp. Nitro Engine	1
801	Reedy 121VR-ST .21 Comp. Nitro Engine	1
802	Reedy .21 VS Pull Start Nitro Engine	1
28000	121 VR Crankshaft	1
28001	121 Crankcase	1
28002	121 Connecting Rod	1
28003	121 Wrist Pin	1
28004	121 Circlips	1
28005	121 VR Cylinder & Piston	1
28006	121 VR Heatsink Head	1
28007	121 VR Button	1
28008	121 Carb Insulator	1
28009	121 Head Shim Set	1
28010	121 Backplate	1
28011	121 Exhaust Gasket	1
28012	121 Ball Bearing (Rear)	1
28013	121 Ball Bearing (Front)	1
28013	121 Screw Set	1
28014	121 Screw Ser 121 VR Complete Carburetor	1
28015	121 VR Complete Carboretor 121 VR Carb Body Set	1
28017	121 VR Carb Body Ser 121 Needle Valve Assembly	1
28017	121 Needle Valve Assembly	1
		_
28019	121 Carb Slide Assembly 121 Idle Screw	1
28020		1
28021	121 VR O-Ring Set	1
28022	121 Exhaust Spring Set	1
28023	121 Dust Cap Set	1
28024	121 Flywheel Collet	1
28025	121 Restrictor (7.0mm)	1
28026	121 Restrictor (8.0mm)	1
28027	121 Restrictor (9.0mm)	1
28028	121 Restrictor (6.5mm)	1
28029	121 Restrictor (7.5mm)	1
28030	121 Restrictor (8.5mm)	1
28031	121 VR-ST Crankshaft (ADLC)	1
28032	121 VR-ST Crankcase	1
28033	121 Wrist Pin (ADLC)	1
28034	121 VR-ST Cylinder and Piston	1
28035	121 VR-ST Heatsink Head	1
28036	Ceramic Rear Bearing for 121 Engine	1
28037	121 VR-ST Complete Carburetor	1
28038	121 VR-ST Carburetor Body Set	1
28039	121 VR-ST Midrange Screw	1
28040	Reedy RT3 Turbo Plug, Very Hot	1
28041	Reedy RT4 Turbo Plug, Hot	1
28042	121 Restrictor (5.0mm)	1
28043	121 Restrictor (5.5mm)	1
28044	121 Restrictor (6.0mm)	1
28045	Reedy 2035 Tuned Exhaust System	1
28046	Reedy 2035 Muffler	1
28047	Reedy Exhaust Manifold	1
28048	Reedy 2039 Tuned Exhaust System	1
28049	Reedy 2039 Muffler	1
28050	Reedy Turbo Glow Plug Caddy	1
		-

Second y Motors 929 1515-SL Brushless Motor 2000kV 988 Sonic 1512 1800kV Competition Brushless Motor 989 Sonic 1512 2100kV Competition Brushless Motor

:: Reedy Batteries

ж шес		
302	AA Alkaline 1.5V (4)	1
303	AA 2700mAh NiMH 1.2V Rechargeable	1
304	Pro RX Battery 1600mAh 7.4V Flat	1
305	Pro RX Battery 1300mAh 6.6V Flat	1
604	526-S AC/DC 2S-6S LiPo/LiFe Charger	1
606	Charge Harness 2S Saddle Pack 4mm	1
607	Charge Harness 2S Standard Pack 4mm	1
610	447-S AC/DC NiMH Peak Charger	1
612	1600 Series 6.0V Hump Receiver Pack	1
613	1600 Series 6.0V Flat Receiver Pack	1
626	Reedy LiPo 5500mAh 14.8V 60C	1
630	Pro RX LiPoBattery 1600mAh 7.4V	1
631	RX LiPo Battery 2100mAh 7.4V	1
632	TX Lightweight Battery 1350mAh 11.1V	1
633	TX Battery - 3PK, M11 3000mAh 11.1V	1
634	TX Battery - Helios, Z1 2400mAh 11.1V	1
635	Starter Box Battery 2200mAh	1
636	6.0V Voltage Regulator	1
637	TX Battery - M11X 2500mAh 7.4V	1
638	RX LiFe Battery 1700mAh 6.6V	1
693	Wolfpack 2400mAh 7.2V w/TAM connector	1
694	Wolfpack 3000mAh 7.2V w/TAM connector	1
695	Wolfpack 3600mAh 7.2V w/TAM connector	1
700	Wolfpack 4200mAh 7.2V w/TAM connector	1
722	LiPo 18.5V 3800mAh 5S 40C	1
733	Wolfpack LiPo 3700mAh 14.8V 35C w/DEANS®	1

:: Qualifier Series Vehicles

7052	Pro Lite 4x4 RTR, 1/10 Scale (ready-to-run)	1
20510	RIVAL Electric Monster Truck RTR, 1/8 Scale	1
	(ready-to-run)	
30112	APEX Touring V-Type, 1/10 Scale (ready-to-run)	1

:: 1/18 Kits and RTR's

1

1

1

20103	RC18B2 - RC18T2 Team Kit	1
20121	SC18 RTR Brushless (ready-to-run)	1

:: 1/12, 1/10 Kits and RTR's

~ 10		
2042	Nitro TC3 RTR Plus (ready-to-run)	1
4020	FT 12R5.2 Kit	1
7025	RC10T4.2 FT Kit	1
7029	SC10 Associated/RC10.com Truck RTR (ready-to-run)	1
7030	SC10 KMC Wheels Race Truck RTR (ready-to-run)	1
7037	RC10T4.1 RTR 2.4GHz Brushless (ready-to-run)	1
7038	SC10.2 FT Kit	1
7046	SC10 RS RTR, Lucas Oil (ready-to-run)	1
7047	SC10 RS RTR, Monster Energy (ready-to-run)	1
7048	SC10 RS RTR, Pro Comp (ready-to-run)	1
7049	SC10 RS RTR, Rockstar/Makita (ready-to-run)	1
7050	SC10 RS RTR, Hart and Huntington (ready-to-run)	1
7092	GT2 RS Truck Nitro RTR (ready-to-run)	1
7093		1
8020	FT RC10R5 Kit	1
8022	FT RC10R5.1 Kit	1
	RC10B4.1 RTR 2.4GHz Brushless (ready-to-run)	1
9040	FT RC10B4.1 Worlds Kit	1
9041	FT RC10B4.2 Kit	1
9050	SC10B RS RTR (ready-to-run)	1
9062	FT B44.2 4WD Buggy Kit	1
30101	TC4 Club Racer 4WD Touring Car Race Roller	1
30108	FT TC6.1 WC 4WD Touring Car Kit	1
	SC10 4x4 Kit	1
	SC10 4x4 Lucas Oil RTR (ready-to-run)	1
	SC10 4x4 Pro Comp RTR (ready-to-run)	1
	SC10 4x4 Rockstar/Makita RTR (ready-to-run)	1
90010	SC10 4x4 FT Kit	1
1		

•• 1/8 Kits and DTD's

20501	MGT 4.60 SE RTR (ready-to-run)	1
20502	MGT 8.0 Nitro RTR (ready-to-run)	1
20503	Limited Edition MGT 4.60 Nitro RTR, w/flag body	1
	(ready-to-run)	
20504	Limited Edition MGT 8.0 Nitro RTR, w/flag body	1
	(ready-to-run)	
80905	RC8RS "Race Spec" Nitro Buggy RTR (ready-to-run)	1
80906	RC8.2 Nitro Buggy FT Kit	1
80907	RC8.2e Electric Buggy FT Kit	1
80908	RC8.2e Electric Buggy RTR (ready-to-run)	1
80909	RC8.2 Nitro Buggy RTR (ready-to-run)	1
80912	RC8T Championship Edition	1
80933	SC8.2e Short Course Race Truck, Rockstar/Makita	1
	Electric RTR (ready-to-run)	
80934	SC8.2e Short Course Race Truck, Slick Mist Electric	1
	RTR (ready-to-run)	
	-	

88 App	arel	
SP35**	Reedy 09' White T-Shirt (L, XL, 2XL)	1
SP36**	Reedy 09' Black T-Shirt (M, L, XL, 2XL, 3XL)	1
SP37**	Reedy 2012 T-shirt - Black (S, M, L, XL, 2XL, 3XL)	1
SP38	Reedy Trucker Hat	1
SP39	Reedy Patch	1
SP66**	Stencil Blue T-Shirt (S, M, L, XL, 2-6XL)	1
SP67**	AE Stencil Gray Sweatshirt (S, M, L, XL, 2XL, 3XL)	1
SP68**	AE Stencil Blue T-Shirt (M, L, XL)	1
SP69**	AE 26 Time World Championship T-Shirt, Black	1
	(S, M, L, XL, 2XL, 3XL)	
SP70**	Associated Windbreaker (S, M, L, XL, 3XL)	1
SP71**	Associated Winter Jacket (S, M, L, XL, 2XL)	1
SP73**	AE Long Sleeve T-Shirt (S, M, L, XL, 2XL)	1
SP74**	AE White T-Shirt (S, M, L, XL, 2XL, 3XL, 4XL)	1
SP75**	AE Blue T-Shirt (S, M, L, XL, 2-6XL)	1
SP76**	AE Black T-Shirt (S, M, L, XL, 2XL, 3XL, 4XL)	1
SP77 **	AE 2012 T-Shirt, Blue (S, M, L, XL, 2XL, 3XL)	1
SP78**	AE 2012 T-Shirt, White (S, M, L, XL, 2XL, 3XL)	1
SP79**	AE 2012 T-Shirt, Black (S, M, L, XL, 2XL, 3XL)	1
SP84**	Reedy 3D T-Shirt, Black (S, M, L, XL, 2XL, 3XL)	1
SP85**	Reedy 3D Zip Hoodie, Black (S, M, L, XL, 2XL, 3XL)	1
SP86**	Reedy Girl's 3D T-Shirt, Black (S, M, L, XL)	1
SP102	Outer & Inner Boxes, for #SP-416	1
SP103	Inner Boxes only, for #SP416	1
SP411S	AE Hat 11' Flat Bill Black S/M	1
SP411L	AE Hat 11' Flat Bill Black L/XL	1
SP413S	26 Time World Championship Hat S/M	1
SP413L	26 Time World Championship Hat L/XL	1
SP416	Associated Car Carrier Bag, Medium	1
SP417	1/10 FT Motor Bag	1
SP418	Factory Team 1/10 Car Carrier Bag	1
SP420**	AE Pit Gloves (M, L, XL)	Pr.
SP421S	AE 2012 Hat, Black, Flat Bill, S/M	1
SP421L	AE 2012 Hat, Black, Flat Bill, L/XL	1
SP422S	AE 2012 Hat, Black, Curved Bill, S/M	1
SP422L	AE 2012 Hat, Black, Curved Bill, L/XL	1
SP4235	AE 2012 Hat, White, Flat Bill, S/M	1
SP423L	AE 2012 Hat, White, Flat Bill, L/XL	1
SP424S	AE 2012 Hat, White, Curved Bill, S/M	1
SP424L	AE 2012 Hat, White, Curved Bill, L/XL	1
715	Reedy 2009 Track Banner	1
110684	Team Associated Track Banner	1

Tools Offroad Ride Height Gauge FT Hex Driver Set, (7 pcs) FT .050" Silver Hex Driver FT 1/16" Black Hex Driver FT 1.5mm Purple Hex Driver FT 5/64" Blue Hex Driver FT 3/32" Gold Hex Driver FT 2.5mm Green Hex Driver FT 3mm Red Hex Driver FT Screwdriver Set **FT Phillips Silver Screwdriver** FT Silver Spring Hook Tool FT Nut Driver Set, (6 pcs) FT 3/16" Black Nut Driver FT 1/4" Red Nut Driver FT 5.5mm Red Nut Driver FT 11/32" Green Nut Driver FT 8mm Gold Nut Driver FT 5/64" Blue Ball Hex Driver FT 3/32" Gold Ball Hex Driver FT Ball Hex Driver Set, (3 pcs) FT 8-Piece 1/4" Hex Drive Set FT 1/4" Hex Drive Handle, without tips FT 1/4" Hex Drive .050" Tip FT 1/4" Hex Drive 1/16" Tip FT 1/4" Hex Drive 5/64" - 2.0mm Tip FT 1/4" Hex Drive 3/32" Tip FT 1/4" Hex Drive 1.5mm Tip FT 1/4" Hex Drive 2.5mm Tip FT 1/4" Hex Drive 3/16" Nut Driver Tip FT 1/4" Hex Drive 1/4" Nut Driver Tip FT 1/4" Hex Drive 11/32" Nut Driver Tip FT 1/4" Hex Drive 5.5mm Nut Driver Tip FT 1/4" Hex Drive 7.0mm Nut Driver Tip FT 1/4" Hex Drive 8.0mm Nut Driver Tip FT 1/4" Hex Drive 5/64" - 2.0mm Ball End Tip FT 1/4" Hex Drive 3/32" Ball End Tip FT 1/4" Hex Drive Standard Screwdriver Tip FT 1/4" Hex Drive Phillips Screwdriver Tip FT 1/4" Hex Drive 2.5mm Ball End Tip FT 1/4" 5 Piece Power Tool Tips Set (5/64-2.0mm, 1.5mm, 2.5mm, 5/64"- 2.0mm ball, 2.5mm ball) FT Camber + Track Width Tool FT Body Scissors **12 Inch Nylon Wire Ties** Inch Nylon Wire Ties **8 Inch Nylon Wire Ties** FT Droop Gauge

4 Inch Nylon Wire Ties FT RC8 Turnbuckle Wrench 16mm Big Bore Shock Tools **13mm Shock Tools**

** Use part number plus the desired size when ordering!

:: RePlay Cameras

RP001	Replay XD1080 Complete Camera System	1
RP002	Replay XD720 Complete Camera System	1
RP021	Replay XD1080 Lens Bezel Kit	1
RP022	Replay XD1080 Clear Lens Cover	1
RP023	Replay XD1080 Lens Bezel & Rear Cap O-Ring	1
RP029	Replay XD1080 HDMI to Mini-HDMI	1
RP030	Replay XD1080 Mini 8-pin USB Charge Data Cable	1
RP032	USB DC Car Charger 1A Stubby	1
RP033	USB DC Car Charger 500mAh	1
RP034	Micro SDHC USB Reader	1
RP036	3M VHB 4991 Mount Adhesive for SnapTray	1
RP037	3M VHB 5962 Mount Adhesive for Pro Flat Mount	1
RP038	3M VHB 5962 Mount Adhesive for SnapTray	1
RP041	Replay XD Suction Cup Arm Mini Clamp	1
RP042	Replay XD Suction Cup Short Arm Base	1
RP043	Replay XD Skateboard Mount	1
RP044	Replay XD VHB SnapTray, Convex	1
RP045	Replay XD VHB SnapTray, Flat	1
RP046	Au Plug for Universal DC Wall Charger	1
RP047	Eu Plug for Universal DC Wall Charger	1
RP048	Uk Plug for Universal DC Wall Charger	1
RP049	Universal USB DC Wall Charger 1A	1
RP054	RePlae ReView Field Monitor	1

:: Contact Information

Associated Electrics, Inc. 26021 Commercentre Drive Lake Forest, CA 92630-8853 USA http://www.TeamAssociated.com http://www.RC10.com http://twitter/Team Associated http://bit.ly/AEonFacebook

call: (949) 544-7500 fax: (949) 544-7501 Check out the following web sites for all of our electric kits, current products, new releases, setup help, tips, and racing info!

www.TeamAssociated.com. - www.RC10.com

Notes

:: Notes

P	Difivere rc	8.2 RTR Setup	
	Trade		
Selup She	en conditionss		Revs1
Front Suspension		Rear Suspension	
Anti Roll Bar: Steering Syst	em:	Anti Roll Bar:	
2.2mm Black 🔲 Stock Rack		2.2mm Black 🔲	6
2.5mm Silver 📕 Swing Rack		2.5mm Silver	
2.8mm Gold 🔲 Bellcrank Ra 3.0mm Black 🔲	ck 🔳	2.8mm Gold	
	back	3.0mm Black 🔲	
	mid front	Wheelbase:	
Washers: <u>0</u>			
		Long	
Camber:	Upper Hinge	Medium	
Caster:16 deg	Pin Bushing	Short 🔳	
	_		6 6 5 2 2 0
Toe:0	Front # <u>1 dOt</u>	Camber: -2	
	Up 🗌 Down 🗌		
BA	Rear # <u>2 dot</u>	BAC	
	Up Down		Toe Bushing
			D-Plate
	B-Plate Type		#_3 degree_
	Low 🗌 Original 📕		In Out
		Hub:	
•0	Kickup Bushing A-Plate	Upper	• C-Plate
	A-Figie	Lower	0 1
01	# <u>2 dot</u>		# <u>2 dot</u>
Ride Height: <u>29mm</u>	Up 🗌 🛛 Down 📕	Ride Height: 29	0mm Up 🗌 Down 🔳
Front Shocks		Rear Shocks	
Spring: Front Silver 3.9			ilver 3.3 Shock Cap: <u>Alum.</u>
Shock Fluid: 40 weight	Length: <u>102mm</u>		Dweight Length: <u>120mm</u>
Piston: <u>16mm</u>	Rebound: <u>None</u>	Piston: 16	mm Rebound: <u>None</u>
Chassis Braces / Wheel Hex	Chassis Weight		Differentials
Chassis Braces: Wheel Hex	: Weight:		Front Diff Fluid: 5,000
Pivot 🗌 Narrow	I		Center Diff Fluid: <u>5,000</u> Rear Diff Fluid: <u>5,000</u>
Molded E Wide [Aluminum]		Notes:
	Gearing / Clutch		Engine
	Spur Gear: <u>447</u>		Engine: <u>Reedy .21 VS Pullstart</u>
	Clutch Bell: 16T		Restrictor:Temp:
	Clutch Shoes: Fiber		Muffler: RTR Tuned Pipe
	Clutch Spring: <u>1.0 x3</u>		Glow Plug:Fuel:
Tires		Radio / Servos	
Tire (F/R):		Radio:	
Compound (F/R): Inserts (F/R):		Steering Servo: Brake Expo:	Steering Expo:
Wheel (F/R):			Drag Brake:
Notes:		Dual Rate:	y
Race and Vehicle Comments		Track Info	
Qualify: Main:	Finish: TQ:	<u>Traction</u> : High	🗌 Medium 🗌 Low 🗌
Comments:			
		Surface: Smoo	
		Soft Dirt 🗌 Grass	Clay Wet
			Clay Wet
	setups, visit RC10.com	Soft Dirt 🗌 Grass Astroturf 📋 Dusty	Clay Wet Other:

3x10mm (25202)

3x12mm (25203)

3x14mm (89208)

3x16mm (89224)

3x18mm (89209)

3x20mm (89210)

3x22mm (89455)

3x26mm (89211)

4x6mm (89213)

4x12mm (89214)

4x14mm (89217)

steering bearing

5x10mm (25237)

6x10mm (31404)

8x16mm (25236)

15x21mm (89162)

(89161)

Ball Bearings

Cap Head (shcs)		Button Hea	d (bhcs)
	2.5x8mm (89222)		2.5x3mm (89201)
	3x8mm (89223)		2.5x6mm (31520)
	3x10mm (25620)		3x6mm (31531)
	3x12mm (89454)		3x10mm (25211)
	3x16mm (89224)		3x12mm (89202)
	3x18mm (25191)		3x14mm (25187)
	3x20mm (25192)		3x16mm (89203)
	3x22mm (89474)		3x18mm (2308)
	3x24mm (89225)		3x20mm (25188)
	3x26mm (89226)		3x24mm (89204)
	3x28mm (89227)		3x26mm (89205)
	3x40mm (89228)		3x35mm (89453)
	3x45mm (89279)		4x10mm (89206)
	3x50mm (89452)		4x12mm (89207)
Set Screws		Shims and	Washers
	3x3mm (25225)	\bigcirc	Ballstud Washer (9630)
	3x5mm (89219)	\odot	3x5.6mm Steel Washer (89528)
	3x10mm (4671)	\odot	2.5mm Washer (89278)
	4x5mm (25226)	\bigcirc	3x8mm Thin Washer (89218)
	4x12mm (89220)		(07210)

5x4mm (89221)

Diff Washer (89120)

Diff Shim (89117)

	Drfivere		_ Dais
	Tracks		
BACESPEC Solup Sha			
Front Suspension		Rear Suspension	
Anti Roll Bar: Steering Sys	stem:	Anti Roll Bar:	
2.2mm Black 🔲 Stock Rack	B B B B B B B B B B B B B B B B B B B	2.2mm Black 🔲	6 ₉ 9
2.5mm Silver 🔲 Swing Rack		2.5mm Silver 🗌	0
2.8mm Gold 🔲 Bellcrank R	uck 🗌	2.8mm Gold	
3.0mm Black 🔲 📃 💽	back	3.0mm Black 🔲	
Bumpsteer O	mid front	Wheelbase:	
Washers:			
		Long 🗌	
Camber:	Upper Hinge	Medium	
Caretow	Pin Bushing	Short 🗌	
Caster:	y		66
Toe:	Front #	Camber:	6 6 6 0 0
	Up 🗌 Down 🗌		
BA	Rear #	BAC	
	Up Down	000)	Toe Bushing
			D-Plate
	B-Plate Type		#
	Low 🗌 Original 🗌		In Out
		Hub:	
00	Kickup Bushing A-Plate	Upper	OO Squat Bushing C-Plate
	A-Figie	Lower	0 I
01	#		#
Ride Height:	Up 🗌 🛛 Down 🗌	Ride Height:	Up 🗌 Down 🗌
Front Shocks		Rear Shocks	
Spring:	Shock Cap:	Spring:	Shock Cap:
Shock Fluid:	Length:	Shock Fluid:	Length:
Piston:	Rebound:	Piston:	Rebound:
Chassis Braces / Wheel Hex	Chassis Weight	Rear Hubs	Differentials
Chassis Braces: Wheel He			
			Front Diff Fluid:
Pivot 🗌 Narrow	к: Weight:		Center Diff Fluid:
Pivot 🗌 Narrow Molded 🗌 Wide		Standard	Center Diff Fluid: Rear Diff Fluid:
Pivot 🗌 Narrow Molded 🗌 Wide Aluminum 🗌	k: Weight:	Standard 🔲 CNC FT Alum. 🗌	Center Diff Fluid: Rear Diff Fluid: Notes:
Pivot I Narrow Molded Wide Aluminum I Body / Wing	k: Weight: Gearing / Clutch	Standard CNC FT Alum.	Center Diff Fluid: Rear Diff Fluid: Notes: Engîne
Pivot I Narrow Molded Wide Aluminum I Body / Wing Body Type:	k: Weight: Gearing / Clutch Spur Gear:	Standard CNC FT Alum. Drivetrain Dogbone:	Center Diff Fluid: Rear Diff Fluid: Notes: Engîne Engine:
Pivot I Narrow Molded Wide Aluminum I Body / Wing	k: Weight: Gearing / Clutch Spur Gear: Clutch Bell:	Standard CNC FT Alum. Drivefrain Dogbone:	Center Diff Fluid: Rear Diff Fluid: Notes: Engino Engine: Restrictor:Temp:
Pivot I Narrow Molded Wide Aluminum I Body / Wing Body Type: Wing Type:	k: Weight: Gearing / Clutch Spur Gear:	Standard CNC FT Alum. Drivetrain Dogbone: CVA: CV	Center Diff Fluid: Rear Diff Fluid: Notes: Engino Engine: Restrictor:Temp: Muffler:
Pivot I Narrow Molded Wide Aluminum I Body / Wing Body Type:	k: Weight: Gearing / Clutch Spur Gear: Clutch Bell: Clutch Shoes:	Standard CNC FT Alum. Drivetrain Dogbone: CVA: CV	Center Diff Fluid: Rear Diff Fluid: Notes: Engino Engine: Restrictor:Temp:
Pivot Narrow Molded Wide Aluminum Body / Wing Body Type: Wing Type: Wing Type: Gap to Tower (MM): Tires Tire (F/R):	K: Weight: Gearing / Clutch Spur Gear: Clutch Bell: Clutch Shoes: Clutch Spring:	Standard CNC FT Alum. Drivetrain Dogbone: CVA: Radio / Servos Radio:	Center Diff Fluid: Rear Diff Fluid: Notes: Engino Engine: Engine: Engine: Engino Engin Engino Engino
Pivot Narrow Molded Wide Aluminum Wide Body / Wing Body Type: Wing Type: Wing Type: Gap to Tower (MM): Tires Tire (F/R): Compound (F/R):	k: Weight: Gearing / Clutch Spur Gear: Clutch Bell: Clutch Shoes: Clutch Spring: /	Standard CNC FT Alum. Drivetrain Dogbone: CVA: Radio / Servos Radio: Steering Servo:	Center Diff Fluid: Rear Diff Fluid: Notes: Engine Engine: Restrictor:Temp: Muffler: Glow Plug:Fuel: Steering Expo:
Pivot Narrow Molded Wide Aluminum Wide Body / Wing Body Type: Wing Type: Wing Type: Gap to Tower (MM): Tires Tire (F/R): Compound (F/R): Inserts (F/R): Narrow	k: Weight: Gearing / Clutch Spur Gear: Clutch Bell: Clutch Shoes: Clutch Spring: / /	Standard CNC FT Alum. Drivetrain Dogbone: CVA: Radio Radio: Steering Servo: Brake Expo:	Center Diff Fluid: Rear Diff Fluid: Notes: Engine: Restrictor: Fuel: Engine: Engine: Engine: Restrictor: Engine:
Pivot Narrow Molded Wide Aluminum Wide Body / Wing Body Body Type: Wing Type: Gap to Tower (MM): Thres Tire (F/R): Compound (F/R): Inserts (F/R): Wheel (F/R):	k: Weight: Gearing / Clutch Spur Gear: Clutch Bell: Clutch Shoes: Clutch Spring: / /	Standard CNC FT Alum. Drivefrain Dogbone: CVA: Radio / Servos Radio: Steering Servo: Brake Expo: Initial Brake:	Center Diff Fluid: Rear Diff Fluid: Notes: Engine: Engine: Engine: Engine: Engine: Temp: Muffler: Glow Plug:Temp: Glow Plug:Fuel: Steering Expo: Drag Brake:
Pivot Narrow Molded Wide Aluminum Wide Body / Wing Body Body Type: Wing Wing Type: Wing Gap to Tower (MM): Tires Tires Tire (F/R): Compound (F/R): Inserts (F/R): Wheel (F/R): Notes:	k: Weight: Gearing / Clutch Spur Gear: Clutch Bell: Clutch Shoes: Clutch Spring: / /	Standard CNC FT Alum. Drivetrain Dogbone: Dogbone: CVA: CVA: Radio Steering Servo: Brake Expo: Initial Brake: Dual Rate:	Center Diff Fluid: Rear Diff Fluid: Notes: Engine: Engine: Engine: Engine: Engine: Temp: Muffler: Glow Plug:Temp: Glow Plug:Fuel: Steering Expo: Drag Brake:
Pivot Narrow Molded Wide Aluminum Wide Body / Wing Body Body Type: Wing Wing Type: Wing Gap to Tower (MM): Tires Tires Compound (F/R): Inserts (F/R): Wheel (F/R): Notes: Race and Vehicle Comments	k: Weight: Gearing / Clutch Spur Gear: Clutch Bell: Clutch Shoes: Clutch Spring: / /	Standard CNC FT Alum. Drivetrain Dogbone: Dogbone: CVA: Radio / Servos Radio: Steering Servo: Brake Expo: Initial Brake: Dual Rate: Track Info	Center Diff Fluid: Rear Diff Fluid: Notes: Engine: Restrictor: Temp: Muffler: Glow Plug: Engine: Steering Expo: Drag Brake:
Pivot Narrow Molded Wide Aluminum Wide Body / Wing Body Body Type: Wing Wing Type: Wing Gap to Tower (MM): Tires Tires Tire (F/R): Compound (F/R): Inserts (F/R): Wheel (F/R): Notes:	k: Weight: Gearing / Clutch Spur Gear: Clutch Bell: Clutch Shoes: Clutch Spring: / / / / / / / / / / / / /	Standard CNC FT Alum. Drivetrain Dogbone: Dogbone: CVA: CVA: Radio Steering Servo: Brake Expo: Initial Brake: Dual Rate:	Center Diff Fluid: Rear Diff Fluid: Notes: Ingine Engine: Restrictor: Temp: Muffler: Glow Plug: Fuel: Steering Expo: Drag Brake: Medium
Pivot Narrow Molded Wide Aluminum Wide Body / Wing Body / Wing Body Type: Wing Type: Wing Type: Wing Gap to Tower (MM): Tires Tire (F/R): Compound (F/R): Inserts (F/R): Wheel (F/R): Notes: Race and Vehicle Comments Qualify: Main:	k: Weight: Gearing / Clutch Spur Gear: Clutch Bell: Clutch Shoes: Clutch Spring: / / / / / / / / / / / / /	Standard CNC FT Alum. Drivetrain Dogbone: Dogbone: CVA: CVA: Radio: Steering Servos Brake Expo: Initial Brake: Dual Rate: Track Info Traction: High Surface:	Center Diff Fluid: Rear Diff Fluid: Notes: Notes: Engine: Engine: Restrictor: Temp: Muffler: Glow Plug: Fuel: Glow Plug: Fuel: Drag Brake: Drag Brake: Drag Brake: Drag Brake: Drag Blue Groove
Pivot Narrow Molded Wide Aluminum Wide Body / Wing Body / Wing Body Type: Wing Type: Wing Type: Wing Gap to Tower (MM): Tires Tire (F/R): Compound (F/R): Inserts (F/R): Wheel (F/R): Notes: Race and Vehicle Comments Qualify: Main:	k: Weight: Gearing / Clutch Spur Gear: Clutch Bell: Clutch Shoes: Clutch Spring: / / / / / / / / / / / / /	Standard CNC FT Alum. Drivefrain Dogbone: Dogbone: CVA: CVA: Radio: Steering Servos Brake Expo: Initial Brake: Dual Rate: Dual Rate: Track Info Traction: High Soft Dirt Grass	Center Diff Fluid: Rear Diff Fluid: Notes: Ingine Engine: Engine: Restrictor: Temp: Muffler: Glow Plug: Fuel: Steering Expo: Drag Brake: Drag Brake: Drag Brake: Oth Blue Groove Clay Wet
Pivot Narrow Molded Wide Aluminum Wide Body / Wing Body / Wing Body Type: Wing Type: Wing Type: Wing Gap to Tower (MM): Tires Tire (F/R): Compound (F/R): Inserts (F/R): Wheel (F/R): Notes: Race and Vehicle Comments Qualify: Main:	k: Weight: Gearing / Clutch Spur Gear: Clutch Bell: Clutch Shoes: Clutch Spring: / / / / / / / / / / / / /	Standard CNC FT Alum. Drivetrain Dogbone: Dogbone: CVA: CVA: Radio: Steering Servos Brake Expo: Initial Brake: Dual Rate: Track Info Traction: High Surface:	Center Diff Fluid: Rear Diff Fluid: Notes: Ingine Engine: Engine: Restrictor: Temp: Muffler: Glow Plug: Fuel: Steering Expo: Drag Brake: Drag Brake: Drag Brake: Oth Blue Groove Clay Wet
Pivot Narrow Molded Wide Aluminum Body / Wing Body Type: Wing Type: Wing Type: Gap to Tower (MM): Tires Tire (F/R): Compound (F/R): Inserts (F/R): Inserts (F/R): Wheel (F/R): Notes: Race and Vehicle Comments Qualify: Main: Comments:	k: Weight: Gearing / Clutch Spur Gear: Clutch Bell: Clutch Shoes: Clutch Spring: / / / / / / / / / / / / /	Standard CNC FT Alum. Drivefrain Dogbone: Dogbone: CVA: CVA: Radio: Steering Servos Brake Expo: Initial Brake: Dual Rate: TrackInfo Traction: High Surface: Soft Dirt Grass Astroturf	Center Diff Fluid: Rear Diff Fluid: Notes: Ingine Engine: Engine: Restrictor: Temp: Muffler: Glow Plug: Fuel: Steering Expo: Drag Brake: Drag Brake: Drag Brake: Oth Bumpy Blue Groove Clay Wet Other:



Associated Electrics, Inc. 26021 Commercentre Dr. Lake Forest, CA 92630 USA http://www.TeamAssociated.com http://www.RC10.com http://twitter/Team_Associated http://bit.ly/AEonFacebook

current products, new releases, setup help, tips, and racing info! Check out the following web sites for all of our kits, www.TeamAssociated.com. - www.RC10.com call: (949) 544-7500 - fax: (949) 544-7501