

1:10 Scale Electric 2WD Mid Motor Off Road Buggy Kit Manual & Catalog





:: Introduction

Thank you for purchasing this Team Associated product. This assembly manual contains instructions and tips for building and maintaining your new RC10B5M Factory Lite Team Kit. Please take a moment to read through this manual to help familiarize yourself with these steps.

We are continually changing and improving our designs; therefore, actual parts may appear slightly different than in the illustrations. New parts will be noted on supplementary sheets located in the appropriate parts bags. Check each bag for these sheets before you start to build.

:: KIT Features

Features in the RC10B5M Factory Lite Team Kit:

- Light weight hard anodized aluminum chassis with centralized mass and mid-motor position for improved handling on high grip
 off road tracks
- Chassis fits R.O.A.R. approved 2S saddle packs and 2S short packs using optional foam insert
- V2 12mm "Big Bore" threaded aluminum shocks with 3mm shafts and updated O-rings for improved smoothness
- New 3 gear transmission for lower rotating mass and extra acceleration with light weight V2 aluminum top shaft included
- Aluminum rear ball stud mount for added strength
- Aluminum rear clamping hex with laser etching
- Heavy-duty rear axle for added strength
- · Light weight aluminum front axle/hex adapter and larger front wheel bearing for added durability
- Updated full bearing steering system with horizontal ball studs for finer Ackermann adjustments
- · Heavy-duty ball cups and ball studs allow for maximum suspension travel while reducing binding and friction
- Factory Team upgraded ball bearing kit and titanium turnbuckles included
- Rear hubs feature larger bearings and the easy insert system to adjust camber link position and rear toe-in
- Team Associated B5M clear body and wing included

:: Additional

Your new B5M Factory Lite Team Kit comes unassembled and requires the following items for completion (refer to catalog section for suggestions):

- R/C two channel surface frequency radio system
- AA-size batteries for transmitter (#302 alkaline)
- Electronic Speed Control, ESC (#29140, #29143, #27000, #27001)
- Steering servo (#29166, #29167) R/C electric motor
- Pinion gear (48P), size determined by type/wind of motor
- Battery charger (a peak detection charger, or LiPo compatible charger)
- 2 cell LiPo battery pack (#310, 314, 317, 602, 737, 738)
- Lexan specific spray paint

- Cyanacrylate glue (#1597)
- Thread locking compound (#1596)
- Tires and Inserts, Fronts and Rears
- Wheels w/12mm Hex Front Wheels#9690, #9691, #91572, #91573 Rear Wheels #9695, #9696, #91570, #91571

Tools included:

- Allen wrenches 1.5mm, 2.0mm
- #1113 12mm Shock Tool
- Multi-wrench

:: Other Helpful Items

- Silicone Shock Fluid (Refer to catalog for complete listings)
- Body Scissors (AE Part # 1737)
- FT Hex Wrenches (AE Part # 1655)
- Soldering Iron

- Reamer / Hole Punch
- Needle Nose Pliers
- Calipers or a Precision Ruler
- Wire Cutters
- Hobby Knife
- Multi Tool (AE Part #7494)
- Green Slime shock lube (AE Part # 1105)

Associated Electrics, Inc. 26021 Commercentre Dr. Lake Forest, CA 92630



Customer Service Tel: 949.544.7500 Fax: 949.544.7501

:: Hardware - 1:1 Scale View

Button Head (bl	ncs)
	2x4mm (31510)
	Aluminum (8545)
	2.5x6mm (31520)
	2.5x8mm (31521)
	3x4mm (91158)
	3x5mm (31530)
1	3x6mm (31531)
	Aluminum (8550)
٧	Titanium (91580)
	3x8mm (31532)
	Aluminum (8552)
\	Titanium (91581)
	3x10mm (25211)
	Aluminum (8554)
<u></u>	Titanium (91582)
1	3x12mm (89202)
	Titanium (91583)
1	3x14mm (25187)
	Titanium (91584)
	3x16mm (89203)
	Titanium (91585)
	3x18mm (2308)
	3x22mm (25189)
	Titanium (91588)
	3x24mm (89204)
	Titanium (91589)
	3x30mm (91478)

	3x30mm (91478)
Cap Head (shcs)	
	1.6 x 5mm (91611)
	2.5 x 8mm (89222)

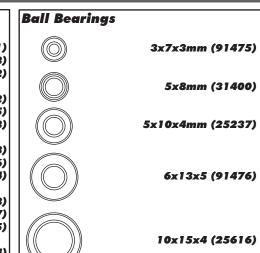
Flat Head (fhcs)	
	3x8mm (25201)
	Aluminum (8553)
	Titanium (91592)
	3x10mm (25202)
	Aluminum (8555)
	Titanium (91593)
	3x12mm (25203)
	Aluminum (8556)
	Titanium (91594)
	3x14mm (89208)
	Aluminum (8567)
	Titanium (91595)
	3x16mm (25204)
	Titanium (91596)
	3x18mm (89209)
	Titanium (91597)

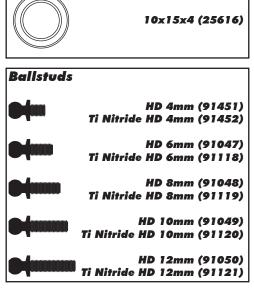
Set Screws	
	3x3mm (25225)
	3x8mm (4670)
	3x16mm (4689)



	Diff B	alls
	0	5/64 Diff Thrust Balls (6574)
	0	3/32 Carbide Diff Balls (6581) 3/32 Ceramic Diff Balls (6584)
	Cline	

0	3/32 Carbide Diff Balls (6581) 3/32 Ceramic Diff Balls (6584)
Clips	
(7)	E-clip 1/8 (6299)





FT Ballstud Washer, Aluminum (1mm and 2mm, 4 each) (31286)	Nuts (lock/plain)	
alls 5/64 Diff Thrust Balls (6574)	M3 Nut (91477) M3 Alum. Locknut, Blue (31550) M3 Locknut, Black (25215	
3/32 Carbide Diff Balls (6581) 3/32 Ceramic Diff Balls (6584)	M3 Locknut w/Flange (25612) FT 3mm Locknuts, Blue(25392)	
	M4 Locknut w/Flange (91148) FT M4 Locknuts w/Flange, Blue (31551)	

w/Flange (91148) Locknuts w/Flange, Blue (31551) Notes:

:: Table of Contents

1..... Cover

2.....Introduction

3.....1:1 Hardware "Fold Out"

4.....Table of Contents

5 - 6.....Front Top Plate and Steering Build

(Bag A-AA)

6 - 7.....Front Arms and Uprights Build

(Bag B)

7 - 8.....Shock Towers and Rear

Chassis Brace Build

(Bag C)

9.....Differential Build

(Bag D-DD)

10.....Gearbox Build

(Bag E)

10 - 11.....Slipper Build

(Bag F-FF)

11 - 12.....Rear Hub and CVA Build

(Bag G-GG)

12 - 13......Turnbuckles Build (Baa H)

13 - 15......Shocks Build

15 - 17.....Electronics Build (Bag J)

17 - 18.......Wheels, Tires, and Body Build [Bag K]

19 - 21 Tuning Tips

22 - 30......Catalog

31..... Notes / Contact Info

32.....Setup Sheet "Kit Setup"

33.....Setup Sheet "Blank"

34.....Back Cover

Solution Notes



This symbol indicates a special note or instruction in the manual.



This symbol indicates a Racers Tip.



Scanning this QR code will take you to Team Associated's Tech Tips videos. These videos will help you with your build and setup!

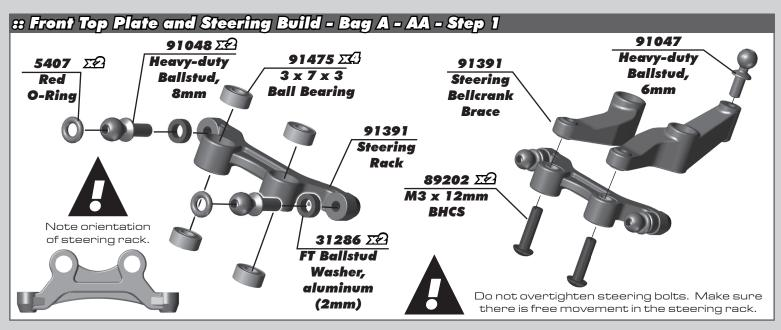


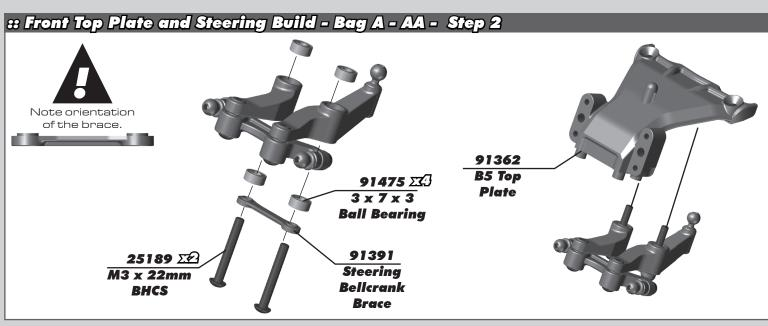
There is a 1:1 hardware foldout page in the front of the manual. To check the size of a part, line up your hardware with the correct drawing until you find the exact size. Each part in the foldout has a number assigned to it for ordering replacement parts.

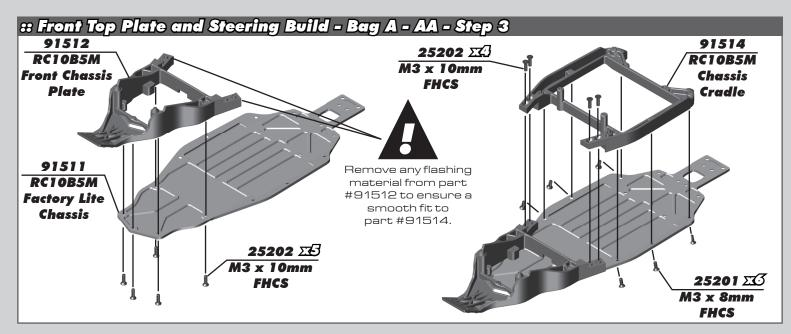
Associated Electrics, Inc. 26021 Commercentre Dr. Lake Forest, CA 92630

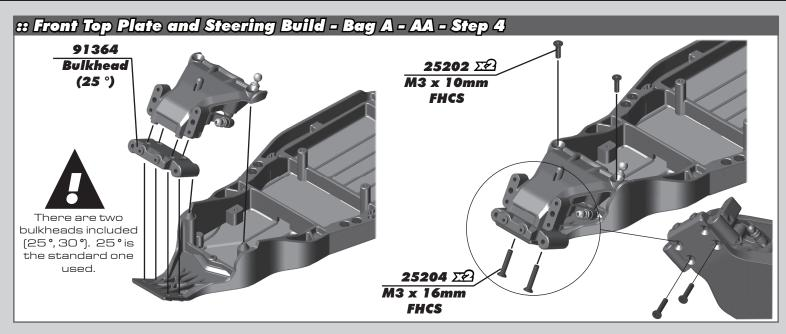


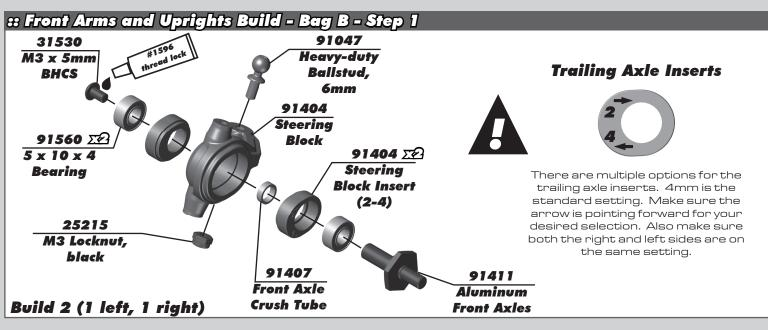
Customer Service Tel: 949.544.7500 Fax: 949.544.7501

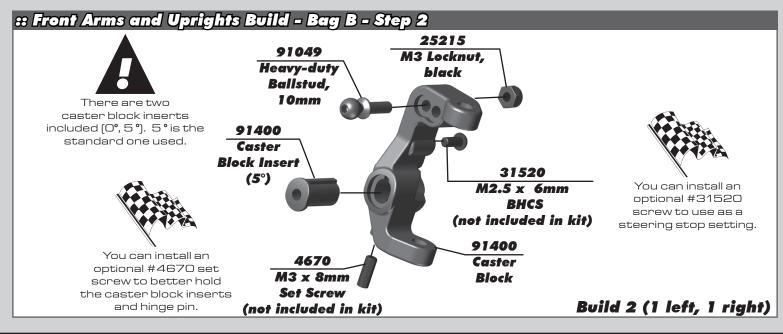


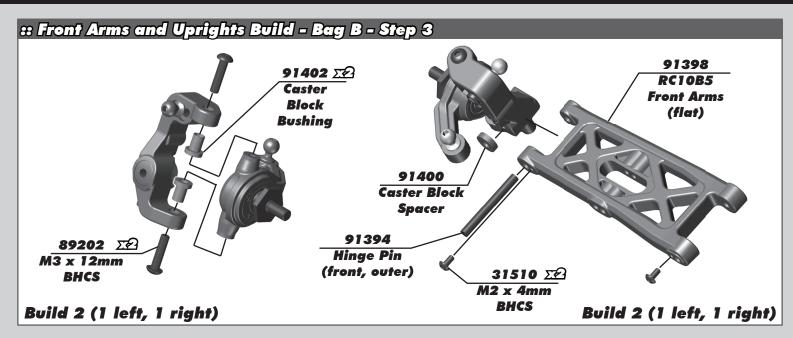


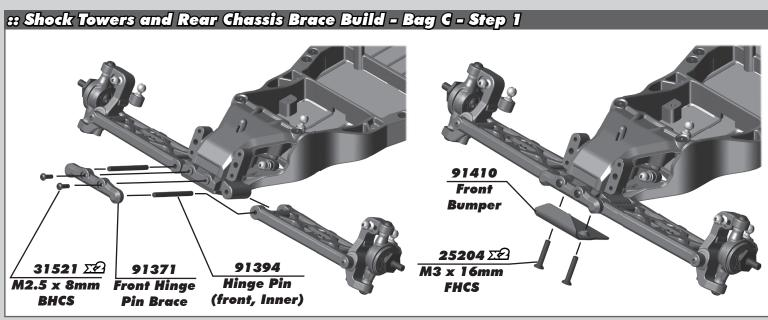


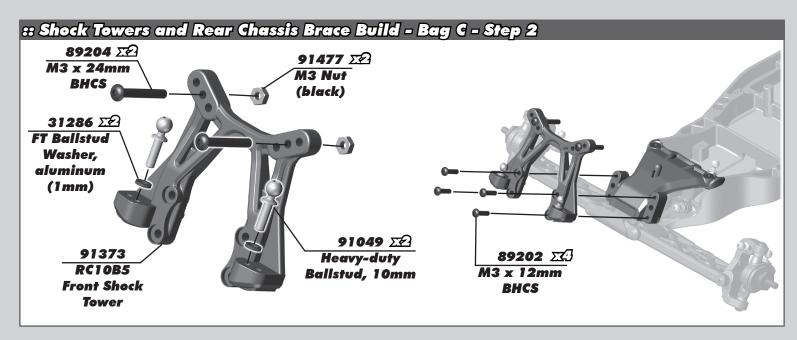


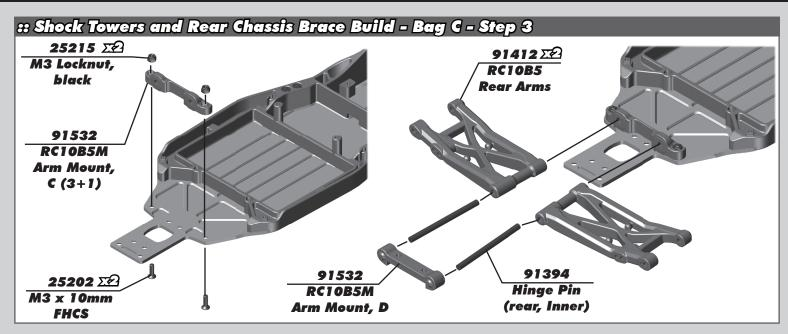


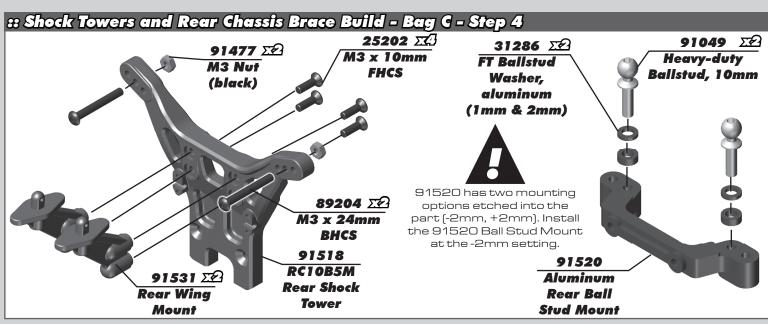


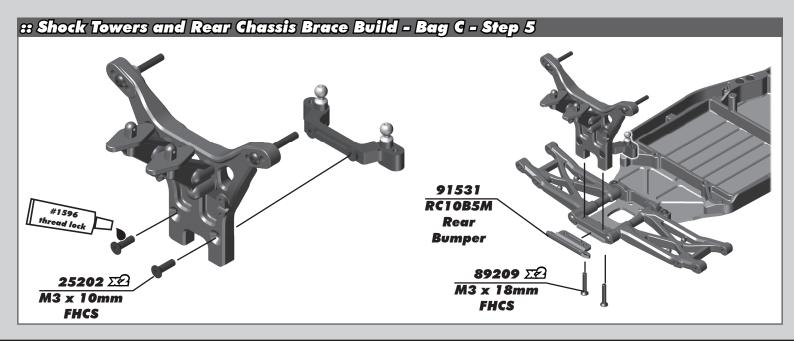


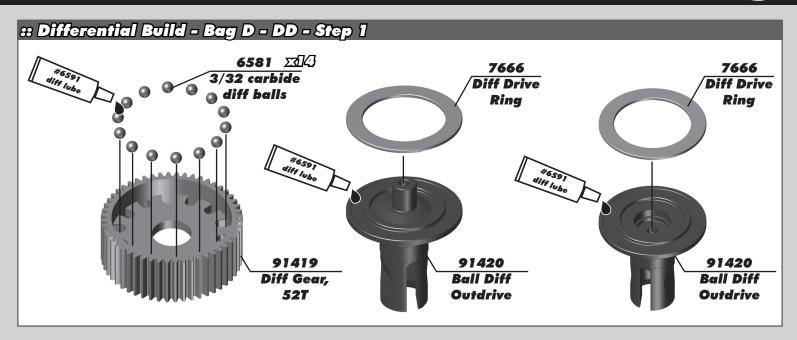


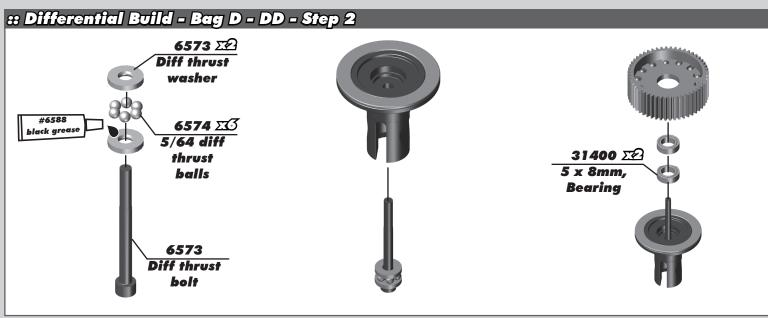


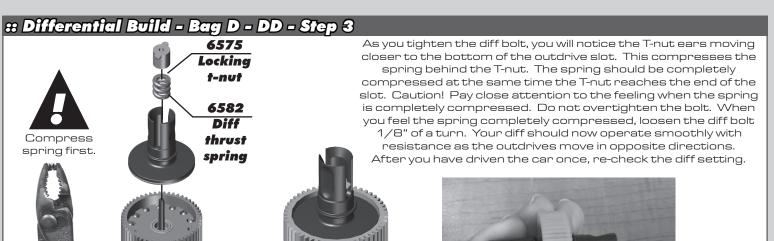




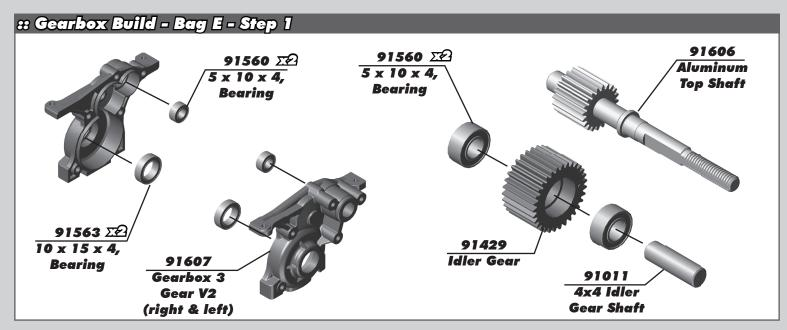


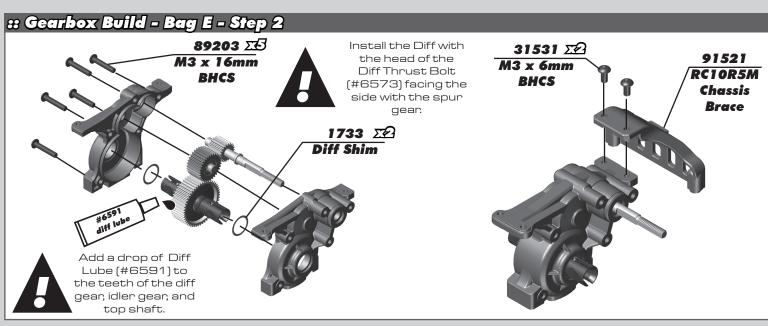


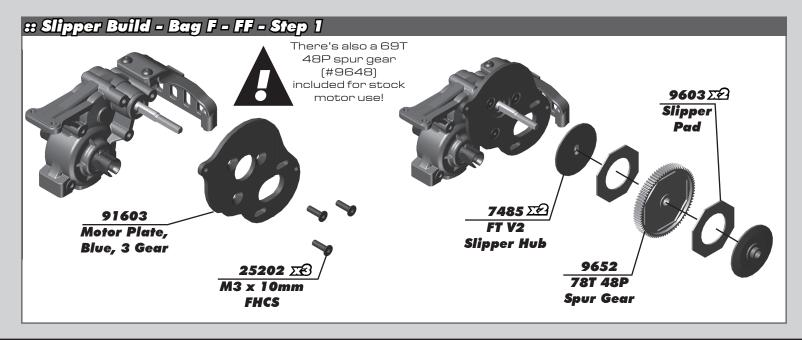


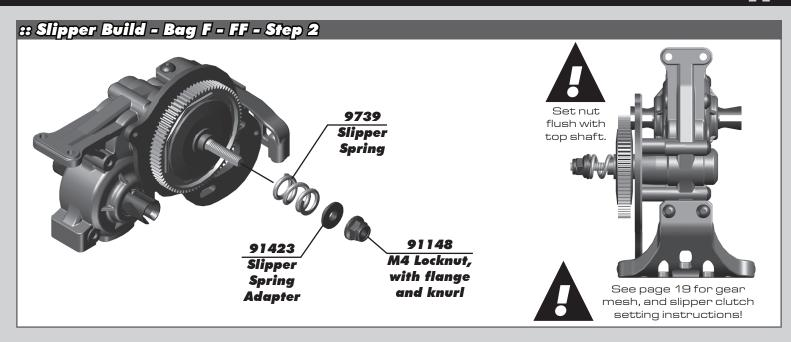


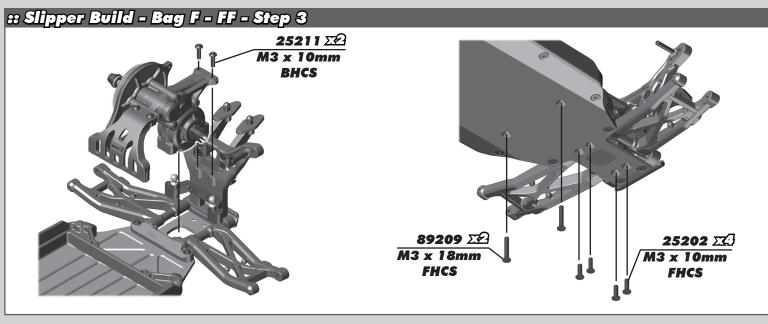
6575 Diff cover

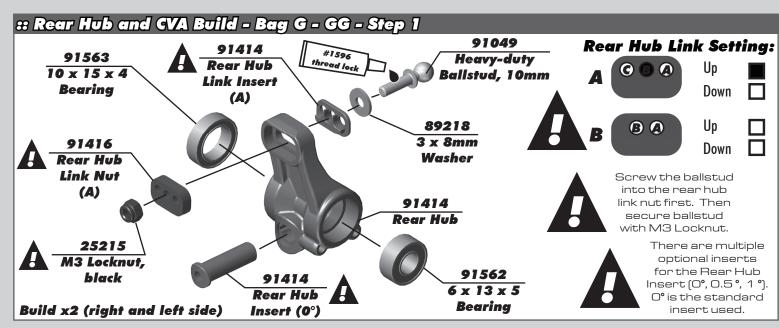


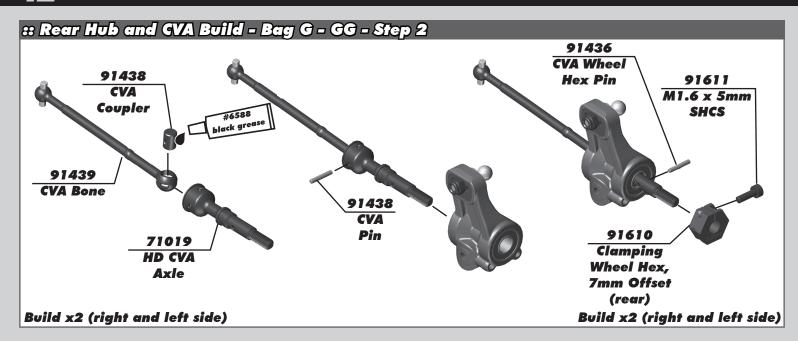




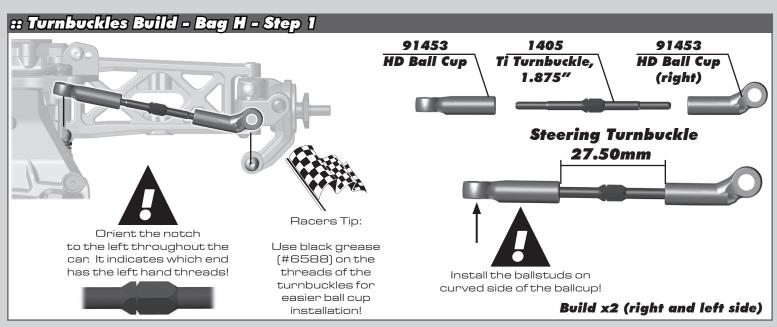


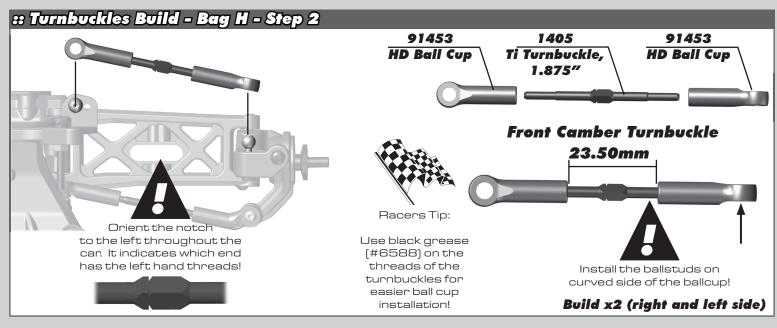


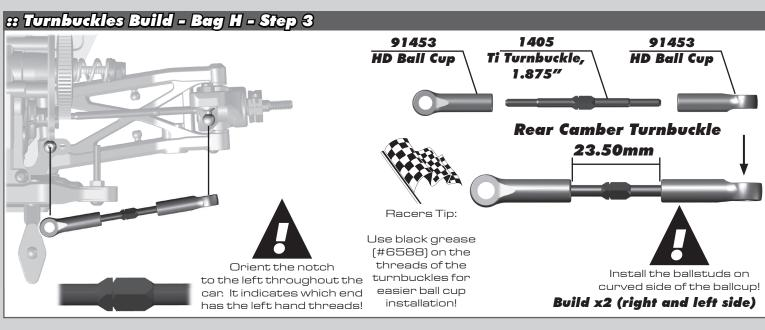


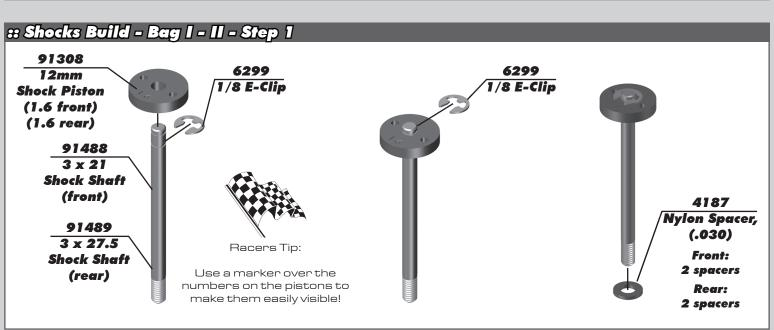


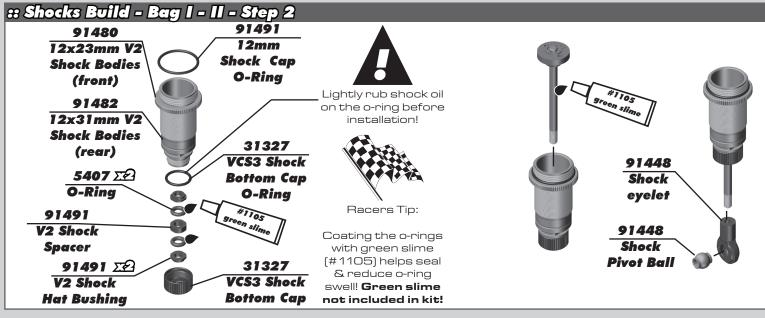


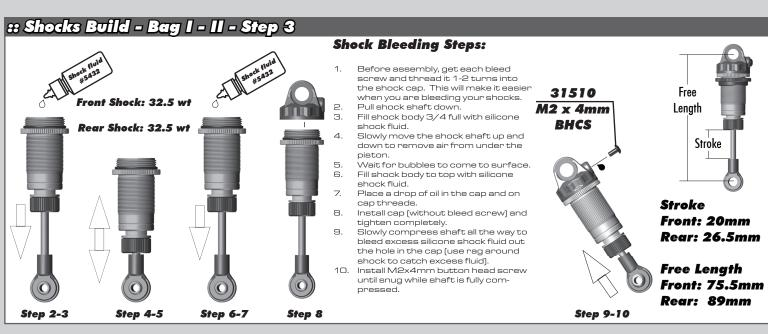


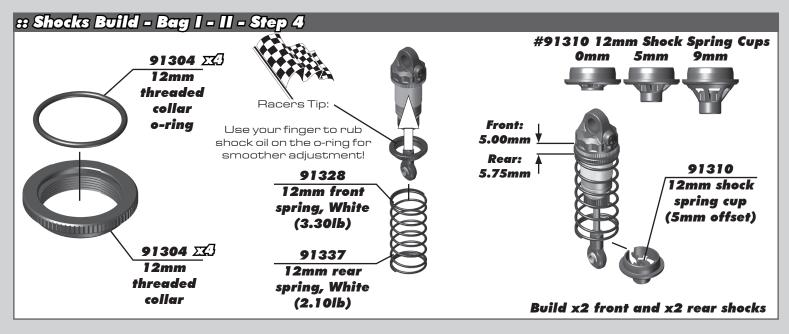


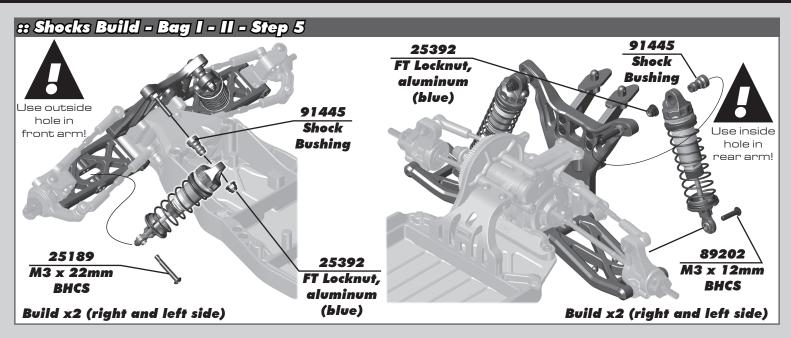





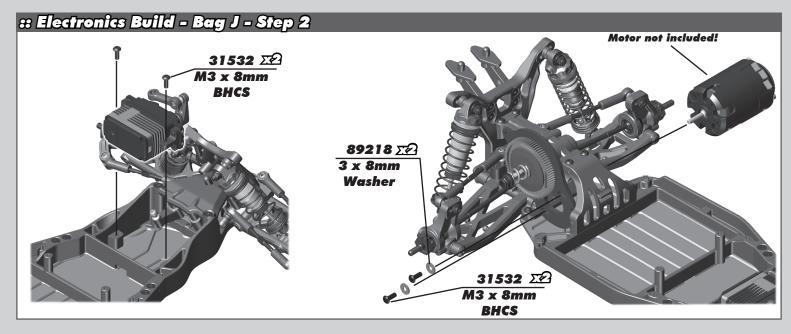


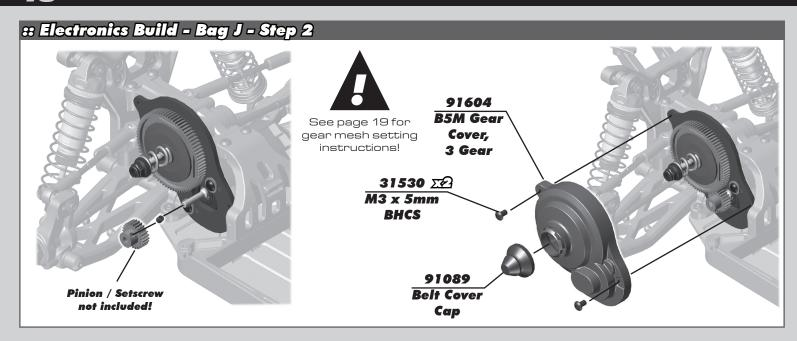


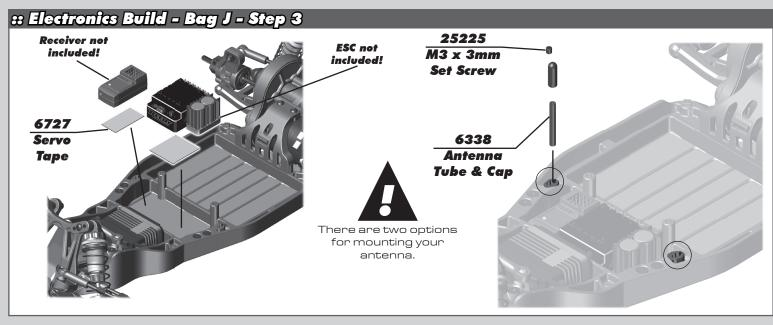


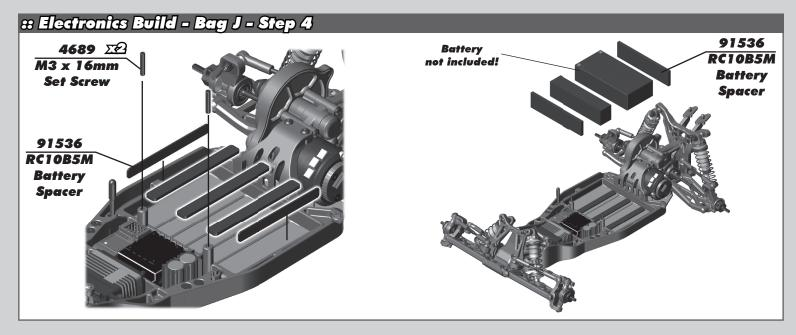


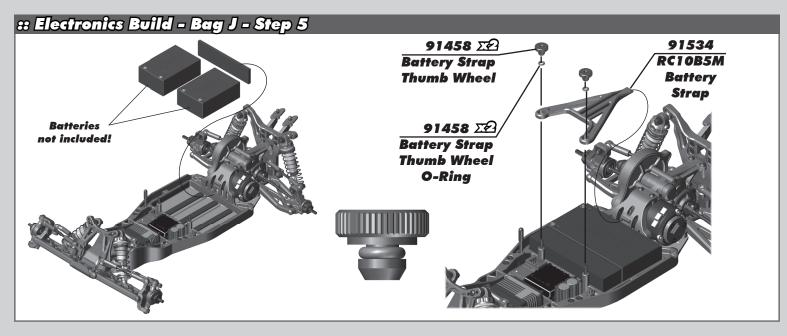




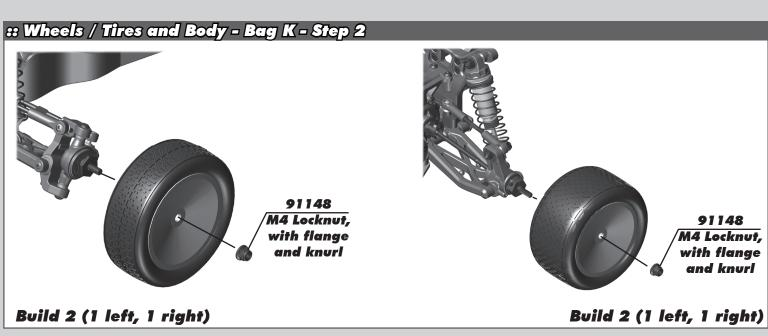


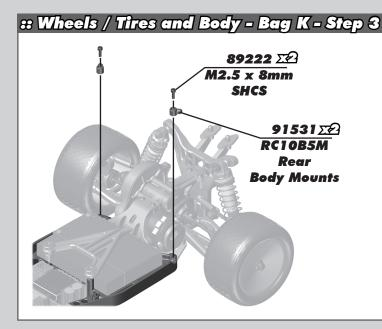






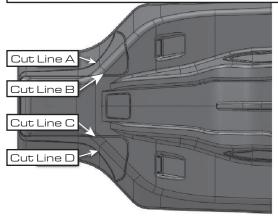


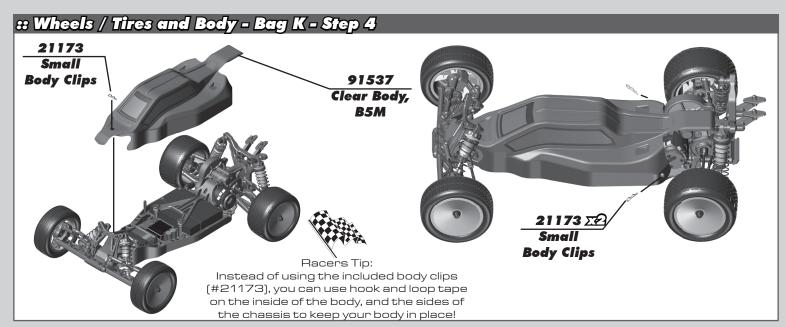


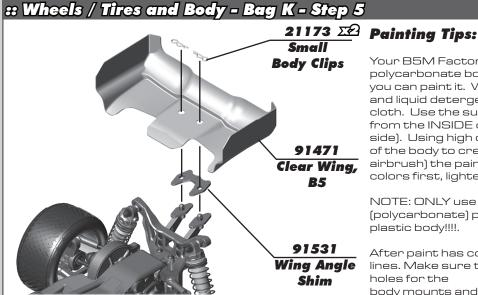


Body Trimming Options:

Option 1) Cut on lines A and C for 3 gear layout. Option 2) Cut on lines B and D for 4 gear layout. Option 3) Cut on lines B and C for universal layout.







Your B5M Factory Lite Team Kit comes with a clear polycarbonate body. You will need to prep the body before you can paint it. Wash the inside thoroughly with warm water and liquid detergent. Dry the body using a clean, soft, lint-free cloth. Use the supplied window masks to cover the windows from the INSIDE of the body (RC cars get painted from the inside). Using high quality masking tape, apply tape to the inside of the body to create a design. Spray (use either rattle can or airbrush) the paint on the inside of the body (prefferably dark colors first, lighter colors last).

NOTE: ONLY use paint that is recommended for use with (polycarbonate) plastics. If you do not, you can destroy the plastic body!!!!.

After paint has completely dried, cut the body along the trim lines. Make sure to drill or use a body reamer to make the holes for the

body mounts and antenna!

:: Tuning Tips

Tips for Beginners:

Before making any changes to the standard setup, make sure you can get around the track without crashing. Changes to your vehicle will not be beneficial if you can't stay on the track. Your goal is consistent laps.

Once you can get around the track consistently, start tuning your vehicle. Make only ONE adjustment at a time, testing it before making another change. If the result of your adjustment is a faster lap, mark the change on the included setup sheet (make additional copies of the sheet before writing on it). If your adjustment results in a slower lap, revert back to the previous setup and try another change.

When you are satisfied with your vehicle, fill in the setup sheet thoroughly and file it away. Use this as a guide for future track days or conditions. Peridically check all moving suspension parts. Suspension components must be kept clean and move freely without binding to prevent poor and/or inconsistent handling.


Motor Gearing:

Proper motor gearing will result in maximum performance and run time while reducing the chance of overheating and premature motor failure. The gear ratio chart lists recommended **starting gear ratios** for the most widely used motor types. Gear ratios will vary depending upon motor brand, wind, and electronic speed control. Consult your motor and electronic speed control manufacturers for more information.

Team Associated is not responsible for motor damage due to improper gearing.

B5M FL Gear Ratio Chart (Internal Gear Ratio 2.60:1)			
Motor	Pinion	Spur	Final Drive Ratio
17.5 Reedy Sonic Brushless 13.5 Reedy Sonic Brushless 10.5 Reedy Sonic Brushless 9.5 Reedy Sonic Brushless 8.5 Reedy Sonic Brushless 7.5 Reedy Sonic Brushless 6.5 Reedy Sonic Brushless 3300kV Brushless 3900kV Brushless	31 30 24 23 22 21 20 21 21	69 75 78 78 78 78 78 81 81	5.79:1 6.50:1 8.45:1 8.82:1 9.22:1 9.65:1 10.14:1 10.03:1 11.08:1
6100kV Brushless	18	81	11.70:1

^{*} These gearings are for use with advanced timing speed control settings!



Set The Gear Mesh:

You should be able to rock the spur gear back and forth in the teeth of the pinion gear without making the pinion gear move. If the spur gear mesh is tight, then loosen the #31532 screws and move the motor away, then try again. A gear mesh that is too tight or too loose will reduce power and damage the gear teeth.


Slipper Clutch:

The assembly instructions give you a base setting for your clutch. Turn the nut on the shaft so that the end of the top shaft is even with the outside of the nut. At the track, tighten or loosen the nut in 1/8 turn increments until you hear a faint slipping sound for 1-2 feet on takeoffs. Another popular way to set the clutch is to hold both rear tires firmly in place and apply short bursts of throttle. If the clutch is properly set, the front tires should lift slightly up off the surface.

Ride Height:

Ride height is the distance from the ground to the bottom of the chassis. The standard front ride height setting is with the front arms level (reffered to as "arms level") or 24mm (Ride Height Gauge #1449). Check the ride height by lifting up the entire car about 8-12 inches off the bench and drop it. After the suspension "settles" into place, measure ride height (Ride Height Gauge #1449). Raise or lower the shock collars as necessary so that the left & right arms appear to be level.

The rear ride height setting you should use most often is with the outdrive, driveshaft, and axles all on the same imaginary horizontal line (reffered to as "bones level") or 24mm (Ride Height Gauge#1449). Check the ride height by lifting up the entire car about 8-12 inches off the bench and drop it. After the suspension "settles" into place, measure ride height (Ride Height Gauge #1449). Raise or lower the shock collars as necessary so that the left & right driveshafts appear to be level.



*Front arms inner and outer hinge pins should be in a imaginary horizontal line when ride height is set






*CVA bones should be in a straight line when ride height is set at "CVA bones level"

:: Tuning Tips (cont.)

Wheelbase Adjustment:

You have three options for rear hub spacing, Forward, Middle, & Back. The kit setting of Middle is the most neutral, and will be used most often. For improved handling in bumps or rhythm sections, try moving the hubs to the Back position. This can also make the car handle better in 180° turns.



Spacers to the rear will place hubs forward, shortening the wheelbase

Front Camber:

Camber describes the angle at which the tire and wheel rides when looked at from the front. Negative camber means that the tire leans inward at the top. A good starting camber setting is -1°. Positive camber, where the top of the tire is leaning out, is not recommended. Optional #1719 camber gauge can be used to more accurately set camber.



*Testing camber with camber gauge

Rear Camber:

Camber describes the angle at which the tire and wheel rides when looked at from the back. Negative camber means that the tire leans inward at the top. A good starting camber setting is -1°. Adding a small amount of positive camber, where the top of the tire is leaning out, will tend to improve straight-line acceleration on loose tracks. Optional #1719 camber gauge can be used to more accurately set camber.

Front Camber Links:

Changing the length of the camber link is considered a bigger step than adjusting the ball end height on the tower. Shortening the camber link (or lowering the ball end) will give the front end less roll and quicken steering response. Lengthening the camber link (or raising the ball end) will give the front more roll and slower steering response. Longer camber links are typically used on high grip tracks and shorter links tend to work better on medium-grip loose tracks.



*Raise or lower the

Haise or lower the ball end by adding or subtracting washers here

Rear Camber Link:

Changing the length of the camber link is considered a bigger step than adjusting the ball end height on the rear chassis brace. Shortening the camber link (or lowering the ball end) will give the rear end less roll and the car will tend to accelerate or "square up" better. Lengthening the camber link (or raising the ball end) will give the rear more roll and more cornering grip. Longer camber links are typically used on high grip tracks, while shorter links tend to work better on medium grip loose tracks. The kit setting is the best compromise of cornering grip and acceleration.



*Raise or lower the ball end by adding or subtracting washers here

Kickup:

Kickup is the angle the front suspension arm mounts at where the front of the arm is higher than the rear. The standard kickup angle for the B5M is 25°, and is most common. If more corner entry steering is desired, try the included 30° front bulkhead. It is important to adjust the bumpsteer to match the kickup angle adjustment. Refer to the chart below for some common settings:

Kickup Angle	Less Agressive Bumpsteer Shims	Standard Bumpsteer Shims	More Agressive Bumpsteer Shims
25 °	1 mm	Omm	N/A
30 °	3mm	2mm	1 mm

Caster:

Caster describes the angle of the kingpin as it leans toward the rear of the vehicle. Positive caster means the kingpin leans rearward at the top. The B5M includes two inserts to adjust caster angle at the caster block, 0° and $+5^{\circ}$. The total caster angle is the sum of the kick-up angle and the caster block angle. Standard total caster angle for the B5 is 30° , with 25° kick-up and 5° caster block angle. For less entry steering and more exit steering, try 0° caster block angle.

:: Tuning Tips

Trailing Axle:

Trailing axle is the distance from the king pin to the axle that "trails" behind the pin. The B5M includes inserts to allow adjustments for trailing axle to three positions: 4mm (standard), 3mm, and 2mm. The standard setup uses 4mm trailing axle for the most stable handling. For more corner entry steering, try the 3mm trailing axle option. It is important to adjust the ackermann and wheelbase settings to match the trailing axle adjustment. refer to the chart below for some common settings:


Trailing Axle Position	# of Shims on Rack for Less Ackermann	# of Shims on Rack for Std. Ackermann	# of Shims on Rack for More Ackermann	Rear Caster Block Wheelbase Shim
4mm	3mm	2mm	1 mm	2mm (forward)
Зтт	2mm	1 mm	Omm	1 mm (middle)
2mm	1 mm	Omm	N/A	Omm (back)

Ackermann:


Ackermann is the angle difference between the front wheels when they are turned to steer the car. For minimal tire slip, it is standard for the inside wheel to steer to a greater angle than the outside wheel. The B5M allows ackermann adjustments by changing the washer thickness used behind the steering rack ballstuds. The kit setup uses 2mm washers and is most common for racing conditions. If corner entry steering is too aggressive, try increasing the ackermann by removing shims from behind the steering rack ballstuds. Increasing the ackermann will increase the angle difference of the front wheels when steered, resulting in a more stable car on corner entry.

Anti-Roll Bars:

The optional #91535 rear anti-roll bar kit (also called the "swaybar") allows you to add roll resistance to the rear end with minimal effect on handling over bumps and jumps. It is an especially helpful tuning item on high-grip tracks (try the gold bar). The silver and black anti-roll bars are typically used on medium-grip loose tracks.



# Ball	Differential	
1733	Diff Shims	8
6573	Diff Thrust Washer & Bolt	2
6574	Precision Diff Thrust Balls, 5/64"	6
6575	Locking T-Nut, Diff Thrust Bolt, & Cover	1
6581	3/32" Carbide Diff Balls	12
6582	Diff Thrust Spring	7
7666	Diff Drive Rings, 2.60:1	2
7677	Ball Diff Rebuild Kit	1
31400	Bearing, 5 x 8mm	2
91419	Diff Gear, B5	1
91420	Ball Diff Outdrive, B5	1 ea.
91421	Ball Diff Kit, B5	1

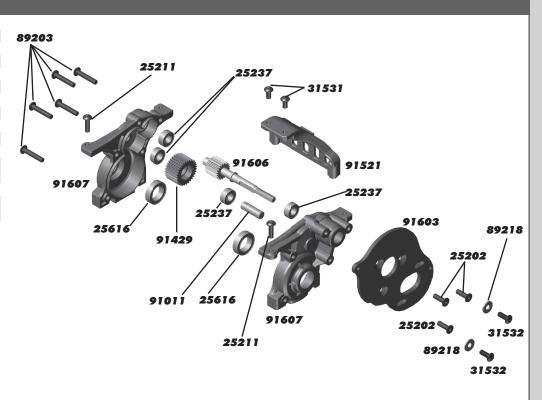


:: Shock Springs	
91325 12MM Front SPRING BRN 2.85	Pr.
91326 12MM Front SPRING BLK 3.00	Pr.
91327 12MM Front SPRING GRN 3.15	Pr.
91328 12MM Front SPRING WHT 3.30 - Kit	Pr.
91329 12MM Front SPRING GRY 3.45	Pr.
91330 12MM Front SPRING BLU 3.60	Pr.
91331 12MM Front SPRING YLW 3.75	Pr. C
91332 12MM Front SPRING RED 3.90	Pr.
91333 12MM Front SPRING ORN 4.05	Pr.
91334 12MM Front SPRING PRL 4.20	Pr.
91335 12MM Rear SPRING BLK 1.90	Pr.
91336 12MM Rear SPRING GRN 2.00	Pr.
91337 12MM Rear SPRING WHT 2.10 - Kit	Pr.
91338 12MM Rear SPRING GRY 2.20	Pr.
91339 12MM Rear SPRING BLU 2.30	Pr.
91340 12MM Rear SPRING YLW 2.40	Pr.
91341 12mm Big Bore Front Soft Spring Kit	
91342 12mm Big Bore Front Medium Spring Kit	1
91343 12mm Big Bore Front Hard Spring Kit	1
91344 12mm Big Bore Rear Soft Spring Kit	1
91345 12mm Big Bore Rear Medium Spring Kit	1

# Sho	ck Fluid	
5420	10 Weight Silicone Shock Fluid 2a	z.
5421	20 Weight Silicone Shock Fluid 20	Z.
5422	30 Weight Silicone Shock Fluid 20	Z.
5423	40 Weight Silicone Shock Fluid 2d	Z.
5424	22.5 Weight Silicone Shock Fluid 2a	Z.
5425	80 Weight Silicone Shock Fluid 2d	Z.
5426	27.5 Weight Silicone Shock Fluid 2a	Z.
5427	15 Weight Silicone Shock Fluid 2a	Z.
5428	25 Weight Silicone Shock Fluid 20	Z.
5429	35 Weight Silicone Shock Fluid 2a	Z.
5430	45 Weight Silicone Shock Fluid 2a	Z.
5431	55 Weight Silicone Shock Fluid 2a	Z.
5432	32.5 Weight Silicone Shock Fluid 2a	Z.
5433	37.5 Weight Silicone Shock Fluid 2a	Z.
5434	42.5 Weight Silicone Shock Fluid 2a	Z.
5435	50 Weight Silicone Shock Fluid 2a	Z.
5436	60 Weight Silicone Shock Fluid 20	z.
5437	70 Weight Silicone Shock Fluid 2a	Z.
5438	47.5 Weight Silicone Shock Fluid 2a	Z.



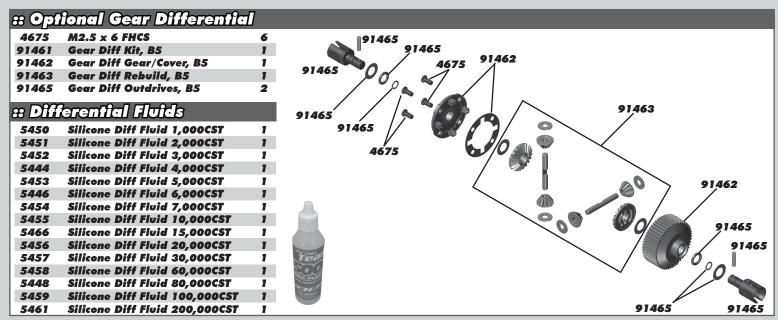
nsmission	
M3 x 10mm FHCS	20
M3 x 10mm BHCS	20
Bearing, 5 x 10 x 4	2
Bearing, 10 x 15 x 4	2
M3 x 6mm BHCS	6
M3 x 8mm BHCS	6
M3 x 16mm BHC	10
3 x 8mm Washer	10
4x4 Idler Gear Shaft	1
Idler Gears, B5	2
RC10B5M Chassis Brace	1
Motor Plate, Blue, (3 Gear)	1
FT Alum. Top Shaft V2	1
RC10B5M Gearbox, (3 Gear)	1 ea.
	M3 x 10mm BHCS Bearing, 5 x 10 x 4 Bearing, 10 x 15 x 4 M3 x 6mm BHCS M3 x 8mm BHCS M3 x 16mm BHC 3 x 8mm Washer 4x4 Idler Gear Shaft Idler Gears, B5 RC10B5M Chassis Brace Motor Plate, Blue, (3 Gear) FT Alum. Top Shaft V2 RC10B5M Gearbox,




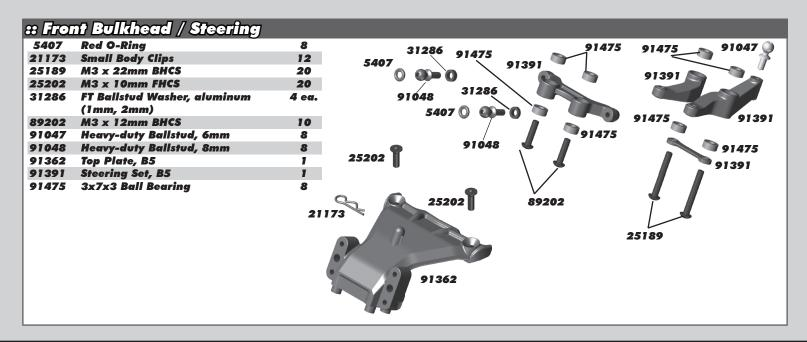
~~~	CT - T	
	per Clutch	
7485	FT V2 Slipper Hubs	2
9603	Slipper Pad	2
9648	69T 48P Spur Gear (Kit)	1
9649	72T 48P Spur Gear	1
9650	75T 48P Spur Gear	1
9651	81T 48P Spur Gear	1
9652	78T 48P Spur Gear (Kit)	1
9653	84T 48P Spur Gear	1
9739	Slipper Spring	1
31530	M3 x 5 BHCS	6
91089	4X4 Belt Cover Cap	2
91148	M4 Locknut, w/flange and knurl	4
91175	FT VTS Slipper Conversion	1
91176	VTS Slipper Housing	1
91177	VTS Slipper Pads	2
91178	VTS Slipper Plate	1
91179	FT VTS Slipper Hub, outer	1
91423	Slipper Spring Adapter	2
91605	Gear Cover (Black), 3 Gear	1



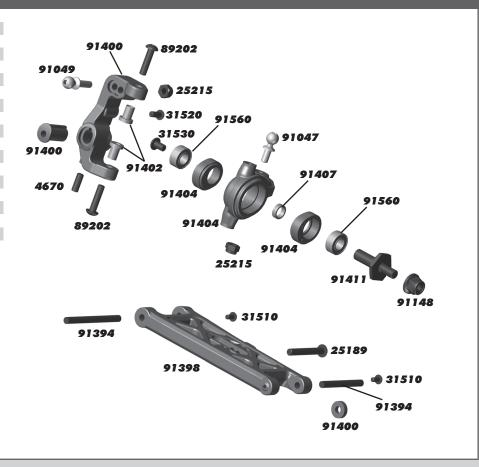
# Pîr	nion Gears				
8253	16T 48P Pinion Gear	1	<b>30T 48P Pinion Gear</b>	1	
8254	17T 48P Pinion Gear	1	31T 48P Pinion Gear	1	
8255	18T 48P Pinion Gear	1	32T 48P Pinion Gear	1	
8256	19T 48P Pinion Gear	1	33T 48P Pinion Gear	1	
8257	20T 48P Pinion Gear	1	34T 48P Pinion Gear	1	
8258	21T 48P Pinion Gear	1	35T 48P Pinion Gear	1	
8259	22T 48P Pinion Gear	1			
8260	23T 48P Pinion Gear	7			
8261	24T 48P Pinion Gear	1			
8262	25T 48P Pinion Gear	1			
8263	26T 48P Pinion Gear	1			
8264	27T 48P Pinion Gear	1			
8265	28T 48P Pinion Gear	1			
8266	29T 48P Pinion Gear	1			



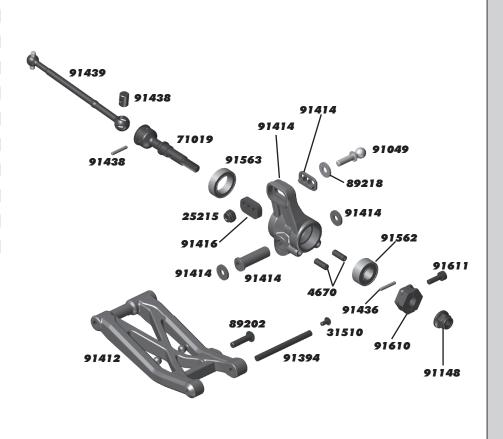


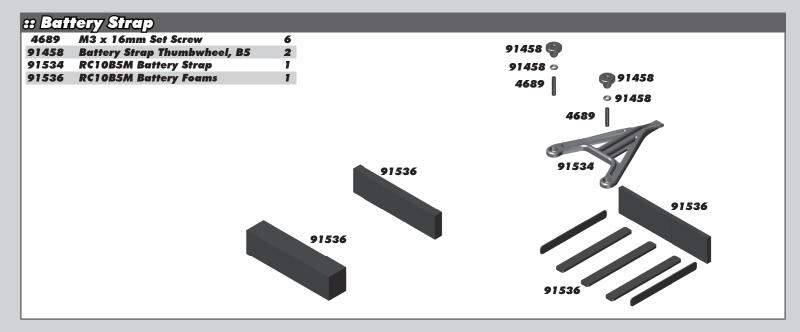


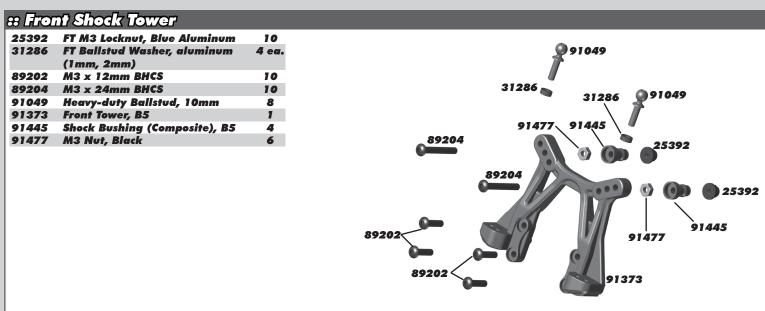
#### :: Front Arm M3 x 8mm Set Screw 4670 6 25189 M3 x 22mm BHCS 20 25215 M3 Locknut, Black 20 31510 M2 x 4mm BHCS 6 31520 M2.5 x 6mm BHC 6 31530 6 M3 x 5mm BHCS 89202 M3 x 12mm BHCS 10 91047 Heavy-duty Ballstud, 6mm 8 91049 Heavy-duty Ballstud, 10mm 8 91148 M4 Locknut, with flange and knurl 8 91394 Hinge Pin Set, B5 1 91398 RC10B5 Front Arms, Flat Pr. 91400 Caster Block, B5 Pr. 91402 Caster Block Bushing, B5 4 91404 Steering Block, B5 Pr. 91407 Front Axle Crush Tubes, B5 2 Aluminum Front Axles, B5 91411 2 91560 FT Bearing, $5 \times 10 \times 4$ 4

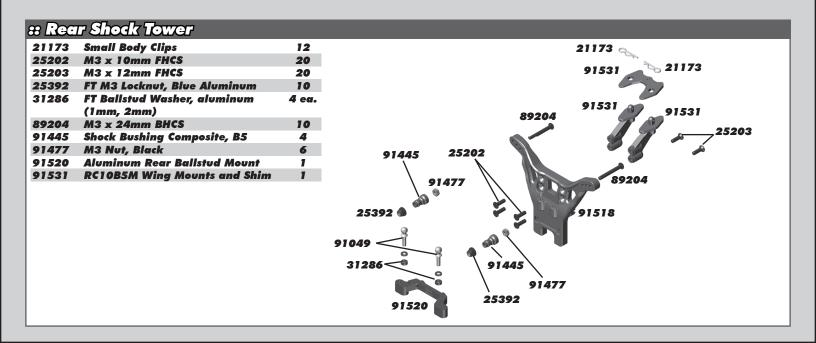


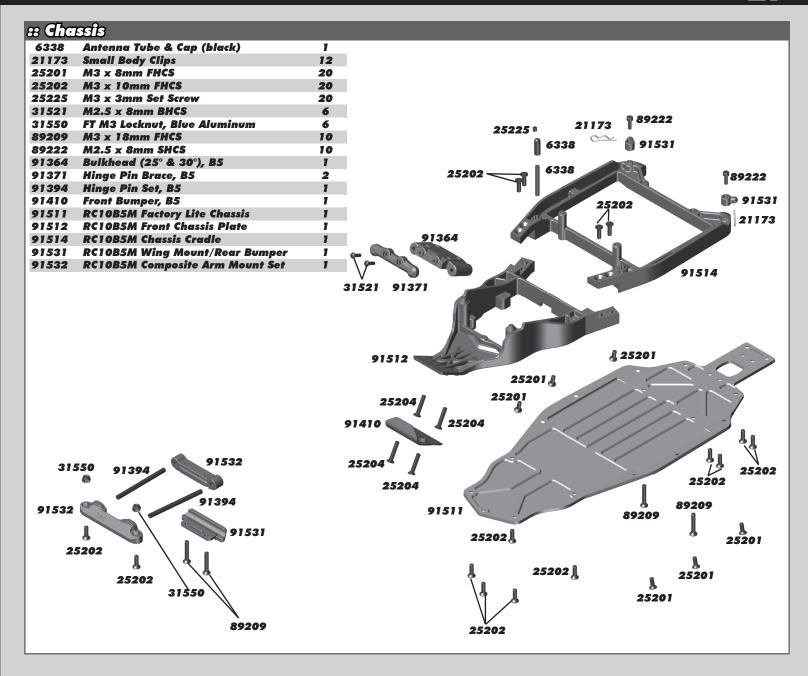
# Rea	r Arm	
4670	M3 x 8mm Set Screw	6
25215	M3 Locknut, Black	20
31510	M2 x 4mm BHCS	6
71019	HD CVA Axle	2
89202	M3 x 12mm BHCS	10
89218	Washer, 3 X 8mm	10
91049	Heavy-duty Ballstud, 10mm	8
91148	M4 Locknut, with flange and knurl	8
91394	Hinge Pin Set, B5	1
91412	Rear Arms	Pr.
91414	Rear Hubs, B5	Pr.
91416	Rear Hub Link Nut Set, B5	1
91436	,,	4
91438	CVA Rebuild Kit, B5	1
91439	CVA Bone, B5	1
91562	FT Bearing, 10 x 15 x 4	4
91563	FT Bearing, 6 x 13 x 5	4
91610	Clamping Wheel Hex, 7mm	2
91611	M1.6 x 8mm SHCS	4
91612	HD CVA Kit	2

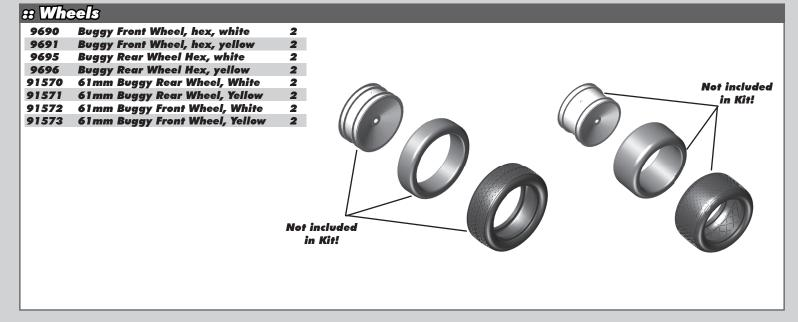












1202   Ti Turnbuckle, Set, BA/BS	oo Fran	tory Toam and Ontion Parts	
1406   FT 71 Turnbuckle, 2.00" (blue)			
1409   FT Ti Turnbuckle, I" (swey ber) (blue)   Pr.     1734   FT Blue Body Clip, Along, 6 short   10     1735   FT Blue Body Clip, Iong			
1734 FT Blue Body Clip, 4 long, 6 short   10   1735 FT Blue Body Clip, short   6   17455 Vented V2 Slipper Hubs   2   131286 FT Ballist Washer, aluminum (1mm, 2mm)   4 ea.   191175 FT VTS Slipper Housing   1   191177 VTS Slipper Housing   1   191177 VTS Slipper Housing   1   191178 FT VTS Slipper Housing   1   191179 FT VTS Slipper Housing   1   191179 FT VTS Slipper Hub, outer   1   191363 Top Plate (HARD), BS   1   191364 Brass Bulkhead, 23 degree   1   191375 Front Tower (HARD), BS   1   191374 Front Tower (HARD), BS   1   191375 Front Tower (HARD), BS   1   191376 Chassis Brace (HARD), BS   1   191378 Chassis Brace (HARD), BS   1   191383 Arm Mount Insert Set (C), BS   1   191392 Aluminum Front Pin Brace, BS   1   191392 Aluminum Steering Set, BS   1   191401 Caster Block (BARD), BS   1   191402 Caster Block Bushing (Offset - long/short), BS   2   191403 Caster Block Bushing (Offset - long/short), BS   2   191404 Caster Block Bushing (Offset - long/short), BS   2   191405 Steering Block (HARD), BS   Pr.   191406 Front Axle (Clamp Hox), BS - Req. #91409   2   191413 Rear Arms (HARD), BS w/inserts   Pr.   19143 Foar Hubs (MARD), BS w/inserts   Pr.   191446 Shock Bushing Ball, BS - Req. #91408   2   191415 Rear Hubs (MARD), BS w/inserts   Pr.   191426 Gear Cover (Req. 91546 or 91547, 91552)   1   191437 Shock Bushing Ball, BS - Req. #91446   4   191450 12mm V2 Bloeder Gasket/Screw   1   191447 Shock Bushing Ball, BS - Req. #91446   4   191451 Rear Harms (HARD), BS w/inserts   Pr.   191452 Rear Hubs (Hard)   1   191513 RC10BSM Front Chassis Plate (HARD)   1   191514 RC10BSM Front Tower (HARD)   1   191515 RC10BSM Front Tower (HARD)   1   191517 RC10BSM Front Tower (HARD)   1   191518 RC10BSM Aluminum Arm Mount C   1   191529 RC10BSM Brass Arm Mount (D)   1   191529 RC			
1735 FF Blue Body Clip, Jong			
2	1735		4
31286 FF Ballstud Washer, aluminum (1mm, 2mm)   4 ea.   91175 FT VTS Slipper Conversion   1   91177 VTS Slipper Housing   1   91177 VTS Slipper Pads   2   91178 VTS Slipper Pads   2   91178 VTS Slipper Pads   1   91179 FT VTS Slipper Pads   1   91193 To Plate (HARD), BS   1   91363 Top Plate (HARD), BS   1   91364 Brass Bulkhead, 25 degree   1   91365 Brass Bulkhead, 25 degree   1   91374 Front Tower (HARD), BS   1   91374 Front Tower (HARD), BS   1   91375 Chassis Brace (HARD), BS   1   91376 Chassis Brace (HARD), BS   1   91378 Chassis Brace (HARD), BS   1   91378 Chassis Brace (HARD), BS   1   91383 Arm Mount Inserts Sot (C), BS   1   91393 Arm Mount Insert (D), BS   1   91393 Front Arms (HARD), BS   1   91393 Front Arms (HARD), BS   7   91401 Caster Block (HARD), BS w/inserts   Pr.   91403 Caster Block (HARD), BS w/inserts   Pr.   91404 Caster Block (HARD), BS - Req. #91409   2   91405 Steering Block (HARD), BS - Req. #91409   2   91408 Front Axle (Clamp Mex), BS - Req. #91409   2   91413 Rear Arms (HARD), BS w/inserts   Pr.   91405 Gear Cover (Req. 91346 or 91547, 91552)   1   91446 Shock Bushing Ball, BS - Req. #91447   4   91450 12mm V2 Aluminum Shock Cap   2   (2 screws, 2 bleeder gaskets, and 2 o-rings)   91492 12mm V2 Bleeder Gasket/Screw   1   91513 RC10BSM Front Chassis Pate (HARD)   1   91515 RC10BSM Chassis Cradle (HARD)   1   91515 RC10BSM Rear Ball Stud Mount, Aluminum   1   91520 RC10BSM Rear Sall Stud Mount, Aluminum   1   91521 RC10BSM Rear Sall Stud Mount, Description   1   91522 RC10BSM Brass Arm Mount (C)   1   91523 RC10BSM Brass Arm Mount (D)   1   91524 RC10BSM Brass Arm Mount (D)   1   91525 RC10BSM Brass Arm Mount (D)   7   91526 RC10BSM Brass Arm Mount (D)   7   91527 RC10BSM Front Tower (HARD)   Pr.   91528 RC10BSM Brass Arm Mount (D)   7   91529 RC10BSM Brass Arm Mount (D)   7   91520 RC10BSM Front Arm (HARD)   Pr.   91521 RC10BSM Brass Arm Mount (D)   7   91522 RC10BSM Brass Arm Mount (D)   7   91523 RC10BSM Brass Arm Mount (D)   7   91524 RC10BSM Brass Arm Mount (D)   7   91525	1736	, 1:	6
91175 FT VTS Slipper Housing 91176 VTS Slipper Housing 91177 VTS Slipper Plate 91178 VTS Slipper Plate 91179 VTS Slipper Plate 91179 FT VTS Slipper Hub, outer 91363 Top Plate (HARD), BS 91365 Brass Bulkhead, 25 degree 91366 Brass Bulkhead, 25 degree 91372 Aluminum Front Pin Brace, BS 91376 Rear Tower (HARD), BS 91385 Arm Mount Inserts Set (C), BS 91385 Arm Mount Insert (D), BS 91392 Aluminum Steering Set, BS 91399 Front Arms (HARD), BS 91401 Caster Block (HARD), BS 91402 Caster Block (HARD), BS 91403 Caster Block (HARD), BS 91404 Steering Block (HARD), BS 91405 Steering Block (HARD), BS 91406 Front Axle (Clamp Hex), BS - Req. #91409 91409 Clamping Hox (Front), BS - Req. #91409 91409 Clamping Hox (Front), BS - Req. #91409 91409 Clamping Hox (Front), BS - Req. #91408 91413 Rear Arms (HARD), BS winserts Pr. 91435 Rear Hubs (HARD), BS winserts Pr. 91436 Sear Cover (Req. 91546 or 91547, 91552) 91446 Shock Bushing (Aluminum), BS - Req. #91447 4 Shock Bushing Ball, BS - Req. #91446 91450 12mm V2 Aluminum Shock Cap (2 screws, 2 bleeder gaskets, and 2 o-rings) 91492 12mm V2 Bloeder Gaskets, and 2 o-rings) 91513 RC10BSM Front Tower (HARD) 91513 RC10BSM Front Tower (HARD) 91515 RC10BSM Front Tower (HARD) 91517 RC10BSM Front Tower (HARD) 91518 RC10BSM Aluminum Arm Mount C 91524 RC10BSM Aluminum Arm Mount C 91525 RC10BSM Brass Arm Mount (C) 91524 RC10BSM Brass Arm Mount (C) 91525 RC10BSM Brass Arm Mount (C) 91526 RC10BSM Brass Arm Mount (D) 91527 RC10BSM Brass Arm Mount (D) 91528 RC10BSM Brass Arm Mount (D) 91529 RC10BSM Brass Arm Mount (C) 91524 RC10BSM Brass Arm Mount (C) 91525 RC10BSM Brass Arm Mount (C) 91526 RC10BSM Brass Arm Mount (C) 91527 RC10BSM Front Tower (HARD) 91528 RC10BSM Brass Arm Mount (C) 91529 RC10BSM Brass Arm Mount (C) 91520 RC10BSM Brass Arm Mount (C) 91521 RC10BSM Front Tower (HARD) 91522 RC10BSM Front Arm (HARD) 91523 RC10BSM Aluminum Rear Hubs (Blue) 91530 RC10B			
91176 VTS Slipper Housing 91177 VTS Slipper Plate 91179 FT VTS Slipper Plate 91179 FT VTS Slipper Plate 91179 FT VTS Slipper Plate 91130 Top Plate (HARD), BS 91365 Brass Bulkhead, 25 degree 91366 Brass Bulkhead, 30 degree 91372 Aluminum Front Pin Brace, BS 91374 Front Tower (HARD), BS 91375 Rear Tower (HARD), BS 91375 Rear Tower (HARD), BS 91376 Chassis Brace (HARD), BS 91378 Chassis Brace (HARD), BS 91389 Arm Mount Inserts Ct (C), BS 91389 Arm Mount Inserts Ct (C), BS 91399 Front Arms (HARD), BS 91401 Caster Block (HARD), BS winserts 91402 Caster Block (HARD), BS winserts 91403 Steering Block (HARD), BS winserts 91404 Caster Block (HARD), BS 91405 Steering Block (HARD), BS - Req. #91409 91405 Steering Block (HARD), BS - Req. #91409 91413 Rear Arms (HARD), BS - Req. #91408 91413 Rear Hubs (HARD), BS winserts 91415 Rear Hubs (HARD), BS winserts 91415 Rear Hubs (HARD), BS winserts 91415 Rear Hubs (HARD), BS winserts 91416 Shock Bushing (Aluminum), BS - Req. #91447 4 Shock Bushing (Aluminum), BS - Req. #91447 4 Shock Bushing Ball, BS - Req. #91446 4 91450 12mm V2 Aluminum Shock Cap (2 csrews, 2 bleeder gaskets, and 2 o-rings) 91492 12mm V2 Aluminum Shock Cap (2 csrews, 2 bleeder gaskets, and 2 o-rings) 91493 FT Low Friction X-Rings 91493 FT Low Friction X-Rings 91494 RT (1085M Front Chassis Plate (HARD) 91513 RC1085M Chassis Cradle (HARD) 91519 RC1085M Rear Ball Stud Mount, Aluminum 191519 RC1085M Rear Ball Stud Mount, Aluminum 191522 RC1085M Brass Arm Mount (D) 91524 RC1085M Brass Arm Mount (D) 91525 RC1085M Brass Arm Mount (D) 91526 RC1085M Brass Arm Mount (D) 91527 RC1085M Aluminum Rear Hubs (Blue) 91538 RC1085M Front Tower (HARD) 91548 RC1085M Brass Arm Mount (D) 91529 RC1085M Conversion Kit 191540 RC1085M Front Tower (HARD) 91520 RC1085M Front Tower (HARD) 91521 RC1085M Front Tower (HARD) 91522 RC1085M Brass Arm Mount (D) 91523 RC1085M Front Tower (HARD) 91524 RC1085M Brass Arm Mount (D) 91525 RC1085M Front Tower (HARD) 91526 RC1085M Brass Arm Mount (D) 91527 RC1085M Front Tower (HARD) 91538 RC1085M Front Pat			
91177 VTS Slipper Pads 91178 VTS Slipper Plate 91179 FT VTS Slipper Nub, outer 91363 Top Plate (HARD), BS 91365 Brass Bulkhead, 25 degree 91372 Aluminum Front Pin Brace, BS 91374 Front Tower (HARD), BS 91375 Rear Tower (HARD), BS 91376 Rear Tower (HARD), BS 91376 Rear Tower (HARD), BS 91376 Rear Tower (HARD), BS 91377 Aluminum Front Pin Brace, BS 91376 Rear Tower (HARD), BS 91378 Aluminum Steeving Set, BS 91383 Arm Mount Insert (D), BS 91383 Arm Mount Insert (D), BS 91393 Arm Mount Insert (D), BS 91393 Arm Mount Insert (D), BS 91393 Front Arms (HARD), BS 91401 Caster Block (HARD), BS 91403 Caster Block Bushing (Offset - long/short), BS 91404 Caster Block (HARD), BS w/inserts 91405 Steering Block (HARD), BS - Req. #91408 91406 Steering Block (HARD), BS - Req. #91408 91407 Clamping Hox (Front), BS - Req. #91408 91408 Caster Block Bushing (Bluminum), BS - Req. #91409 91409 Clamping Hox (Front), BS - Req. #91408 91413 Rear Arms (HARD), BS 91415 Rear Hubs (HARD), BS w/inserts 91435 Gear Cover (Req. 91546 or 91547, 91552) 91446 Shock Bushing (Aluminum), BS - Req. #91447 91447 Shock Bushing (Aluminum), BS - Req. #91447 91447 Shock Bushing (Aluminum), BS - Req. #91447 91447 Shock Bushing Ball, BS - Req. #91446 4 91450 12mm V2 Aluminum Shock Cap (2 screws, 2 bleeder gaskets, and 2 o-rings) 91493 I2mm V2 Aluminum Shock Cap (2 screws, 2 bleeder gaskets, and 2 o-rings) 91493 I7 Low Friction X-Rings 91495 12mm V2 X-Ring Rebuild Kit (4 clear x rings, 2 spacers, 4 hat bushings) 91513 RC10BSM Front Chassis Plate (HARD) 91513 RC10BSM Front Tower (MARD) 91513 RC10BSM Rear Ball Stud Mount, Aluminum 191522 RC10BSM Rear Ball Stud Mount, Aluminum 191524 RC10BSM Brass Arm Mount (C) 191525 RC10BSM Rear Ball Stud Mount, Aluminum 191526 RC10BSM Rear Ball Stud Mount, Aluminum 191527 RC10BSM Front Tower (MARD) 915187 RC10BSM Front Arm (HARD) 91519 RC10BSM Brass Arm Mount (D) 91519 RC10BSM Brass Arm Mount (D) 91519 RC10BSM Brass Arm Mount (D) 91529 RC10BSM Brass Arm Mount (D) 91530 RC10BSM Brass Arm Mount (D) 91540 RC10BSM Brass Arm Mount		•••	
91178 YTS Slipper Plate 91179 FT VTS Slipper Plate 91179 FT VTS Slipper Hub, outer 91363 Top Plate (HARD), BS 91365 Brass Bulkhead, 25 degree 1 91372 Aluminum Front Pin Brace, BS 91374 Front Tower (HARD), BS 91375 Rear Tower (HARD), BS 91376 Rear Tower (HARD), BS 91377 Rear Tower (HARD), BS 91378 Chassis Brace (HARD), BS 91389 Arm Mount Inserts Ct (C), BS 91389 Arm Mount Inserts Ct (C), BS 91399 Arm Mount Rear (D), BS 91392 Aluminum Steering Set, BS 91401 Caster Block (HARD), BS w/inserts 91402 Caster Block (HARD), BS w/inserts 91403 Caster Block (HARD), BS w/inserts 91404 Caster Block (HARD), BS w/inserts 91405 Steering Block (HARD), BS - Req. #91409 91405 Clamping Hex (Front), BS - Req. #91409 91413 Rear Arms (HARD), BS w/inserts 91413 Rear Arms (HARD), BS w/inserts 91435 Gaar Cover (Req. 91546 or 91547, 91552) 91446 Shock Bushing (Aluminum), BS - Req. #91447 91447 Shock Bushing Ball, BS - Req. #91446 91450 12mm V2 Aluminum Shock Cap (2 screws, 2 bleeder Gasket/Screw 12 12mm V2 Bleeder Gasket/Screw 13 12mm V2 X-Ring Rebuild Kit (4 clear x rings, 2 spacers, 4 hat bushings) 91513 RC10BSM Front Chassis Plate (HARD) 91519 RC10BSM Front Tower (HARD) 91519 RC10BSM Front Tower (HARD) 91519 RC10BSM Rear Ball Stud Mount, Aluminum 191522 RC10BSM Rear Ball Stud Mount, Aluminum 191524 RC10BSM Rear Ball Stud Mount (D) 91515 RC10BSM Rear Ball Stud Mount (D) 91520 RC10BSM Rear Ball Stud Mount (D) 91521 RC10BSM Rear Ball Stud Mount (D) 91522 RC10BSM Rear Ball Stud Mount (D) 91523 RC10BSM Rear Ball Stud Mount (D) 91524 RC10BSM Rear Ball Stud Mount (D) 91525 RC10BSM Rown Ball Stud Mount (D) 91526 RC10BSM Rear Ball Stud Mount (D) 91527 RC10BSM Rear Ball Stud Mount (D) 91528 RC10BSM Rear Arm (HARD) 91529 RC10BSM Rown Ball Stud Mount (D) 91529 RC10BSM Rear Arm (Balb) 91530 RC10BSM Pront Owner Rear Hubs (Black) 91531 RC10BSM Front Owner Rear Hubs (Black) 91532 RC10BSM Rallied Motor Plate, Black 1 (Req. 91435, 91552)		71 9	
91179 FT VTS Slipper Hub, outer 91363 Top Plate (HARD), BS 91365 Brass Bulkhead, 25 degree 11 91376 Brass Bulkhead, 30 degree 11 91377 Front Tower (HARD), BS 11 91377 Front Tower (HARD), BS 11 91378 Chassis Brace (HARD), BS 11 91378 Arm Mount Insert (D), BS 11 91385 Arm Mount Insert (D), BS 11 91389 Arm Mount Insert (D), BS 11 91399 Front Arms (HARD), BS 91401 Caster Block (HARD), BS 91402 Caster Block (HARD), BS 91403 Caster Block (HARD), BS 91404 Steering Block (HARD), BS 91405 Caster Block (HARD), BS 91406 Front Axie (Clamp Hex), BS - Req. #91409 91409 Clamping Hox (Front), BS - Req. #91409 91409 Clamping Hox (Front), BS - Req. #91408 91415 Rear Hubs (HARD), BS - Pr. 91415 Rear Hubs (HARD), BS - Req. #91408 91446 Shock Bushing (Aluminum), BS - Req. #91447 91447 Shock Bushing (Aluminum), BS - Req. #91447 91447 Shock Bushing (Aluminum), BS - Req. #91447 91449 Slock Bushing (Aluminum), BS - Req. #91447 91449 Shock Bushing Ball, BS - Req. #91446 91490 12 mm V2 Aluminum Shock Cap (2 screws, 2 bleeder gaskets, and 2 o-rings) 91491 12 mm V2 Bleeder Gasket/Screw 91493 FT Low Friction X-Rings 91495 12 mm V2 Bleeder Gasket/Screw 91493 FT Low Friction X-Rings 91495 12 mm V2 W-Ring Rebuild Kit (4 clear x rings, 2 spacers, 4 hat bushings) 91513 RC10BSM Front Tower (HARD) 91519 RC10BSM Rear Ball Stud Mount, Aluminum 11 91522 RC10BSM Rear Ball Stud Mount, Aluminum 11 91524 RC10BSM Rear Ball Stud Mount, Aluminum 11 91525 RC10BSM Brass Arm Mount (C) 11 91526 RC10BSM Brass Arm Mount (D) 91527 RC10BSM Brass Arm Mount (D) 91528 RC10BSM Brass Arm Mount (D) 91529 RC10BSM Brass Arm Mount (D) 91529 RC10BSM Brass Arm Mount (Balcu) 91530 RC10BSM Brass Arm Mount (B) 91540 RC10BSM Brass Arm Mount (B) 91551 RC10BSM Brass Arm Mount (B) 91522 RC10BSM Aluminum Arm Bount D 91523 RC10BSM Brass Arm Mount (B) 91530 RC10BSM Brass Arm Mount (B) 91540 RC10BSM Brass Arm Mount (B) 91540 RC10BSM Brass Arm Mount (B) 91540 RC10BSM Brass Arm Mount (B)			
91365 Brass Bulkhead, 25 degree 91372 Aluminum Front Pin Brace, B5 1 91374 Front Tower (HARD), B5 91375 Chassis Brace (HARD), B5 91378 Chassis Brace (HARD), B5 91385 Arm Mount Insert (D), B5 91385 Arm Mount Insert (D), B5 91389 Arm Mount Insert (D), B5 91399 Front Arms (HARD), B5 91401 Caster Block (HARD), B5 91401 Caster Block (HARD), B5 91402 Caster Block (HARD), B5 91403 Steering Block (HARD), B5 91404 Caster Block (HARD), B5 91405 Steering Block (HARD), B5 91406 Front Axie (Clamp Hex), B5 - Req. #91409 91409 Clamping Hox (Front), B5 - Req. #91409 91409 Clamping Hox (Front), B5 - Req. #91408 91415 Rear Arms (HARD), B5 91415 Rear Hubs (HARD), B5 W/inserts Pr. 91415 Rear Hubs (HARD), B5 W/inserts Pr. 91425 Gear Cover (Req. 91546 or 91547, 91552) 91446 Shock Bushing (Aluminum), B5 - Req. #91447 91447 Shock Bushing (Aluminum), B5 - Req. #91447 91447 Shock Bushing (Aluminum), B5 - Req. #91447 91450 (2 screws, 2 bleeder gaskets, and 2 o-rings) 91492 12mm V2 Aluminum Shock Cap (2 cscrews, 2 bleeder gaskets, and 2 o-rings) 91493 Ft Low Friction X-Rings 8 91495 12mm V2 X-Ring Rebuild Kit (4 clear x rings, 2 spacers, 4 hat bushings) 91513 RC10B5M Front Tower (HARD) 91519 RC10B5M Chassis Cradle (HARD) 91519 RC10B5M Rear Tower/Mount (HARD) 91520 RC10B5M Rear Tower/Mount (HARD) 91521 RC10B5M Brass Arm Mount (C) 91522 RC10B5M Brass Arm Mount (D) 91523 RC10B5M Brass Arm Mount (D) 91524 RC10B5M Brass Arm Mount (D) 91525 RC10B5M Brass Arm Mount (D) 91526 RC10B5M Rear Ball Stud Mount, Aluminum 1 91527 RC10B5M Rear Ball Stud Mount, Aluminum 1 91528 RC10B5M Brass Arm Mount (D) 91529 RC10B5M Rear Ball Stud Mount, Aluminum 1 91520 RC10B5M Brass Arm Mount (D) 91523 RC10B5M Brass Arm Mount (D) 91524 RC10B5M Brass Arm Mount (D) 91525 RC10B5M Brass Arm Mount (D) 91526 RC10B5M Brass Arm Mount (D) 91527 RC10B5M Brass Arm Mount (D) 91528 RC10B5M Brass Arm Mount (D) 91529 RC10B5M Brass Arm Mount (D) 91520 RC10B5M Brass Arm Mount (D) 91521 RC10B5M Brass Arm Mount (D) 91522 RC10B5M Brass Arm Mount (D) 91523 RC10B5M Brass Arm Mount (D) 9152		• •	
91366 Brass Bulkhead, 30 degree 91372 Aluminum Front Pin Brace, BS 91374 Front Tower (MARD), BS 91376 Rear Tower (MARD), BS 913776 Rear Tower (MARD), BS 913776 Rear Tower (MARD), BS 91385 Arm Mount Inserts Set (C), BS 91385 Arm Mount Inserts Set (C), BS 91389 Arm Mount Insert (D), BS 91399 Arm Mount Insert (D), BS 91399 Front Arms (MARD), BS 91401 Caster Block (HARD), BS Winserts 91403 Caster Block (HARD), BS Winserts 91403 Caster Block (HARD), BS Winserts 91404 Steering Block (MARD), BS 91405 Steering Block (MARD), BS 91406 Front Axie (Clamp Mex), BS - Req. #91409 91409 Clamping Hex (Front), BS - Req. #91409 91413 Rear Arms (MARD), BS Winserts 91413 Rear Arms (MARD), BS Winserts 91415 Rear Hubs (MARD), BS Winserts 91415 Rear Hubs (MARD), BS Winserts 91415 Rear Hubs (MARD), BS Winserts 91446 Shock Bushing (Aluminum), BS - Req. #91447 91447 Shock Bushing Ball, BS - Req. #91446 91450 12mm V2 Aluminum Shock Cap (2 screws, 2 bleeder gasket, Screw 91492 12mm V2 Bleeder Gasket/Screw 91493 FT Low Friction X-Rings 891495 12mm V2 X-Ring Rebuild Kit (4 clear x rings, 2 spacers, 4 hat bushings) 91513 RC10BSM Front Chassis Plate (MARD) 91515 RC10BSM Chassis Cradle (HARD) 91517 RC10BSM Front Tower (HARD) 91518 RC10BSM Rear Tower/Mount (HARD) 91519 RC10BSM Rear Tower/Mount (HARD) 91520 RC10BSM Brass Arm Mount (C) 91524 RC10BSM Brass Arm Mount (C) 91525 RC10BSM Brass Arm Mount (C) 91527 RC10BSM Brass Arm Mount (C) 91528 RC10BSM Brass Arm Mount (D) 91529 RC10BSM Brass Arm Mount (D) 91529 RC10BSM Brass Arm Mount (D) 91529 RC10BSM Aluminum Arm Mount D 91529 RC10BSM Brass Arm Mount (D) 91529 RC10BSM Mountinum Rear Hubs (Blue) 9249 Pr. 93530 RC10BSM Mountinum Rear Hubs (Blue) 949 Pr. 95454 RC10BS Milled Motor Plate, Blue (Req. 91435, 91552) 91547 RC10BS Milled Motor Plate, Blue (Req. 91435, 91552)	91363		1
91372 Aluminum Front Pin Brace, BS	91365		1
91376   Rear Tower (HARD), B5   1   91376   Chassis Frace (HARD), B5   1   91376   Chassis Frace (HARD), B5   1   91375   Arm Mount Insert (D), B5   1   91389   Arm Mount Insert (D), B5   1   91389   Arm Mount Insert (D), B5   1   91392   Aluminum Steering Set, B5   1   91393   Front Arms (HARD), B5   Pr.   91401   Caster Block (HARD), B5   Pr.   91402   Caster Block (HARD), B5   Pr.   91403   Caster Block Bushing (Offset - long/short), B5   2 ea.   914045   Steering Block (HARD), B5   Pr.   91405   Steering Block (HARD), B5   Pr.   91406   Clamping Hex (Front), B5 - Req. #91409   2   91409   Clamping Hex (Front), B5 - Req. #91408   2   91413   Rear Arms (HARD), B5   Pr.   91415   Rear Hubs (HARD), B5   Winserts   Pr.   91415   Gear Cover (Req. 91546 or 91547, 91552)   1   91446   Shock Bushing (Aluminum), B5 - Req. #91447   4   91450   12mm V2 Aluminum Shock Cap   2   (2 screws, 2 bleeder gaskets, and 2 o-rings)   91492   12mm V2 Aluminum Shock Cap   2   (2 screws, 2 bleeder gasket/Screw   1   91493   FT Low Friction X-Rings   8   91495   12mm V2 X-Ring Rebuild Kit   1   (4 clear x rings, 2 spacers, 4 hat bushings)   91513   RC10B5M Front Chassis Plate (HARD)   1   91517   RC10B5M Front Tower (HARD)   1   91517   RC10B5M Front Tower (HARD)   1   91517   RC10B5M Rear Ball Stud Mount, Aluminum   1   91522   RC10B5M Rear Ball Stud Mount, Aluminum   1   91523   RC10B5M Rear Ball Stud Mount (P)   1   91524   RC10B5M Brass Arm Mount (C)   1   91525   RC10B5M Brass Arm Mount (D)   1   91526   RC10B5M Brass Arm Mount (D)   1   91527   RC10B5M Front Font Font Font (PARD)   Pr.   91528   RC10B5M Rear Font Font (PARD)   Pr.   91529   RC10B5M Brass Arm Mount (B)   1   91520   RC10B5M Brass Arm Mount (B)   1   91521   RC10B5M Front Font Font Font (BARD)   Pr.   91522   RC10B5M Brass Arm Mount (B)   1   91523   RC10B5M Brass Arm Mount (B)   1   91524   RC10B5M Brass Arm Mount (B)   1   91525   RC10B5M Brass Arm Mount (B)   1   91526   RC10B5M Brass Arm Mount (Blue)   Pr.   91527   RC10B5M Brass Arm Mount (B)   Pr.   91528			
91376 Rear Tower (HARD), BS 91378 Chassis Brace (HARD), BS 91385 Arm Mount Inserts Set (C), BS 1 91389 Arm Mount Insert (D), BS 91399 Front Arms (HARD), BS 91401 Caster Block (HARD), BS w/inserts 91402 Caster Block (HARD), BS w/inserts 91403 Caster Block Bushing (Offset - long/short), BS 91405 Steering Block (HARD), BS 91406 Front Axle (Clamp Hex), BS - Req. #91409 91409 Clamping Hex (Front), BS - Req. #91408 91413 Rear Arms (HARD), BS 91413 Rear Hubs (HARD), BS w/inserts 91415 Rear Hubs (HARD), BS w/inserts 91415 Gear Cover (Req. 91546 or 91547, 91552) 91446 Shock Bushing Ball, BS - Req. #91446 91450 12mm V2 Aluminum, BS - Req. #91447 91447 Shock Bushing Ball, BS - Req. #91446 91450 12mm V2 Aluminum Shock Cap (2 screws, 2 bleeder gasket/Screw 1 91493 FT Low Friction X-Rings 91492 12mm V2 Bleeder Gasket/Screw 1 91493 FT Low Friction X-Rings 91495 12mm V2 Republic Kit (4 clear x rings, 2 spacers, 4 hat bushings) 91513 RC10BSM Front Chassis Plate (HARD) 1 91517 RC10BSM Front Chassis Plate (HARD) 1 91518 RC10BSM Rear Ball Stud Mount, Aluminum 1 91522 RC10BSM Rear Ball Stud Mount, Aluminum 1 91523 RC10BSM Rear Ball Stud Mount, Aluminum 1 91524 RC10BSM Brass Arm Mount (C) 1 91525 RC10BSM Brass Arm Mount (D) 1 91527 RC10BSM Rear Ball Stud Mount, Aluminum 1 91528 RC10BSM Brass Arm Mount (D) 1 91529 RC10BSM Rear Ball Stud Mount, Aluminum 1 91521 RC10BSM Rear Ball Stud Mount, Aluminum 1 91522 RC10BSM Brass Arm Mount (D) 1 91523 RC10BSM Brass Arm Mount (D) 1 91524 RC10BSM Rear Ball Stud Mount, Blow (Black) 1 91538 RC10BSM Rear Ball Stud Mount (D) 1 91529 RC10BSM Rear Ball Stud Mount (D) 1 91520 RC10BSM Rear Ball Stud Mount (D) 1 91521 RC10BSM Rear Ball Stud Mount (D) 1 91522 RC10BSM Brass Arm Mount (D) 1 91523 RC10BSM Brass Arm Mount (D) 9 91524 RC10BSM Brass Arm Mount (D) 9 91525 RC10BSM Rear Ball Stud Mount (D) 9 91526 RC10BSM Rear Ball Stud Mount (D) 9 91527 RC10BSM Rear Ball Stud Mount (D) 9 91528 RC10BSM Brass Arm Mount (D) 9 91529 RC10BSM Rear Ball Stud (Black) 9 92540 RC10BSM Holminum Rear Hubs (Black) 9 92550 RC1			
91378 Chassis Brace (HARD), B5 91385 Arm Mount Inserts Set (C), B5 91385 Arm Mount Inserts Set (C), B5 91392 Aluminum Steering Set, B5 91399 Front Arms (HARD), B5 91401 Caster Block (HARD), B5 W/inserts 91401 Caster Block (HARD), B5 W/inserts 91403 Caster Block (HARD), B5 W/inserts 91405 Steering Block (HARD), B5 91408 Front Axle (Clamp Hex), B5 - Req. #91409 91409 Clamping Hex (Front), B5 - Req. #91408 91413 Rear Arms (HARD), B5 W/inserts 91415 Rear Hubs (HARD), B5 W/inserts 91415 Rear Hubs (HARD), B5 W/inserts 91415 Rear Hubs (HARD), B5 W/inserts 91446 Shock Bushing (Aluminum), B5 - Req. #91447 91447 Shock Bushing Ball, B5 - Req. #91446 91447 Shock Bushing Ball, B5 - Req. #91446 91450 12mm V2 Aluminum Shock Cap (2 screws, 2 bleeder gaskets, and 2 o-rings) 91492 12mm V2 Bleeder Gasket/Screw 91493 FT Low Friction X-Rings 91495 12mm V2 X-Ring Rebuild Kit (4 clear x rings, 2 spacers, 4 hat bushings) 91513 RC10B5M Front Chassis Plate (HARD) 91517 RC10B5M Front Chassis Plate (HARD) 91517 RC10B5M Rear Tower (HARD) 91517 RC10B5M Rear Tower (HARD) 91517 RC10B5M Rear Ball Stud Mount, Aluminum 191522 RC10B5M Rear Ball Stud Mount, Aluminum 191523 RC10B5M Brass Arm Mount (C) 91524 RC10B5M Brass Arm Mount (C) 91525 RC10B5M Brass Arm Mount (C) 91527 RC10B5M Brass Arm Mount (C) 91528 RC10B5M Brass Arm Mount (C) 91529 RC10B5M Brass Arm Mount (D) 91529 RC10B5M Brass Arm Mount (C) 91524 RC10B5M Brass Arm Mount (C) 91525 RC10B5M Brass Arm Mount (C) 91526 RC10B5M Brass Arm Mount (C) 91527 RC10B5M Brass Arm Mount (C) 91528 RC10B5M Brass Arm Mount (C) 91529 RC10B5M Brass Arm Mount (Black) 91540 RC10B5M Brass Arm Mount (Black) 91541 RC10B5M Aluminum Rear Hubs (Black) 91542 RC10B5M Aluminum Rear Hubs (Black) 91543 RC1			
91385   Arm Mount Inserts Set (C), BS   1   91389   Arm Mount Insert (D), BS   1   91392   Aluminum Steering Set, BS   1   91399   Front Arms (HARD), BS   Ninserts   Pr. 91401   Caster Block (HARD), BS   Winserts   Pr. 91402   Caster Block Bushing (Offset - long/short), BS   2 ea. 91405   Steering Block (HARD), BS   Pr. 91408   Front Axie (Clamp Hex), BS - Req. #91409   2   91409   Clamping Hex (Front), BS - Req. #91408   2   91413   Rear Arms (HARD), BS   Pr. 91413   Rear Hubs (HARD), BS   Winserts   Pr. 91415   Rear Hubs (HARD), BS   Winserts   Pr. 91435   Gear Cover (Req. 91546 or 91547, 91552)   1   91446   Shock Bushing (Aluminum), BS - Req. #91447   4   91447   Shock Bushing Ball, BS - Req. #91446   4   91445   Shock Bushing Ball, BS - Req. #91446   4   91450   12mm V2 Aluminum Shock Cap   2   (2 screws, 2 bleeder gaskets, and 2 o-rings)   91492   12mm V2 Aluminum Shock Cap   2   (4 clear x rings, 2 spacers, 4 hat bushings)   1   91493   FT Low Friction X-Rings   8   91495   12mm V2 X-Ring Rebuild Kit   (4 clear x rings, 2 spacers, 4 hat bushings)   1   91517   RC10BSM Front Chassis Plate (HARD)   1   91518   RC10BSM Front Tower (HARD)   1   91519   RC10BSM Front Tower (HARD)   1   91520   RC10BSM Rear Tower/Mount (HARD)   1   91522   RC10BSM Rear Tower/Mount (HARD)   1   91523   RC10BSM Brass Arm Mount (C)   1   91524   RC10BSM Brass Arm Mount (D)   1   91527   RC10BSM Brass Arm Mount (D)   1   91528   RC10BSM Brass Arm Mount (D)   1   91529   RC10BSM Brass Arm Mount (D)   1   91544   RC10BSM Aluminum Arm Mount D   1   1   91544   RC10BSM Aluminum Arm Mount D   1   1   91544   RC10BSM Brass Arm Mount (D)   1   91547   RC10BSM Brass Arm Mount (D)   1   91548   RC10BSM Aluminum Rear Hubs (Black)   Pr. 91549   RC10BSM Brass Arm Mount (B)   1   91549   RC10BSM Brass Arm Mount (B)   1   91549   RC10BSM Aluminum Rear Hubs (Black)   Pr. 91550   Gearbox 4 Gear V2   Pr. (Req. 91435, 91552)   91548   RC10BS Milled Motor Plate, Black   1   1   1   1   1   1   1   1   1		<del>`</del>	
91389 Arm Mount Insert (D), BS		* **	
91392   Aluminum Steering Set, BS   91399   Front Arms (HARD), BS   Pr. 91401   Caster Block (HARD), BS w/inserts   Pr. 91403   Caster Block Bushing (Offset - long/short), BS   2 ea. 91405   Steering Block (HARD), BS   Req. #91409   2 91405   Front Axle (Clamp Hex), BS - Req. #91409   2 91409   Clamping Hex (Front), BS - Req. #91408   2 91413   Rear Arms (HARD), BS   W/inserts   Pr. 91415   Rear Hubs (HARD), BS w/inserts   Pr. 91415   Rear Hubs (HARD), BS w/inserts   Pr. 91415   Gear Cover (Req. 91546 or 91547, 91552)   1 91446   Shock Bushing (Aluminum), BS - Req. #91447   4 91437   Shock Bushing Ball, BS - Req. #91446   4 91450   12mm V2 Aluminum Shock Cap   (2 screws, 2 bleeder gaskets, and 2 o-rings)   1492   12mm V2 Bleeder Gasket/Screw   1 91493   FT Low Friction X-Rings   8 91495   12mm V2 Ring Rebuild Kit   (4 clear x rings, 2 spacers, 4 hat bushings)   1 91513   RC10BSM Front Chassis Plate (HARD)   1 91517   RC10BSM Front Tower (HARD)   1 91517   RC10BSM Front Tower (HARD)   1 91519   RC10BSM Rear Tower/Mount (HARD)   1 91520   RC10BSM Rear Ball Stud Mount, Aluminum   1 91522   RC10BSM Brass Arm Mount (C)   1 91523   RC10BSM Brass Arm Mount (C)   1 91525   RC10BSM Brass Arm Mount (C)   1 91527   RC10BSM Front Arm (HARD)   Pr. 91528   RC10BSM Anti-Rell Bar Kit   1 91544   RC10BSM Anti-Rell Bar Kit   1 91544   RC10BSM Anti-Rell Bar Kit   1 91546   RC10BSM Aluminum Rear Hubs (Blue)   Pr. 91528   RC10BSM Anti-Rell Bar Kit   1 91548   RC10BSM Aluminum Rear Hubs (Blue)   Pr. 91548   RC10BS Milled Motor Plate, Black   1 (Req. 91435, 91552)   91546   RC10BS Milled Motor Plate, Black   1 (Req. 91435, 91552)   91546   RC10BS Milled Motor Plate, Black   1 (Req. 91435, 91552)   91546   RC10BS Milled Motor Plate, Black   1 91548   RC10BS Milled Motor Plate, Black   1 91548   RC10BS Milled Motor Plate, Black   1 91548   RC10BS Milled Motor Plate, Black   1 91549   RC10BS Milled Motor Plate, Black   1 91548   RC10BS Milled Motor Plate, Black   1 91548   RC10BS Milled Motor Plate, Black   1 91548   RC10BS Milled Mot		* **	
91401 Caster Block (HARD), B5 w/inserts 91403 Caster Block Bushing (Offset - long/short), B5 2 ea. 91403 Steering Block (HARD), B5 - Req. #91409 91408 Front Axle (Clamp Hex), B5 - Req. #91409 91409 Clamping Hex (Front), B5 - Req. #91408 91413 Rear Arms (HARD), B5 w/inserts 91413 Rear Hubs (HARD), B5 w/inserts 91415 Rear Hubs (HARD), B5 w/inserts 91446 Shock Bushing (Aluminum), B5 - Req. #91447 91447 Shock Bushing Ball, B5 - Req. #91446 91450 12mm V2 Aluminum Shock Cap (2 screws, 2 bleeder gaskets, and 2 o-rings) 91492 12mm V2 Meder Gasket/Screw 91493 FT Low Friction X-Rings 91495 12mm V2 X-Ring Rebuild Kit (4 clear x rings, 2 spacers, 4 hat bushings) 91513 RC10B5M Front Chassis Plate (HARD) 91515 RC10B5M Front Chassis Plate (HARD) 91517 RC10B5M Front Tower (HARD) 91519 RC10B5M Rear Tower/Mount (HARD) 91519 RC10B5M Rear Tower/Mount (HARD) 91522 RC10B5M Brass Arm Mount C 191523 RC10B5M Brass Arm Mount C 191524 RC10B5M Brass Arm Mount C 191525 RC10B5M Brass Arm Mount C 191527 RC10B5M Brass Arm Mount C 191528 RC10B5M Rear Arm (HARD) 91529 RC10B5M Rear Arm (HARD) 91530 RC10B5M Rear Arm (HARD) 91540 RC10B5M Rear Arm (HARD) 91553 RC10B5M Brass Arm Mount C 191524 RC10B5M Brass Arm Mount C 191525 RC10B5M Brass Arm Mount C 191526 RC10B5M Brass Arm Mount C 191527 RC10B5M Brass Arm Mount C 191528 RC10B5M Brass Arm Mount C 191529 RC10B5M Front Arm (HARD) 91529 RC10B5M Front Arm (HARD) 91530 RC10B5M Brass Arm Mount C 191529 RC10B5M Anti-Roll Bar Kit 191540 RC10B5M Brass Arm Mount C 191529 RC10B5M Anti-Roll Bar Kit 191540 RC10B5M Milled Motor Plate, Black 101684 RC10B5 Milled Motor Plate, Black 101685 RC10B5 Aluminum Rear Hubs (Black) 101686 RC10B5 Aluminum Rear Hubs (Black) 101686 RC10B5 Aluminum Rear Hubs (Black) 101686 RC10B5 Aluminum Screws, 3x86m			1
91403 Caster Block Bushing (Offset - long/short), B5	91399		Pr.
91405 Steering Block (HARD), B5 91408 Front Axle (Clamp Hex), B5 - Req. #91409 91409 Clamping Hex (Front), B5 - Req. #91408 2 91413 Rear Arms (HARD), B5 91415 Rear Hubs (HARD), B5 w/inserts 91435 Gear Cover (Req. 91546 or 91547, 91552) 1 91446 Shock Bushing (Aluminum), B5 - Req. #91447 4 91447 Shock Bushing Ball, B5 - Req. #91446 91450 12mm V2 Aluminum Shock Cap (2 screws, 2 bleeder gaskets, and 2 o-rings) 91492 12mm V2 Bleeder Gasket/Screw 1 91493 FF Low Friction X-Rings 8 91495 12mm V2 X-Ring Rebuild Kit (4 clear x rings, 2 spacers, 4 hat bushings) 91513 RC10B5M Front Chassis Plate (HARD) 1 91517 RC10B5M Front Chassis Plate (HARD) 1 91518 RC10B5M Front Tower (HARD) 1 91519 RC10B5M Rear Tower/Mount (MARD) 1 91520 RC10B5M Rear Ball Stud Mount, Aluminum 1 91522 RC10B5M Rear Ball Stud Mount, Aluminum 1 91523 RC10B5M Brass Arm Mount (C) 1 91524 RC10B5M Brass Arm Mount (C) 1 91525 RC10B5M Brass Arm Mount (D) 1 91527 RC10B5M Brass Arm Mount (D) 1 91528 RC10B5M Brass Arm (HARD) 91539 RC10B5M Brass Arm (HARD) 91533 RC10B5M Brass Arm (HARD) 91540 RC10B5M Anti-Roll Bar Kit 1 91541 RC10B5M Anti-Roll Bar Kit 1 91542 RC10B5M Aluminum Screw Kit 1 91543 RC10B5M Graphite Battery Strap 1 91544 RC10B5M Aluminum Screw Kit 1 91545 RC10B5 Aluminum Rear Hubs (Black) 1 91546 RC10B5 Aluminum Rear Hubs (Black) 91547 RC10B5 Aluminum Rear Hubs (Black) 91548 RC10B5 Aluminum Rear Hubs (Black) 91549 RC10B5 Aluminum Rear Hubs (Black) 91550 RC10B5 Rear Hub Bearing Inserts 2 ea. 91552 Gearbox 4 Gear V2 Pr. 91553 Factory Team Bearing Kit, B5, B5M 1 91560 Sx10x4mm Factory Team Bearings 4 91561 Ivanium Screws, 3x8mm BHCS 4 91581 Titanium Screws, 3x8mm BHCS 4 91581 Titanium Screws, 3x8mm BHCS 4 91582 Titanium Screws, 3x80mm BHCS 4 91582 Titanium Screws, 3x80mm BHCS 4	91401		Pr.
91408 Front Axle (Clamp Hex), B5 - Req. #91409 91409 Clamping Hex (Front), B5 - Req. #91408 914115 Rear Arms (HARD), B5 91415 Rear Hubs (HARD), B5 w/inserts 91435 Gear Cover (Req. 91546 or 91547, 91552) 91446 Shock Bushing (Aluminum), B5 - Req. #91447 91447 Shock Bushing Ball, B5 - Req. #91446 91447 Shock Bushing Ball, B5 - Req. #91446 91450 12mm V2 Aluminum Shock Cap (2 screws, 2 bleeder gaskets, and 2 o-rings) 91492 12mm V2 Bleeder Gasket/Screw 191493 FT Low Friction X-Rings 91495 12mm V2 X-Ring Rebuild Kit (4 clear x rings, 2 spacers, 4 hat bushings) 91513 RC10B5M Front Chassis Plate (HARD) 91515 RC10B5M Front Chassis Plate (HARD) 91517 RC10B5M Front Order (HARD) 91519 RC10B5M Rear Tower (MARD) 91520 RC10B5M Rear Ball Stud Mount, Aluminum 191522 RC10B5M Brass Arm Mount C 91523 RC10B5M Brass Arm Mount (C) 91524 RC10B5M Brass Arm Mount (C) 91525 RC10B5M Brass Arm Mount (D) 91527 RC10B5M Front Arm (HARD) 91529 RC10B5M Rear Arm (HARD) 91533 RC10B5M Front Arm (HARD) 91540 RC10B5M Rear Arm (HARD) 91541 RC10B5M Rear Arm (HARD) 91542 RC10B5M Brass Arm Mount (D) 91543 RC10B5M Shock Bushing, Short 91544 RC10B5M Anti-Roll Bar Kit 191549 RC10B5M Anti-Roll Bar Kit 191540 RC10B5M Monti-Roll Bar Kit 191540 RC10B5M Monti-Roll Bar Kit 191540 RC10B5M Anti-Roll Bar Kit 191540 RC10B5M Bar Story Strap 915540 RC10B5 Milled Motor Plate, Blue (Req. 91435, 91552) 91547 RC10B5 Milled Motor Plate, Blue (Req. 91435, 91552) 91548 RC10B5 Aluminum Rear Hubs (Blue) 97. 91550 RC10B5 Ram Hatory Team Bearings 4 91560 Sx10x4mm Factory Team Bearings 4 91561 Dx1x5x4mm Factory Team Bearings 4 91562 Factory Team Bearings 4 91563 10x15x4mm Factory Team Bearings 4 91563 10x15x4mm Factory Team Bearings 5 4 91561 Titanium Screws, 3x6mm BHCS 91582 Titanium Scre			
91409 Clamping Hex (Front), B5 - Req. #91408			
91413 Rear Arms (HARD), B5			
91415 Rear Hubs (HARD), B5 w/inserts 91435 Gear Cover (Req. 91546 or 91547, 91552) 1 91446 Shock Bushing (Aluminum), B5 - Req. #91447 4 91447 Shock Bushing Ball, B5 - Req. #91446 4 91450 12mm V2 Aluminum Shock Cap 2 (2 screws, 2 bleeder gaskets, and 2 o-rings) 91492 12mm V2 Bleeder Gasket/Screw 1 91493 FT Low Friction X-Rings 8 91495 12mm V2 X-Ring Rebuild Kit 1 (4 clear x rings, 2 spacers, 4 hat bushings) 91513 RC10B5M Front Chassis Plate (HARD) 1 91515 RC10B5M Chassis Cradle (HARD) 1 91517 RC10B5M Front Tower (HARD) 1 91518 RC10B5M Rear Tower/Mount (HARD) 1 91519 RC10B5M Rear Ball Stud Mount, Aluminum 1 91520 RC10B5M Rear Ball Stud Mount, Aluminum 1 91522 RC10B5M Brass Arm Mount C 1 91523 RC10B5M Brass Arm Mount (C) 1 91524 RC10B5M Brass Arm Mount (D) 1 91527 RC10B5M Brass Arm Mount (D) 1 91528 RC10B5M Rear Rear (HARD) Pr. 91539 RC10B5M Rear Rear (HARD) Pr. 91530 RC10B5M Rear Rear (HARD) Pr. 91531 RC10B5M Aluminum Screw Kit 1 91540 RC10B5M Aluminum Screw Kit 1 91541 RC10B5M Aluminum Screw Kit 1 91542 RC10B5M Aluminum Screw Kit 1 91543 RC10B5M Brass Arm Mount (Blue) Pr. 91544 RC10B5M Aluminum Rear Hubs (Blue) Pr. 91545 RC10B5 Milled Motor Plate, Blue 1 (Req. 91435, 91552) 91548 RC10B5 Aluminum Rear Hubs (Blue) Pr. 91550 RC10B5 Aluminum Rear Hubs (Blue) Pr. 91551 Factory Team Bearings 4 91563 10x15x4mm Factory Team Bearings 11tanium 4 91582 Titanium Screws, 3x8mm BHCS 4			
91435 Gear Cover (Req. 91546 or 91547, 91552) 91446 Shock Bushing (Aluminum), B5 - Req. #91447 4 91447 Shock Bushing Ball, B5 - Req. #91446 4 91450 12mm V2 Aluminum Shock Cap 2 (2 screws, 2 bleeder gaskets, and 2 o-rings) 91492 12mm V2 Bleeder Gasket/Screw 1 91493 FT Low Friction X-Rings 8 91495 12mm V2 X-Ring Rebuild Kit 1 (4 clear x rings, 2 spacers, 4 hat bushings) 91513 RC10B5M Front Chassis Plate (HARD) 1 91515 RC10B5M Chassis Cradle (HARD) 1 91517 RC10B5M Chassis Cradle (HARD) 1 91519 RC10B5M Rear Tower/Mount (HARD) 1 91520 RC10B5M Rear Ball Stud Mount, Aluminum 1 91522 RC10B5M Aluminum Arm Mount C 1 91523 RC10B5M Brass Arm Mount (C) 1 91524 RC10B5M Brass Arm Mount (D) 1 91525 RC10B5M Brass Arm Mount (D) 1 91527 RC10B5M Brass Arm Mount (D) 1 91529 RC10B5M Rear Arm (HARD) Pr. 91529 RC10B5M Rear Arm (HARD) Pr. 91533 RC10B5M Shock Bushing, Short 4 91535 RC10B5M Anti-Roll Bar Kit 1 91539 RC10B5 Not Bs Conversion Kit 1 91540 RC10B5M to BS Conversion Kit 1 91544 RC10B5M Aluminum Screw Kit 1 91545 RC10B5 Milled Motor Plate, Black 1 (Req. 91435, 91552) 91548 RC10B5 Aluminum Rear Hubs (Blue) Pr. 91549 RC10B5 Aluminum Rear Hubs (Blue) Pr. 91550 RC10B5 Rear Hub Bearing Inserts 2 ea. 91552 Gearbox 4 Gear V2 Pr. (Req. 91435, 91552) 91548 RC10B5 Aluminum Rear Hubs (Black) Pr, 91555 Factory Team Bearings 4 91560 Sx10x4mm Factory Team Bearings 4 91561 Titanium Screws, 3x6mm BHCS 4 91582 Titanium Screws, 3x8mm BHCS 4 91582 Titanium Screws, 3x8mm BHCS 4 91582 Titanium Screws, 3x8mm BHCS 4		• • • • • • • • • • • • • • • • • • • •	
91446 Shock Bushing (Aluminum), B5 - Req. #91447 4 91447 Shock Bushing Ball, B5 - Req. #91446 4 91450 12mm V2 Aluminum Shock Cap			
12mm V2 Aluminum Shock Cap			
(2 screws, 2 bleeder gaskets, and 2 o-rings)     91492   12mm V2 Bleeder Gasket/Screw   1     91493   FT Low Friction X-Rings   8     91495   12mm V2 X-Ring Rebuild Kit   1     (4 clear x rings, 2 spacers, 4 hat bushings)     91513   RC10B5M Front Chassis Plate (HARD)   1     91515   RC10B5M Chassis Cradle (HARD)   1     91517   RC10B5M Front Tower (HARD)   1     91519   RC10B5M Rear Tower/Mount (HARD)   1     91520   RC10B5M Rear Ball Stud Mount, Aluminum   1     91522   RC10B5M Aluminum Arm Mount C   1     91523   RC10B5M Brass Arm Mount (C)   1     91524   RC10B5M Brass Arm Mount (D)   1     91525   RC10B5M Brass Arm Mount (D)   1     91527   RC10B5M Brass Arm Mount (D)   7     91528   RC10B5M Brass Arm (HARD)   Pr.     91529   RC10B5M Shock Bushing, Short   4     91533   RC10B5M Shock Bushing, Short   4     91535   RC10B5M Anti-Roll Bar Kit   1     91536   RC10B5M Anti-Roll Bar Kit   1     91540   RC10B5M Aluminum Screw Kit   1     91541   RC10B5M Aluminum Screw Kit   1     91542   RC10B5M Milled Motor Plate, Black   1     (Req. 91435, 91552)     91543   RC10B5 Aluminum Rear Hubs (Blue)   Pr.     91550   RC10B5 Rear Hub Bearing Inserts   2   ea.     91552   Gearbox 4   Gear V2   Pr.     (Req. 91435, 91546 or 91547)       91553   Factory Team Bearings   4     91560   5x10x4mm Factory Team Bearings   7     91561   Titanium Screws, 3x6mm BHCS   4     91582   Titanium Screws, 3x6mm BHCS   4     91582   Titanium Screws, 3x8mm BHCS   4     91582   Titanium Screws, 3x8mm BHCS   4	91447	Shock Bushing Ball, B5 - Req. #91446	4
91492 12mm V2 Bleeder Gasket/Screw 91493 FT Low Friction X-Rings 91495 12mm V2 X-Ring Rebuild Kit (4 clear x rings, 2 spacers, 4 hat bushings) 91513 RC10B5M Front Chassis Plate (HARD) 91515 RC10B5M Chassis Cradle (HARD) 91517 RC10B5M Front Tower (HARD) 91519 RC10B5M Rear Tower/Mount (HARD) 91520 RC10B5M Rear Ball Stud Mount, Aluminum 1 91522 RC10B5M Brass Arm Mount (C) 91523 RC10B5M Brass Arm Mount (C) 91524 RC10B5M Brass Arm Mount (D) 91525 RC10B5M Brass Arm Mount (D) 91526 RC10B5M Brass Arm (HARD) 91527 RC10B5M Front Arm (HARD) 91528 RC10B5M Brass Arm (HARD) 91530 RC10B5M Rear Arm (HARD) 91531 RC10B5M Anti-Roll Bar Kit 91532 RC10B5M Anti-Roll Bar Kit 91540 RC10B5M Aluminum Screw Kit 91540 RC10B5M Graphite Battery Strap 191546 RC10B5 Milled Motor Plate, Black (Req. 91435, 91552) 91547 RC10B5 Milled Motor Plate, Black (Req. 91435, 91552) 91549 RC10B5 Aluminum Rear Hubs (Black) Pr. 91550 RC10B5 Rear Hub Bearing Inserts 2 ea. 91552 Gearbox 4 Gear V2 (Req. 91435, 915546 or 91547) 91553 Factory Team Bearings 4 91563 10x15x4mm Factory Team Bearings 4 91561 Titanium Screws, 3x6mm BHCS 4 91582 Titanium Screws, 3x6mm BHCS 4 91582 Titanium Screws, 3x8mm BHCS 4	91450		2
91493 FT Low Friction X-Rings 91495 12mm V2 X-Ring Rebuild Kit (4 clear x rings, 2 spacers, 4 hat bushings) 91513 RC10B5M Front Chassis Plate (HARD) 1 91515 RC10B5M Chassis Cradle (HARD) 91517 RC10B5M Front Tower (HARD) 91519 RC10B5M Rear Tower/Mount (HARD) 91520 RC10B5M Rear Ball Stud Mount, Aluminum 1 91522 RC10B5M Aluminum Arm Mount C 1 91523 RC10B5M Brass Arm Mount (C) 91524 RC10B5M Brass Arm Mount (D) 91525 RC10B5M Brass Arm Mount (D) 91527 RC10B5M Front Arm (HARD) 91529 RC10B5M Rear Arm (HARD) 91530 RC10B5M Rear Arm (HARD) 91531 RC10B5M Shock Bushing, Short 4 91532 RC10B5M Shock Bushing, Short 91540 RC10B5M to B5 Conversion Kit 91540 RC10B5M Anti-Roll Bar Kit 91540 RC10B5M Aluminum Screw Kit 91545 RC10B5M Graphite Battery Strap 91546 RC10B5 Milled Motor Plate, Blue (Req. 91435, 91552) 91547 RC10B5 Milled Motor Plate, Blue (Req. 91435, 91552) 91548 RC10B5 Aluminum Rear Hubs (Blue) 91550 RC10B5 Aluminum Rear Hubs (Blue) 91551 RC10B5 Aluminum Rear Hubs (Blue) 91552 Gearbox 4 Gear V2 91553 Factory Team Bearing Inserts 91554 Factory Team Bearings 4 91565 Sx10x4mm Factory Team Bearings 4 91561 10x15x4mm Factory Team Bearings 7 91581 Titanium Screws, 3x8mm BHCS 91581 Titanium Screws, 3x8mm BHCS 91582 Titanium Screws, 3x8mm BHCS 91582 Titanium Screws, 3x8mm BHCS 91582 Titanium Screws, 3x8mm BHCS			
91495 12mm V2 X-Ring Rebuild Kit		•	- 1
(4 clear x rings, 2 spacers, 4 hat bushings) 91513 RC10B5M Front Chassis Plate (HARD) 91515 RC10B5M Front Tower (HARD) 91517 RC10B5M Front Tower (HARD) 91519 RC10B5M Rear Tower/Mount (HARD) 91520 RC10B5M Rear Ball Stud Mount, Aluminum 1 91522 RC10B5M Aluminum Arm Mount C 91523 RC10B5M Brass Arm Mount (C) 91524 RC10B5M Aluminum Arm Mount D 1 91525 RC10B5M Brass Arm Mount (D) 91527 RC10B5M Brass Arm Mount (D) 91528 RC10B5M Brass Arm (HARD) 91529 RC10B5M Brass Arm (HARD) 91529 RC10B5M Shock Bushing, Short 91533 RC10B5M Shock Bushing, Short 91539 RC10B5 to B5M Conversion Kit 91540 RC10B5M Inti-Roll Bar Kit 91540 RC10B5M Aluminum Screw Kit 91544 RC10B5M Aluminum Screw Kit 91545 RC10B5M Graphite Battery Strap 91546 RC10B5 Milled Motor Plate, Black (Req. 91435, 91552) 91547 RC10B5 Milled Motor Plate, Blue (Req. 91435, 91552) 91548 RC10B5 Aluminum Rear Hubs (Blue) 91550 RC10B5 Rear Hub Bearing Inserts 91550 RC10B5 Rear Hub Bearing Inserts 91550 GCarbox 4 Gear V2 (Req. 91435, 91547) 91553 Factory Team Bearings 4 91560 5x10x4mm Factory Team Bearings 4 91561 Intanium Screws, 3x8mm BHCS 4 91581 Titanium Screws, 3x8mm BHCS 4 91582 Titanium Screws, 3x8mm BHCS 4 91582 Titanium Screws, 3x8mm BHCS 4			
91513 RC10B5M Front Chassis Plate (HARD) 91515 RC10B5M Chassis Cradle (HARD) 91517 RC10B5M Front Tower (HARD) 91519 RC10B5M Rear Tower/Mount (HARD) 91520 RC10B5M Rear Ball Stud Mount, Aluminum 91522 RC10B5M Aluminum Arm Mount C 91523 RC10B5M Brass Arm Mount (C) 91524 RC10B5M Brass Arm Mount (D) 91525 RC10B5M Brass Arm Mount (D) 91527 RC10B5M Front Arm (HARD) 91529 RC10B5M Rear Arm (HARD) 91529 RC10B5M Rear Arm (HARD) 91533 RC10B5M Shock Bushing, Short 491535 RC10B5M Anti-Roll Bar Kit 91540 RC10B5M Anti-Roll Bar Kit 91540 RC10B5M Aluminum Screw Kit 91545 RC10B5M Graphite Battery Strap 191546 RC10B5M Graphite Battery Strap 191546 RC10B5 Milled Motor Plate, Black (Req. 91435, 91552) 91547 RC10B5 Milled Motor Plate, Blue (Req. 91435, 91552) 91548 RC10B5 Aluminum Rear Hubs (Blue) 91550 RC10B5 Rear Hub Bearing Inserts 91552 Gearbox 4 Gear V2 (Req. 91435, 91546 or 91547) 91553 Factory Team Bearings 4 91560 5x10x4mm Factory Team Bearings 4 91561 Titanium Screws, 3x8mm BHCS 4 91581 Titanium Screws, 3x8mm BHCS 4 91582 Titanium Screws, 3x8mm BHCS 4 91582 Titanium Screws, 3x8mm BHCS 4 91582 Titanium Screws, 3x8mm BHCS 4	91495	-	- '
91515 RC10B5M Chassis Cradle (HARD) 91517 RC10B5M Front Tower (HARD) 91519 RC10B5M Rear Tower/Mount (HARD) 91520 RC10B5M Rear Ball Stud Mount, Aluminum 91522 RC10B5M Aluminum Arm Mount C 91523 RC10B5M Brass Arm Mount (C) 91524 RC10B5M Brass Arm Mount (D) 91525 RC10B5M Brass Arm Mount (D) 91527 RC10B5M Front Arm (HARD) 91529 RC10B5M Front Arm (HARD) 91529 RC10B5M Rear Arm (HARD) 91533 RC10B5M Shock Bushing, Short 91535 RC10B5M Shock Bushing, Short 91539 RC10B5M Shock Bushing, Short 91540 RC10B5M Anti-Roll Bar Kit 91540 RC10B5M Graphite Battery Strap 191546 RC10B5M Graphite Battery Strap 191546 RC10B5 Milled Motor Plate, Black (Req. 91435, 91552) 91547 RC10B5 Milled Motor Plate, Blue (Req. 91435, 91552) 91548 RC10B5 Aluminum Rear Hubs (Blue) 91549 RC10B5 Rear Hub Bearing Inserts 2 ea. 91552 Gearbox 4 Gear V2 (Req. 91435, 91546 or 91547) 91553 Factory Team Bearing Kit, B5, B5M 191560 5x10x4mm Factory Team Bearings 4 91561 10x15x4mm Factory Team Bearings 4 91562 Titanium Screws, 3x8mm BHCS 4 91581 Titanium Screws, 3x8mm BHCS 4 91582 Titanium Screws, 3x8mm BHCS 4 91582 Titanium Screws, 3x8mm BHCS 4	91513		7
91517 RC10B5M Front Tower (HARD) 91519 RC10B5M Rear Tower/Mount (HARD) 91520 RC10B5M Rear Ball Stud Mount, Aluminum 1 91522 RC10B5M Aluminum Arm Mount C 1 91523 RC10B5M Brass Arm Mount (C) 91524 RC10B5M Aluminum Arm Mount D 1 91525 RC10B5M Brass Arm Mount (D) 91527 RC10B5M Front Arm (HARD) 91529 RC10B5M Front Arm (HARD) 91529 RC10B5M Shock Bushing, Short 4 91533 RC10B5M Shock Bushing, Short 91539 RC10B5 to B5M Conversion Kit 1 91540 RC10B5M to B5 Conversion Kit 1 91540 RC10B5M obs Conversion Kit 1 91544 RC10B5M Graphite Battery Strap 1 91546 RC10B5 Milled Motor Plate, Blue (Req. 91435, 91552) 91547 RC10B5 Milled Motor Plate, Blue (Req. 91435, 91552) 91548 RC10B5 Aluminum Rear Hubs (Blue) 91550 RC10B5 Aluminum Rear Hubs (Blue) 91550 RC10B5 Rear Hub Bearing Inserts 2 ea. 91552 Gearbox 4 Gear V2 (Req. 91435, 91546 or 91547) 91553 Factory Team Bearings Kit, B5, B5M 1 91560 5x10x4mm Factory Team Bearings 4 91561 10x15x4mm Factory Team Bearings 4 91562 Titanium Screws, 3x8mm BHCS 4 91581 Titanium Screws, 3x8mm BHCS 4 91581 Titanium Screws, 3x8mm BHCS 4 91582 Titanium Screws, 3x80mm BHCS		· · · · · · · · · · · · · · · · · · ·	
91520 RC10B5M Rear Ball Stud Mount, Aluminum 91522 RC10B5M Aluminum Arm Mount C 91523 RC10B5M Brass Arm Mount (C) 91524 RC10B5M Brass Arm Mount D 91525 RC10B5M Brass Arm Mount (D) 91527 RC10B5M Front Arm (HARD) 91529 RC10B5M Front Arm (HARD) 91529 RC10B5M Rear Arm (HARD) 91533 RC10B5M Shock Bushing, Short 4 91535 RC10B5M Anti-Roll Bar Kit 91539 RC10B5 to B5M Conversion Kit 91540 RC10B5M to B5 Conversion Kit 91544 RC10B5M Aluminum Screw Kit 91545 RC10B5M Graphite Battery Strap 1 91546 RC10B5 Milled Motor Plate, Black 1 (Req. 91435, 91552) 91547 RC10B5 Milled Motor Plate, Blue (Req. 91435, 91552) 91548 RC10B5 Aluminum Rear Hubs (Blue) 91549 RC10B5 Aluminum Rear Hubs (Blue) 91550 RC10B5 Rear Hub Bearing Inserts 2 ea. 91552 Gearbox 4 Gear V2 (Req. 91435, 91546 or 91547) 91553 Factory Team Bearings 4 91560 6x13x5mm Factory Team Bearings 4 91561 10x15x4mm Factory Team Bearings 7 91563 10x15x4mm Factory Team Bearings 91563 10x15x4mm Factory Team Bearings 91580 Titanium Screws, 3x8mm BHCS 4 91581 Titanium Screws, 3x8mm BHCS 4 91582 Titanium Screws, 3x8mm BHCS		• •	1
91522 RC10B5M Aluminum Arm Mount C 91523 RC10B5M Brass Arm Mount (C) 91524 RC10B5M Aluminum Arm Mount D 91525 RC10B5M Brass Arm Mount (D) 91527 RC10B5M Front Arm (HARD) 91529 RC10B5M Front Arm (HARD) 91530 RC10B5M Rear Arm (HARD) 91533 RC10B5M Shock Bushing, Short 91535 RC10B5M Anti-Roll Bar Kit 91539 RC10B5 to B5M Conversion Kit 91540 RC10B5M to B5 Conversion Kit 91544 RC10B5M Aluminum Screw Kit 91545 RC10B5M Graphite Battery Strap 1 91546 RC10B5 Milled Motor Plate, Black (Req. 91435, 91552) 91547 RC10B5 Milled Motor Plate, Blue (Req. 91435, 91552) 91548 RC10B5 Aluminum Rear Hubs (Blue) 91549 RC10B5 Aluminum Rear Hubs (Blue) 91549 RC10B5 Aluminum Rear Hubs (Black) 91550 RC10B5 Rear Hub Bearing Inserts 2 ea. 91552 Gearbox 4 Gear V2 (Req. 91435, 91546 or 91547) 91553 Factory Team Bearings Kit, B5, B5M 1 91560 5x10x4mm Factory Team Bearings 4 91561 10x15x4mm Factory Team Bearings 7 91580 Titanium Screws, 3x8mm BHCS 4 91581 Titanium Screws, 3x8mm BHCS 4 91582 Titanium Screws, 3x8mm BHCS 4	91519	RC10B5M Rear Tower/Mount (HARD)	1
91523 RC10B5M Brass Arm Mount (C)  91524 RC10B5M Aluminum Arm Mount D  91525 RC10B5M Brass Arm Mount (D)  91527 RC10B5M Front Arm (HARD)  91529 RC10B5M Rear Arm (HARD)  91533 RC10B5M Shock Bushing, Short  4  91535 RC10B5M Anti-Roll Bar Kit  91540 RC10B5 to B5M Conversion Kit  91540 RC10B5M Aluminum Screw Kit  91544 RC10B5M Aluminum Screw Kit  91545 RC10B5M Graphite Battery Strap  1 (Req. 91435, 91552)  91547 RC10B5 Milled Motor Plate, Blue  (Req. 91435, 91552)  91548 RC10B5 Aluminum Rear Hubs (Blue)  (Req. 91435, 91552)  91549 RC10B5 Aluminum Rear Hubs (Blue)  91550 RC10B5 Rear Hub Bearing Inserts  2 ea.  91552 Gearbox 4 Gear V2  (Req. 91435, 91546 or 91547)  91553 Factory Team Bearing Kit, B5, B5M  1 91560 5x10x4mm Factory Team Bearings  4 91563 10x15x4mm Factory Team Bearings  7 1560 Titanium Screws, 3x6mm BHCS  4 91581 Titanium Screws, 3x8mm BHCS	91520		
91524 RC10B5M Aluminum Arm Mount D  91525 RC10B5M Brass Arm Mount (D)  91527 RC10B5M Front Arm (HARD)  91529 RC10B5M Rear Arm (HARD)  91533 RC10B5M Shock Bushing, Short  91535 RC10B5M Anti-Roll Bar Kit  91539 RC10B5 to B5M Conversion Kit  91540 RC10B5M to B5 Conversion Kit  91544 RC10B5M Aluminum Screw Kit  91545 RC10B5M Graphite Battery Strap  1 91546 RC10B5 Milled Motor Plate, Black (Req. 91435, 91552)  91547 RC10B5 Milled Motor Plate, Blue (Req. 91435, 91552)  91548 RC10B5 Aluminum Rear Hubs (Blue)  91549 RC10B5 Aluminum Rear Hubs (Blue)  91550 RC10B5 Rear Hub Bearing Inserts  2 ea.  91552 Gearbox 4 Gear V2 (Req. 91435, 91546 or 91547)  91553 Factory Team Bearing Kit, B5, B5M  1 91560 5x10x4mm Factory Team Bearings  4 91563 10x15x4mm Factory Team Bearings  4 91580 Titanium Screws, 3x6mm BHCS  4 91581 Titanium Screws, 3x8mm BHCS			
91525 RC10B5M Brass Arm Mount (D)			
91527 RC10B5M Front Arm (HARD) 91529 RC10B5M Rear Arm (HARD) 91533 RC10B5M Shock Bushing, Short 91535 RC10B5M Anti-Roll Bar Kit 91539 RC10B5M to B5M Conversion Kit 91540 RC10B5M to B5 Conversion Kit 91544 RC10B5M Aluminum Screw Kit 91545 RC10B5M Graphite Battery Strap 1 91546 RC10B5 Milled Motor Plate, Black (Req. 91435, 91552) 91547 RC10B5 Milled Motor Plate, Blue (Req. 91435, 91552) 91548 RC10B5 Aluminum Rear Hubs (Blue) 91549 RC10B5 Aluminum Rear Hubs (Black) 91550 RC10B5 Rear Hub Bearing Inserts 2 ea. 91552 Gearbox 4 Gear V2 (Req. 91435, 91546 or 91547) 91553 Factory Team Bearing Kit, B5, B5M 1 91560 5x10x4mm Factory Team Bearings 4 91562 6x13x5mm Factory Team Bearings 4 91563 10x15x4mm Factory Team Bearings Titanium 4 91580 Titanium Screws, 3x6mm BHCS 4 91581 Titanium Screws, 3x8mm BHCS 4 91582 Titanium Screws, 3x8mm BHCS			
91529 RC10B5M Rear Arm (HARD) 91533 RC10B5M Shock Bushing, Short 91535 RC10B5M Anti-Roll Bar Kit 91539 RC10B5 to B5M Conversion Kit 91540 RC10B5M to B5 Conversion Kit 91544 RC10B5M Aluminum Screw Kit 91545 RC10B5M Graphite Battery Strap 1 91546 RC10B5 Milled Motor Plate, Black (Req. 91435, 91552) 91547 RC10B5 Milled Motor Plate, Blue (Req. 91435, 91552) 91548 RC10B5 Aluminum Rear Hubs (Blue) 91549 RC10B5 Aluminum Rear Hubs (Black) 91550 RC10B5 Rear Hub Bearing Inserts 2 ea. 91552 Gearbox 4 Gear V2 (Req. 91435, 91546 or 91547) 91553 Factory Team Bearing Kit, B5, B5M 1 91560 5x10x4mm Factory Team Bearings 4 91561 Titanium Screws, 3x6mm BHCS 4 91581 Titanium Screws, 3x8mm BHCS 4 91582 Titanium Screws, 3x8mm BHCS			
91533 RC10B5M Shock Bushing, Short 91535 RC10B5M Anti-Roll Bar Kit 1 91539 RC10B5 to B5M Conversion Kit 1 91540 RC10B5M to B5 Conversion Kit 1 91544 RC10B5M Aluminum Screw Kit 1 91545 RC10B5M Graphite Battery Strap 1 91546 RC10B5 Milled Motor Plate, Black (Req. 91435, 91552) 91547 RC10B5 Milled Motor Plate, Blue (Req. 91435, 91552) 91548 RC10B5 Aluminum Rear Hubs (Blue) 91549 RC10B5 Aluminum Rear Hubs (Black) 91550 RC10B5 Rear Hub Bearing Inserts 2 ea. 91552 Gearbox 4 Gear V2 (Req. 91435, 91546 or 91547) 91553 Factory Team Bearing Kit, B5, B5M 1 91560 5x10x4mm Factory Team Bearings 4 91562 6x13x5mm Factory Team Bearings 4 91563 10x15x4mm Factory Team Bearings Titanium 4 91580 Titanium Screws, 3x6mm BHCS 4 91581 Titanium Screws, 3x8mm BHCS 4 91582 Titanium Screws, 3x8mm BHCS		•	
91535 RC10B5M Anti-Roll Bar Kit 1 91539 RC10B5 to B5M Conversion Kit 1 91540 RC10B5M to B5 Conversion Kit 1 91544 RC10B5M Aluminum Screw Kit 1 91545 RC10B5M Graphite Battery Strap 1 91546 RC10B5 Milled Motor Plate, Black 1 (Req. 91435, 91552) 91547 RC10B5 Milled Motor Plate, Blue 1 (Req. 91435, 91552) 91548 RC10B5 Aluminum Rear Hubs (Blue) Pr. 91549 RC10B5 Aluminum Rear Hubs (Black) Pr, 91550 RC10B5 Rear Hub Bearing Inserts 2 ea. 91552 Gearbox 4 Gear V2 (Req. 91435, 91546 or 91547) 91553 Factory Team Bearing Kit, B5, B5M 1 91560 5x10x4mm Factory Team Bearings 4 91562 6x13x5mm Factory Team Bearings 4 91563 10x15x4mm Factory Team Bearings 7 91580 Titanium Screws, 3x6mm BHCS 4 91581 Titanium Screws, 3x8mm BHCS 4			
91540 RC10B5M to B5 Conversion Kit  91544 RC10B5M Aluminum Screw Kit  91545 RC10B5M Graphite Battery Strap  91546 RC10B5 Milled Motor Plate, Black (Req. 91435, 91552)  91547 RC10B5 Milled Motor Plate, Blue (Req. 91435, 91552)  91548 RC10B5 Aluminum Rear Hubs (Blue)  91549 RC10B5 Aluminum Rear Hubs (Black)  91550 RC10B5 Rear Hub Bearing Inserts  2 ea.  91552 Gearbox 4 Gear V2  (Req. 91435, 91546 or 91547)  91553 Factory Team Bearing Kit, B5, B5M  1 91560 5x10x4mm Factory Team Bearings  4 91562 6x13x5mm Factory Team Bearings  4 91563 10x15x4mm Factory Team Bearings Titanium  4 91580 Titanium Screws, 3x6mm BHCS  4 91581 Titanium Screws, 3x8mm BHCS  4 91582 Titanium Screws, 3x8mm BHCS			
91544 RC10B5M Aluminum Screw Kit  91545 RC10B5M Graphite Battery Strap  91546 RC10B5 Milled Motor Plate, Black (Req. 91435, 91552)  91547 RC10B5 Milled Motor Plate, Blue (Req. 91435, 91552)  91548 RC10B5 Aluminum Rear Hubs (Blue)  91549 RC10B5 Aluminum Rear Hubs (Black)  Pr,  91550 RC10B5 Rear Hub Bearing Inserts  2 ea.  91552 Gearbox 4 Gear V2  (Req. 91435, 91546 or 91547)  91553 Factory Team Bearings  4  91560 5x10x4mm Factory Team Bearings  4  91562 6x13x5mm Factory Team Bearings  4  91563 10x15x4mm Factory Team Bearings  4  91580 Titanium Screws, 3x6mm BHCS  4  91581 Titanium Screws, 3x8mm BHCS  4	91539		1
91545 RC10B5M Graphite Battery Strap 91546 RC10B5 Milled Motor Plate, Black (Req. 91435, 91552) 91547 RC10B5 Milled Motor Plate, Blue (Req. 91435, 91552) 91548 RC10B5 Aluminum Rear Hubs (Blue) 91549 RC10B5 Aluminum Rear Hubs (Black) 91550 RC10B5 Rear Hub Bearing Inserts 2 ea. 91552 Gearbox 4 Gear V2 (Req. 91435, 91546 or 91547) 91553 Factory Team Bearings 4 91560 5x10x4mm Factory Team Bearings 4 91562 6x13x5mm Factory Team Bearings 4 91563 10x15x4mm Factory Team Bearings 4 91580 Titanium Screws, 3x6mm BHCS 4 91581 Titanium Screws, 3x8mm BHCS 4 91582 Titanium Screws, 3x8mm BHCS 4			
91546 RC10B5 Milled Motor Plate, Black (Req. 91435, 91552) 91547 RC10B5 Milled Motor Plate, Blue (Req. 91435, 91552) 91548 RC10B5 Aluminum Rear Hubs (Blue) 91549 RC10B5 Aluminum Rear Hubs (Black) 91550 RC10B5 Rear Hub Bearing Inserts 2 ea. 91552 Gearbox 4 Gear V2 (Req. 91435, 91546 or 91547) 91553 Factory Team Bearing Kit, B5, B5M 1 91560 5x10x4mm Factory Team Bearings 4 91562 6x13x5mm Factory Team Bearings 4 91563 10x15x4mm Factory Team Bearings 7 91560 Titanium Screws, 3x6mm BHCS 4 91581 Titanium Screws, 3x8mm BHCS 4 91582 Titanium Screws, 3x8mm BHCS 4			
(Req. 91435, 91552)  91547 RC10B5 Milled Motor Plate, Blue 1 (Req. 91435, 91552)  91548 RC10B5 Aluminum Rear Hubs (Blue) Pr. 91549 RC10B5 Aluminum Rear Hubs (Black) Pr, 91550 RC10B5 Rear Hub Bearing Inserts 2 ea. 91552 Gearbox 4 Gear V2 Pr. (Req. 91435, 91546 or 91547)  91553 Factory Team Bearing Kit, B5, B5M 1 91560 5x10x4mm Factory Team Bearings 4 91562 6x13x5mm Factory Team Bearings 4 91563 10x15x4mm Factory Team Bearings 4 91580 Titanium Screws, 3x6mm BHCS 4 91581 Titanium Screws, 3x8mm BHCS 4			
91547 RC10B5 Milled Motor Plate, Blue (Req. 91435, 91552) 91548 RC10B5 Aluminum Rear Hubs (Blue) Pr. 91549 RC10B5 Aluminum Rear Hubs (Black) Pr, 91550 RC10B5 Rear Hub Bearing Inserts 2 ea. 91552 Gearbox 4 Gear V2 Pr. (Req. 91435, 91546 or 91547) 91553 Factory Team Bearing Kit, B5, B5M 1 91560 5x10x4mm Factory Team Bearings 4 91562 6x13x5mm Factory Team Bearings 4 91563 10x15x4mm Factory Team Bearings Titanium 4 91580 Titanium Screws, 3x6mm BHCS 4 91581 Titanium Screws, 3x8mm BHCS 4	71340		
(Req. 91435, 91552)  91548 RC10B5 Aluminum Rear Hubs (Blue) Pr.  91549 RC10B5 Aluminum Rear Hubs (Black) Pr,  91550 RC10B5 Rear Hub Bearing Inserts 2 ea.  91552 Gearbox 4 Gear V2 Pr.  (Req. 91435, 91546 or 91547)  91553 Factory Team Bearing Kit, B5, B5M 1  91560 5x10x4mm Factory Team Bearings 4  91562 6x13x5mm Factory Team Bearings 4  91563 10x15x4mm Factory Team Bearings Titanium 4  91580 Titanium Screws, 3x6mm BHCS 4  91581 Titanium Screws, 3x8mm BHCS 4	91547		1
91548 RC10B5 Aluminum Rear Hubs (Blue) Pr. 91549 RC10B5 Aluminum Rear Hubs (Black) Pr, 91550 RC10B5 Rear Hub Bearing Inserts 2 ea. 91552 Gearbox 4 Gear V2 Pr. (Req. 91435, 91546 or 91547) 91553 Factory Team Bearing Kit, B5, B5M 1 91560 5x10x4mm Factory Team Bearings 4 91562 6x13x5mm Factory Team Bearings 4 91563 10x15x4mm Factory Team Bearings Titanium 4 91580 Titanium Screws, 3x6mm BHCS 4 91581 Titanium Screws, 3x8mm BHCS 4	2.047		-
91549 RC10B5 Aluminum Rear Hubs (Black) 91550 RC10B5 Rear Hub Bearing Inserts 2 ea. 91552 Gearbox 4 Gear V2 (Req. 91435, 91546 or 91547) 91553 Factory Team Bearing Kit, B5, B5M 1 91560 5x10x4mm Factory Team Bearings 4 91562 6x13x5mm Factory Team Bearings 4 91563 10x15x4mm Factory Team Bearings Titanium 91580 Titanium Screws, 3x6mm BHCS 4 91581 Titanium Screws, 3x8mm BHCS 4 91582 Titanium Screws, 3x10mm BHCS	91548	RC10B5 Aluminum Rear Hubs (Blue)	Pr.
91552 Gearbox 4 Gear V2 (Req. 91435, 91546 or 91547) 91553 Factory Team Bearing Kit, B5, B5M 1 91560 5x10x4mm Factory Team Bearings 4 91562 6x13x5mm Factory Team Bearings 4 91563 10x15x4mm Factory Team Bearings Titanium 4 91580 Titanium Screws, 3x6mm BHCS 4 91581 Titanium Screws, 3x8mm BHCS 4 91582 Titanium Screws, 3x10mm BHCS	91549	RC10B5 Aluminum Rear Hubs (Black)	Pr,
(Req. 91435, 91546 or 91547)  91553 Factory Team Bearing Kit, B5, B5M 1  91560 5x10x4mm Factory Team Bearings 4  91562 6x13x5mm Factory Team Bearings 4  91563 10x15x4mm Factory Team Bearings Titanium 4  91580 Titanium Screws, 3x6mm BHCS 4  91581 Titanium Screws, 3x8mm BHCS 4  91582 Titanium Screws, 3x10mm BHCS 4		<b>~</b>	
91553       Factory Team Bearing Kit, B5, B5M       1         91560       5x10x4mm Factory Team Bearings       4         91562       6x13x5mm Factory Team Bearings       4         91563       10x15x4mm Factory Team Bearings Titanium       4         91580       Titanium Screws, 3x6mm BHCS       4         91581       Titanium Screws, 3x8mm BHCS       4         91582       Titanium Screws, 3x10mm BHCS       4	91552		Pr.
91560 5x10x4mm Factory Team Bearings 4 91562 6x13x5mm Factory Team Bearings 4 91563 10x15x4mm Factory Team Bearings Titanium 4 91580 Titanium Screws, 3x6mm BHCS 4 91581 Titanium Screws, 3x8mm BHCS 4 91582 Titanium Screws, 3x10mm BHCS 4	01550		
91562 6x13x5mm Factory Team Bearings 4 91563 10x15x4mm Factory Team Bearings Titanium 4 91580 Titanium Screws, 3x6mm BHCS 4 91581 Titanium Screws, 3x8mm BHCS 4 91582 Titanium Screws, 3x10mm BHCS 4			
91563 10x15x4mm Factory Team Bearings Titanium 4 91580 Titanium Screws, 3x6mm BHCS 4 91581 Titanium Screws, 3x8mm BHCS 4 91582 Titanium Screws, 3x10mm BHCS 4			
91580 Titanium Screws, 3x6mm BHCS 4 91581 Titanium Screws, 3x8mm BHCS 4 91582 Titanium Screws, 3x10mm BHCS 4			
91581 Titanium Screws, 3x8mm BHCS 4 91582 Titanium Screws, 3x10mm BHCS 4			
91582 Titanium Screws, 3x10mm BHCS 4			
91583 Titanium Screws, 3x12mm BHCS 4	91582	Titanium Screws, 3x10mm BHCS	4
	91583	Titanium Screws, 3x12mm BHCS	4

# Fac	tory Team and Option Parts (cont.)	
91584	Titanium Screws, 3x14mm BHCS	4
91585	Titanium Screws, 3x16mm BHCS	4
91588	Titanium Screws, 3x22mm BHCS	4
91589	Titanium Screws, 3x24mm BHCS	4
91592	Titanium Screws, 3x8mm FHCS	4
91593	Titanium Screws, 3x10mm FHCS	4
91594	Titanium Screws, 3x12mm FHCS	4
91595	Titanium Screws, 3x14mm FHCS	4
91596	Titanium Screws, 3x16mm FHCS	4
91597	Titanium Screws, 3x18mm FHCS	4
91600	Titanium Screw Set, RC10B5M	1
91602	FT Motor Plate, Black, 3 Gear	7
91608	Aluminum Arm Mount +4mm (C)	1
91609	Clamping Wheel Hex, (5.0mm)	2
91612	RC10B5 HD CVA Kit	1

# Rec	edy Batteries	
304	LiPo Pro TX/RX Battery 1600mAh 7.4V Flat	1
305	LiFe Pro TX/RX Battery 1300mAh 6.6V Flat	1
310	LiPo 65C 5700mAh 7.4V SP	1
314	LiPo 65C 5800mAh 7.4V SQ	1
315	LiPo Pro TX/RX Battery 2100mAh 7.4V Flat	1
317	LiPo 50C 5200mAh 7.4V SQ	1
602	LiPo 65C 4100mAh 7.4V Shorty	1
637	LiPo TX Battery - M11X 2500mAh 7.4V	1
737	Wolfpack LiPo 4800mAh 7.4V 25C S.P.	1
738	Wolfpack LiPo 3800mAh 7.4V 25C Shorty	1

# Rec	edy Accessories	
247	Sonic 540 Mach 2 Sensor w/bearing	1
248	Sonic 540 Mach 2 Steel Bearing Set	1
249	Sonic 540 Mach 2 Ceramic Bearing Set	1
250	Sonic 540 Mach 2 Insulator Set	1
604	526-S AC/DC 2S-6S LiPo/LiFe Charger	1
606	Charge Harness 2S Saddle Pack 4mm	1
607	Charge Harness 2S Standard Pack 4mm	1
611	Charge Harness 2S Standard Pack 5mm	1
616	423-S AC 35W Compact Balance Charger	1
643	Low-Profile Bullet Connector, 4mm x 14mm (2)	1
644	Low-Profile Bullet Connector, 4mm x 14mm (10)	1
645	Low-Profile Bullet Connector, 5mm x 14mm (2)	1
646	Low-Profile Bullet Connector, 5mm x 14mm (10)	1
647	Silicone Wire 12AWG-Black (1m)	1
648	Silicone Wire 14AWG-Black (1m)	1
649	Silicone Wire 16AWG-Black (1m)	1
650	Shrink Tubing (Yellow, Orange, Red, Blue, Black)	3ea.
654	4.0mm Bullet Plugs (2M, 2F)	1
655	4.0mm Bullet Plugs (2M, 10F)	1
656	4.0mm Bullet Plugs (10F)	7
657	4.0mm Bullet Plugs (100F)	1
658	4.0mm Bullet Plugs (10M)	7
659	4.0mm Bullet Plugs (30M)	1
669	5mm Bullet Connector	2
716	Reedy 09 Decal Set	1
962	Sonic 540 Case Screws	3
974	540-SL/550-SL Steel Bearing Set	1
975	540-SL/550-SL Ceramic Bearing Set	7
978	Flat Sensor Wire 70mm	1
979	Flat Sensor Wire 110mm	1
980	Flat Sensor Wire 150mm	1
981	Flat Sensor Wire 200mm	1
982	Flat Sensor Wire 270mm	1
994	Flat Sensor Wire 125mm	7
995	Flat Sensor Wire 175mm	1
996	5.0mm 1S-2S Balance Charge lead w/SP Clip	1
997	4.0mm 1S-2S Balance Charge lead w/SP Clip	1
999	Saddle Pack Balance Charge Clip	1

*XP	Electronics	
29107	XP DS1903/S1903 Metal Gear Set	1
29133	XP DS1903 Digital Servo	1
29134	XP DS1903MG Digital Servo	1
29138	XP SC500-BL Brushless ESC	1
29139	XP SC900-BL Brushless ESC	1
29141	XP SC450 Brushless ESC	1
29142	XP ESC Fan Option	1
29143	XP SC700-BL Brushless ESC	1
29144	XP SC1200-BL Brushless ESC	1
29145	XP SC1300-BL Brushless ESC	1
29166	XP DS1313 Digital Servo	1
29167	XP DS1015 Digital Servo	1
29168	XP DS1510MG Digital Servo	1
29209	Gear Set, DS1313	1
29210	Gear Set, DS1015	1
29211	Servo Case , DS1313/DS1015	1
29212	Accessory Pack, D\$1313/D\$1015	1
29214	TRS403-SSi 2.4GHz 4Ch Receiver	1
29215	XP2G 2.4GHz Radio System	1
29216	XP3G 2.4GHz Radio System	1
29252	XP DS1505 Metal Gear Set	1
29253	XP DS1510 Metal Gear Set	1
29254	XPSSi Receiver Antenna	1

:: Ree	dy Motors, ESC's, Servos	
228	Sonic 540 Mach 2 25.5 Competition Brushless Motor	7
231		7
232	Sonic 540 Mach 2 17.5 Competition Brushless Motor	7
233	Sonic 540 Mach 2 13.5 Competition Brushless Motor	1
2335	Sonic 540/540 Mach 2 Stator 13.5	7
234	Sonic 540 Mach 2 10.5 Competition Brushless Motor	7
235	Sonic 540 Mach 2 9.5 Competition Brushless Motor	7
236	Sonic 540 Mach 2 8.5 Competition Brushless Motor	7
237	Sonic 540 Mach 2 8.0 Competition Brushless Motor	7
238	Sonic 540 Mach 2 7.5 Competition Brushless Motor	7
239	Sonic 540 Mach 2 7.0 Competition Brushless Motor	7
240	Sonic 540 Mach 2 6.5 Competition Brushless Motor	1
241	Sonic 540 Mach 2 6.0 Competition Brushless Motor	1
242	Sonic 540 Mach 2 5.5 Competition Brushless Motor	1
243	Sonic 540 Mach 2 5.0 Competition Brushless Motor	7
244	Sonic 540 Mach 2 4.5 Competition Brushless Motor	1
245	Sonic 540 Mach 2 4.0 Competition Brushless Motor	7
246	Sonic 540 Mach 2 3.5 Competition Brushless Motor	1
9415	Sonic 540/540 Mach 2 Stator 17.5	7
954	Sonic 540 Stock Rotor 12.3 x 24.2 (7.25)	7
955	Sonic 540 Stock Rotor 12.3 x 25.0 (7.25)	7
956	Sonic 540 Stock Rotor 12.5 x 25.0 (7.25)	1
957	Sonic 540 Modified Rotor 12.2 x 25.0 (5.0)	7
958	Sonic 540 Modified Rotor 12.5 x 25.0 (5.0)	7
987	Sonic 540 Modified Rotor 13.0 x 25.0 (5.0)	7
27000	Blackbox 410R 1S-2S Competition ESC	7
27001	Blackbox 410R 1S-2S Competition ESC	
	w/PROgrammer	1
27020	Blackbox ESC PROgrammer	1
27021	Blackbox 410R Fan w/Screws	1
27022	Blackbox 410R Heavy-Duty Capacitor Unit	1
27023	Blackbox 410R XL Capacitor Unit	1
27024	Blackbox 410R Pro Capacitor Unit	1
27025	Blackbox ESC PROgrammer Wire Extension	1
27100	RS1206 Digital HV Hi-Speed Competiton Servo	1
27101	RT1508 Digital HV Hi-Speed Competiton Servo	1
27102	RS1206 Servo Case Set w/screws	1
27103	RS1206 Servo Gear Set	1
27104	RT1508 Servo Case Set w/screws	1
27105	RT1508 Servo Gear Set	1
29180	Reedy SC800-BL Sensorless Brushless ESC	1

:: Body and Decals			
91470	RC10B5 Clear Body	1	
91471	RC10B5 Clear Wing	1	
91472	RC10B5 Sticker Sheet	1	
91537	RC10B5M Sticker Sheet	1	
91538	RC10B5M Clear Body	1	
91613	RC10B5M Factory Lite Sticker Sheet	1	
	<del>-</del>		

SS QUE	lifier Series Vehicles	
7062	Pro SC 4x4 RTR, 1/10 Scale (ready-to-run)	1
7070	Pro Rally 4wd RTR, 1/10 Scale (ready-to-run)	1
20111	Rival Mini Monster Truck 1/18 Scale (ready-to-run)	1
20119	APEX Mini Touring 1/18 Scale (ready-to-run)	1
20510	RIVAL Electric Monster Truck RTR, 1/8 Scale	1
	(ready-to-run)	
30112	APEX Touring V-Type, 1/10 Scale (ready-to-run)	1
30113	APEX Scion Racing FR-S 1/10 Scale (ready-to-run)	1
30113D	APEX Scion Racing FR-S Drift 1/10 Scale	1
	(ready-to-run)	
30114	APEX Scion Racing tC 1/10 Scale (ready-to-run)	1
30115	APEX Lexus RC F, 1/10 Scale (ready-to-run)	1

# ## 1/18 Kits and RTR's 20103 RC18B2 - RC18T2 Team Kit 1 20121 SC18 RTR Brushless (ready-to-run) 1

```
:: 1/12, 1/10 Kits and RTR's
 4020 FT 12R5.2 Kit
                                                         1
7025 FT RC10T4.2 Kit
 7030 SC10 KMC Wheels Race Truck RTR (ready-to-run)
7038 FT SC10.2 Kit
7039 RC10T4.2 RS RTR 2.4GHz Brushless (ready-to-run)
7046 SC10 RS RTR, Lucas Oil (ready-to-run)
 7049 SC10 RS RTR, Rockstar/Makita (ready-to-run)
                                                         1
 7093 SCIOGT RTR (ready-to-run)
9042 RC10B4.2 RS RTR 2.4GHz Brushless (ready-to-run)
                                                         1
9050 SC10B RS RTR (ready-to-run)
9063 FT B44.3 4WD Buggy Kit
30101 TC4 Club Racer 4WD Touring Car Race Roller
30109 FT TC6.2 Kit
90000 RC10B5M Factory Lite Team Kit
90001 RC10B5 Team Kit
                                                         1
90003 RC10B5M Team Kit
```

```
## 1/8 Kits and RTR's

20501 MGT 4.60 SE RTR (ready-to-run)

20502 MGT 8.0 Nitro RTR (ready-to-run)

1 20503 Limited Edition MGT 4.60 Nitro RTR, w/flag body (ready-to-run)

20504 Limited Edition MGT 8.0 Nitro RTR, w/flag body (ready-to-run)

80907 RC8.2e Electric Buggy FT Kit

80908 RC8.2e Electric Buggy RTR (ready-to-run)

1 80909 RC8.2RS Nitro Buggy RTR (ready-to-run)

1 80912 RC8T Championship Edition
```

:: Tools			
1111	FT Turnbuckle Wrench	1	
1113	12mm Big Bore Shock Tool	1	
1449	FT Off Road Ride Height Gauge	1	
1541	FT Hex Driver Set, (7 pcs)	1	
1542	FT .050" Silver Hex Driver	1	
1543	FT 1/16" Black Hex Driver	1	
1544	FT 1.5mm Purple Hex Driver	1	
1545	FT 5/64" Blue Hex Driver	1	
1546	FT 3/32" Gold Hex Driver	1	
1547	FT 2.5mm Green Hex Driver	1	
1548	FT 3mm Red Hex Driver	1	
1553	FT Phillips Silver Screwdriver	1	
1554	FT Silver Spring Hook Tool	1	
1561	FT Nut Driver Set, (6 pcs)	1	
1562	FT 3/16" Black Nut Driver	1	
1563	FT 1/4" Red Nut Driver	1	
1564	FT 5.5mm Red Nut Driver	1	
1565	FT 11/32" Green Nut Driver	1	
1567	FT 8mm Gold Nut Driver	1	
1568	Factory Team 5.5mm Short Nut Driver	1	
1569 1570	Factory Team 7mm Nut Driver, T-Handle Factory Team 7.0mm Short Nut Driver	1	
1589	FT 5/64" Blue Ball Hex Driver	1	
1590	FT 3/32" Gold Ball Hex Driver	1	
1592	FT Ball Hex Driver Set. (3 pcs)	1	
1655	FT 8-Piece 1/4" Hex Drive Set	1	
1656	FT 1/4" Hex Drive Handle, without tips	7	
1657	FT 1/4" Hex Drive .050" Tip	1	
1658	FT 1/4" Hex Drive 1/16" Tip	1	
1659	FT 1/4" Hex Drive 5/64" - 2.0mm Tip	1	
1660	FT 1/4" Hex Drive 3/32" Tip	1	
1661	FT 1/4" Hex Drive 1.5mm Tip	1	
1662	FT 1/4" Hex Drive 2.5mm Tip	1	
1663	FT 1/4" Hex Drive 3/16" Nut Driver Tip	1	
1664	FT 1/4" Hex Drive 1/4" Nut Driver Tip	1	
1665	FT 1/4" Hex Drive 11/32" Nut Driver Tip	1	
1666	FT 1/4" Hex Drive 5.5mm Nut Driver Tip	1	
1667	FT 1/4" Hex Drive 7.0mm Nut Driver Tip	1	
1668	FT 1/4" Hex Drive 8.0mm Nut Driver Tip	1	
1669	FT 1/4" Hex Drive 5/64" - 2.0mm Ball End Tip	1	
1670	FT 1/4" Hex Drive 3/32" Ball End Tip	1	
1671	FT 1/4" Hex Drive Standard Screwdriver Tip	1	
1672	FT 1/4" Hex Drive Phillips Screwdriver Tip	1	
1673	FT 1/4" Hex Drive 2.5mm Ball End Tip	1	
1674	FT 1/4" 5 Piece Power Tool Tips Set (5/64-2.0mm,	1	
	1.5mm, 2.5mm, 5/64"- 2.0mm ball, 2.5mm ball)		
1675	FT Shock Shaft Pliers	1	
1719	FT Camber + Track Width Tool	1	
1737	FT Body Scissors	1	
3718	12 Inch Nylon Wire Ties	12	
3719	6 Inch Nylon Wire Ties	12	
3720	8 Inch Nylon Wire Ties	12	
3987 6429	Composite Droop Gauge Shock Building Tool	7	
6956	Molded Tools, Set	1	
7494	V2 Stamped Multi-tool	1	
7709	4 Inch Nylon Wire Ties	12	

:: Lv!	es & Adhesives / Deca	ls / Misc.
1105	FT Green Slime Shock Lube	1
1596	FT Locking Adhesive	1
1597	FT Tire Adhesive, medium	1
6588	Black Grease - 4cc	1
6591	S.Diff Lube - 4cc	1
6636	Silicone Grease - 4cc	1
6727	Servo Tape	2
		now y
716	Reedy 2009 Sticker Set	Team
3816	American Bumper Sticker	1 चार्च्य
3820	AE Logo Decal Sheet	
3834	AE Blue Embossed Logo Sticker	2
9787	FT Chassis Protective Sheet	1

	<u> </u>	
# ReF	Play Cameras	
RP004	Replay XD1080 Mini Complete Camera System	1
RP005	Replay XD PrimeX Camera System	1
RP021	Replay XD1080 Lens Bezel Kit	1
RP022	Replay XD1080 Clear Lens Cover	1
RP023	Replay XD1080 Lens Bezel & Rear Cap O-Ring	1
RP029	Replay XD1080 HDMI to Mini-HDMI	1
RP030	Replay XD1080 Mini 8-pin USB Charge Data Cable	1
<b>RP032</b>	USB DC Car Charger 1A Stubby	1
RP034	Micro SDHC USB Reader	1
<b>RP036</b>	3M VHB 4991 Mount Adhesive for SnapTray	1
RP042	Replay XD Suction Cup Short Arm Base	1
RP043	Replay XD Skateboard Mount	1
RP044	Replay XD VHB SnapTray, Convex	1
RP045	Replay XD VHB SnapTray, Flat	1
RP046	Au Plug for Universal DC Wall Charger	1
RP047	Eu Plug for Universal DC Wall Charger	1
RP048	Uk Plug for Universal DC Wall Charger	1
RP049	Universal USB DC Wall Charger 1A	1
RP050	Au Plug for Uni DC Wall Charger	1
RP054	Replay ReView Field Monitor	1
RP055	Replay PrimeX Lens 5 pack	1
RP056	Replay PrimeX HDMI Cable	1
RP057	Replay PrimeX Deep Dive Waterproof Case	1
RP058	Replay PrimeX Heim Lock Mount	1
RP059	Replay PrimeX Low Boy Mount	1
RP060	Replay PrimeX Tilt Mount	1

з: Арро	arel	
SP17**	AE INT'L T-Shirt - Black (S, M, L, XL-5XL)	1
SP18**	AE INT'L T-Shirt - White (S, M, L, XL-5XL)	1
SP19**	AE INT'L Hoodie - Black (S, M, L, XL-3XL)	1
SP20	AE Patch Trucker Hat	7
SP22**	Reedy Vintage '81 T-Shirt - Blue (S, M, L, XL-3XL)	1
SP23**	AE Splash T-shirt - Black (S, M, L, XL-5XL)	7
SP24**	AE Splash T-shirt - Blue (S, M, L, XL-5XL)	1
SP31**	27 Time WC T-shirt - Black (S, M, L, XL-3XL)	7
SP32**	AE Kids T-shirt - Blue (S, M, L)	1
SP37**	Reedy 2012 T-shirt - Black (S, M, L, XL-3XL)	7
SP38	Reedy Trucker Hat	1
SP39	Reedy Patch	7
SP79**	AE 2012 T-Shirt, Black (S, XL, 2XL)	1
SP84**	Reedy 3D T-Shirt, Black (S, M, L, XL-3XL)	1
SP87**	AE 2013 Zip Hoodie (S, M, L, XL-3XL)	1
SP90**	AE Retro T-shirt, Blue (S, M, L, XL-5XL)	1
SP91**	AE Retro T-shirt, Black (S, M, L, XL-5XL)	1
SP92**	AE Retro T-shirt, White (S, M, L, XL-5XL)	7
SP93**	AE 2013 Worlds T-shirt - Blue (S, M, L, XL-5XL)	1
SP94**	AE 2013 Worlds T-shirt - Black (S, 3XL, 5XL)	7
SP95**	AE 2013 Worlds Hoodie - Black (S, M, L, XL-3XL)	1
SP96**	AE Womens Retro - Pink (S, M, L, XL)	1
SP110*	Reedy R-Powered T-Shirt - Black (2XL, 3XL)	7
SP111*	Reedy W15 Sweatshirt - Black (S, M, L, XL-3XL)	7
SP420**	AE Pit Gloves (XL)	Pr.
SP421S	AE 2012 Hat, Black, Flat Bill, S/M	1
SP421L	AE 2012 Hat, Black, Flat Bill, L/XL	1
SP422S	AE 2012 Hat, Black, Curved Bill, S/M	7
SP422L	AE 2012 Hat, Black, Curved Bill, L/XL	7
SP423S	AE 2012 Hat, White, Flat Bill, S/M	7
SP423L	AE 2012 Hat, White, Flat Bill, L/XL	7
SP424S	AE 2012 Hat, White, Curved Bill, S/M	7
SP424L	AE 2012 Hat, White, Curved Bill, L/XL	1
715	Reedy 2009 Track Banner	1
110684	Team Associated Track Banner	1
110685	Team Associated Cloth Banner	1

** Use part number plus the desired size when ordering!

:: Notes	
:: Contact Information	
Associated Electrics, Inc.	
26021 Commercentre Drive	
Lake Forest, CA 92630-8853 USA	
http://www.TeamAssociated.com	

http://twitter/Team Associated http://bit.ly/AEonFacebook

call: (949) 544-7500 fax: (949) 544-7501 Check out the following web sites for all of our electric kits, current products, new releases, setup help, tips, and racing info!

www.TeamAssociated.com. - www.RC10.com

RC10	Drivers Team Kit Stock Setup Dorige
Setup Sheet	Titadle Evente
Front Suspension:	
Camber: -1	Axle Height: Ball Stud
Total Toe:0	Bump Steer Up D Spacing:
Ride Height: 24mm	- Spacina: Middle
Arm Type: Kit	
Tower Type: Kit Caster Block Insert: 5	0mm 32,
tusici bietk inseri.	
Wheel Hex: Kit	Trailing Axle
	Ston Insert: Ball Stud
Notes:	Stop 2mm 3mm 4mm Spacing: 1mm Spacing: 1mm
	- BA
	_ <u>Omm</u>
	270
	2mm / Omm B A Caster Block Spacing:
Rear Suspension:	
	Anti Roll Bar: Rear Hub Link Setting:
Ride Height: 24mm	None Up 32
Wheel Hex: 7mm Kit	Black (1.2mm) A Down Down
Hub Spacing:	Silver (1.3mm) Gold (1.4mm) Gold (1.4mm) Ball Stud
Forward Middle Back	
	Down Down Spacing:
Notes:	Arm Mount: +2mm -2mm -2mm
Mores.	2mm
	2-1
	– Inboard Toe: 3 °
	- Anti-Squat: 1 o Hub Insert:
	- Insert (D): Arrow In 0° 0.5° 1° BA
Electronics:	Drivetrain: Shocks:
Radio:Servo:	Differential: Front Rear
EPA: Throttle:% Brake:%	3 Gear: 4 Gear: Piston: 1.6 1.6 Ball Diff: Gear Diff: Oil: 32.5 wt
ESC:	-   -   -   -   -   -   -   -   -   -
ESC Settings:	Limiters: 2 2 Length
Wind:Timing:	
Pinion:Spur:	
Battery:	Free Length:
Battery Position:	Notes:
Track Info:	Tîres:
Size: Small Medium Large	Extra Large Tires (F/R):/
Surfaces: Dirt Carpet Astroturf	Multi Surface Compound (F/R):/
Traction: Low Medium High	☐ Very High ☐ Insert (F/R):/  Wheel (F/R):/
Moisture: Dry □ Damp □ Wet □ Condition: Indoor □ Outdoor □ Dusty □	_ \ \ \ \ \ \ \ \ \ \ \ \ \ \ \ \ \ \ \
Bumpy Grooved Smooth	= =
	Body: AE Kit
	Wing: AE Kit
Notes:	Wing Angle: 0° 3° 6°
	Chassis: #91510 - B5M 🗌 #91511 - B5M Lite
Race Results:	Vehicle Comments:
Qualify:Main:	-
Finish:TQ: 🗌	W. s I M. P * 1 - 100 * 1 -
Best Lap Time:	Total Vehicle Weight: Tups, visit RC10.com and click on "Setup Sheets"
	Markana and and an semponeer

RC10		Dales
Setup Sheet	Tracks	
Front Suspension:		
Camber:		Axle Height: Ball Stud
Total Toe:		Axle Height: Ball Stud
Ride Height:	Bump Steer	Middle   Spacing: /
Arm Type:		Down D
Tower Type:		3 a
Caster Block Insert:°		² ,
Kick-Up Angle:		
Wheel Hex:	Trailing .	
THICH HEX.	Stan Insert	
Notes:		🔲 4mm 🗌
	Spacing.	BA
		2-1-0
	/ 📺 \	BA
	Caster Block Spacing:	
Rear Suspension:	cusier block spacing:	
Camber:		Hub Link Setting:
Ride Height:		
Wheel Hex:	. Diuck (1.211111) $\square$	Down 🗆
Hub Spacing:	Silver (1.3mm) Gold (1.4mm)	Ball Stud
Forward Middle Back		
		Down Down Spacing:
Notes:	Arm Mount:	+2mm
Notes:	SOCIATED	
		2.1
	Inboard Toe:	
	· Anti-Squat:°	Hub Insert:
	Insert (D):	
Floring Con		
Electronics:	Drivetrain:	Shocks:
Radio:Servo:	Differential:	Front Rear
EPA: Throttle:% Brake:%	3 Gear: ☐ 4 Gear: ☐ Ball Diff:☐ Gear Diff:☐	1 101 0 110
ESC:	Notes:	_
ESC Settings:	Notes:	_   Spring:   Free   Length
Motor:		Cup Offset:
Wind:Timing:		Stroke:
Pinion:Spur:	13 pe	Free Length:
Battery:	# of Paas:	Notes:
Barrery Position:	Notes:	_   10103.
Track Info:	Tires:	
Size: Small Medium Large	· · · · ·	
. = : = =		F/R):/
	_	/
Moisture: Dry Damp Wet		/
	Hard Packed <b>Notes:</b>	
Bumpy Grooved Smooth	Loamy Body, Wing &	& Chassis:
Andrea T	Body:	
Temperature: Ambient: Track:	Wing:	
Notes:	wing Angle:	0°
		#91510 - B5M 🔲 #91511 - B5M Lite 🗌
Race Results:	Vehicle Comments:	
Qualify:Main:		
Finish:TQ: □		
Best Lap Time:	- <u> </u>	Total Vehicle Weight:
on Fortimorn col	TO TOO DO ON THE DO	Rely on //Colum Choole//



Associated Electrics, Inc.
26021 Commercentre Dr.
Lake Forest, CA 92630 USA
http://www.TeamAssociated.com
http://www.RC10.com
http://twitter/Team_Associated
http://bit.ly/AEonFacebook

current products, new releases, setup help, tips, and racing infol Check out the following web sites for all of our kits, www.TeamAssociated.com. - www.RC10.com call: (949) 544-7500 - fax: (949) 544-7501