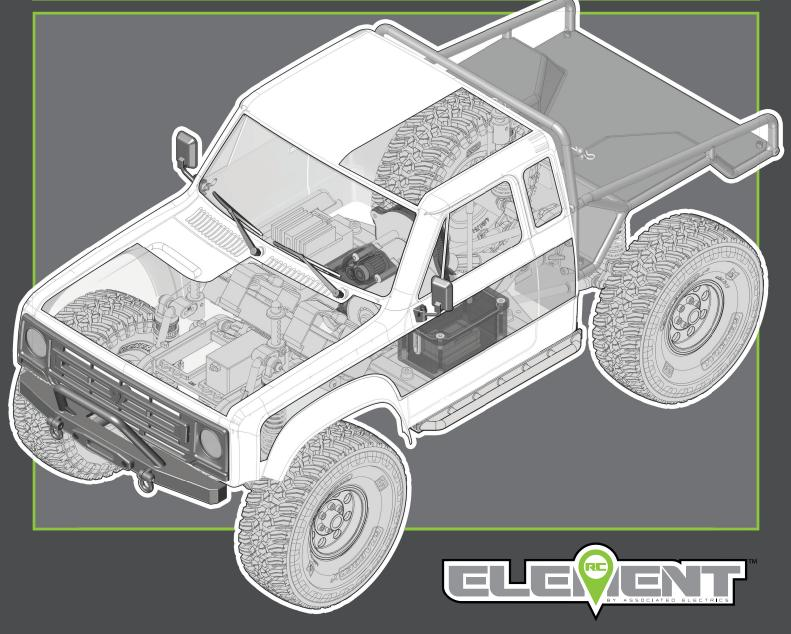


OWNERS BUILD MANUAL





Associated Electrics, Inc. 21062 Bake Parkway Lake Forest, CA 92630

Customer Service Tel: 949.544.7500 Fax: 949.544.7501

Follow Us On Social Media





@Element_RC

www.**ElementRC**.com

AE is a Registered Trademark of Associated Electrics, Inc. TEAM ASSOCIATED is a Registered Trademark of Associated Electrics, Inc. REEDY is a Registered Trademark of Associated Electrics, Inc. FACTORY TEAM is a Registered Trademark of Associated Electrics, Inc. ELEMENT [™] is a Trademark of Associated Electrics, Inc. AREA 51 is a Registered Trademark of Associated Electrics. Inc. STEALTH is a Registered Trademark of Associated Electrics, Inc. GREEN SLIME is a Registered Trademark of Associated Electrics, Inc.

ITEMS NEEDED

The following items are required to build

- Long Nose Pliers

OTHER HELPFUL ITEMS

The following items aren't required, but will aid in the building and maintaining of your Enduro Trail Truck.

Your journey begins here.



INTRODUCTION

118 7

Thank you for purchasing this Element RC product. This assembly manual contains instructions and tips for building and maintaining your new Enduro chassis. Please take a moment to read through this manual to help familiarize yourself with these steps. We are continually changing and improving our designs; therefore, actual parts may appear slightly different than in the illustrations. New parts will be noted on supplementary sheets located in the appropriate parts bags.

ENDURO TRAIL TRUCK

A performance rig built to endure. When hitting the trail, you want to do it with confidence and the answer is the all new Enduro Trail Truck!

At the heart of the Enduro is our revolutionary Stealth® X gearbox. Although the exterior appears to have a conventional 3-gear transmission look, the inside is far from conventional. The Stealth® X features the ability to adjust the rear drive ratio independently of the front drive across three levels: stock overdrives the front end 5.7% (installed in RTR), option I provides a one-to-one drive ratio front-to-rear (available separately), and option 2 overdrives the front end 11.83% (included with RTR).

Feeding the power to the tires are 3-piece telescopic driveshafts with an extruded aluminum center section, universal front drive axles, and hardened steel ring and pinion gears. With the Enduro drivetrain, delivering useful power will not be an issue.

We relocated the steering link assembly from the conventional location, to behind the axle (BTA). This feature greatly improves approach angle and front end clearance, making rough terrain much easier to handle.

The Enduro Trail Truck comes ready for adventure right out of the box, with performance-driven Reedy Power electronics. The all-new, ultra-smooth and powerful, 16-turn 5-slot brushed crawler motor and Reedy Power SC480X electronic speed controller with T-plug connector, supply ample power to this tough rig. Controlling the beast on the trail is our 3-channel XPI30 2.4GHz radio and Reedy Power high-torque I320MG metal gear servo.

With all this packed in one box, we know the Enduro Trail Truck is ready for the trail...Are you?

FEATURES

- Stealth X Gearbox with adjustable overdrive gears
- BTA steering [Behind the Axle]
- CMS [Chassis Mounted Servo]
- Integrated servo winch mount
- Adjustable front track bar
- Universal front drive axles
- Stamped steel C-Channel frame rails
- Enclosed receiver box
- 12mm wheel hexes
- Adjustable front and rear bumper mounts
- · Adjustable width rock sliders
- Two battery boxes (Shorty and regular size!)
- Threaded aluminum shock bodies
- Aluminum steering plates
- Aluminum motor plate
- Adjustable body posts
- · Optimized rod ends for more fluid axle articulation

• Adjustable rear shock mount positions

- Telescopic driveshaft's front and rear
- Extruded aluminum driveshaft splines
- One-piece rear axle design
- Splined front axle with adjustable caster
- Machined input pinion gear
- Metal ring gear
- · Machined steel top shaft
- Metal idler gears
- · Heavy duty 5mm diameter steel links
- · Precision metal ball bearings included
- Steel servo horn
- · Licensed 1.9"x4.65" General Grabber X3 tires

ELECTRONICS:

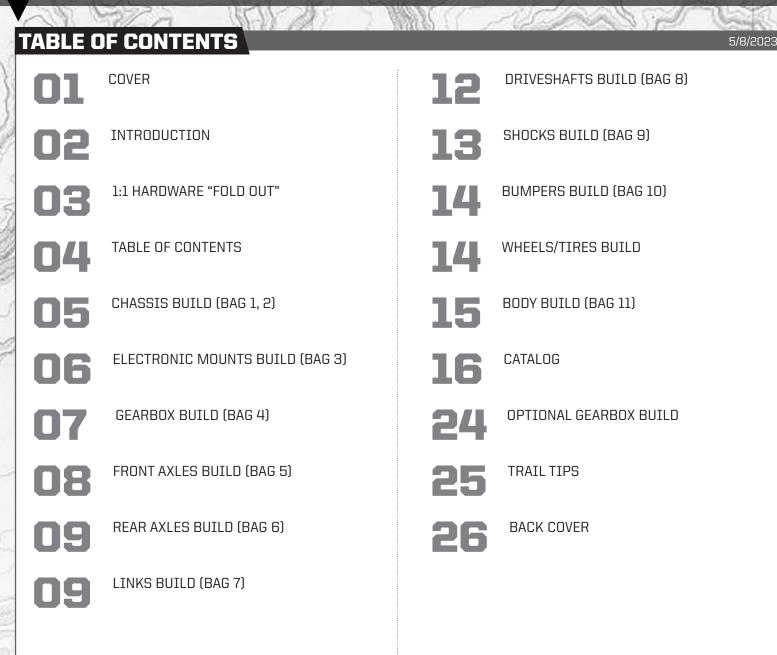
- Water resistant 2S-3S LiPo compatible Reedy SC480X brushed electronic speed control with adjustable drag brake and T-plug battery connector
- Smooth and powerful Reedy Crawler 16T 5-slot brushed motor
- XPI30 2.4GHz radio system (3 Channel)
- Reedy high-torque 1320MG metal gear servo (13kg/180 oz.)

SENDERO BODY FEATURES:

- Sendero body thermoformed in high-strength polycarbonate
- Two-piece cab and bed design
- · Clear windows
- Molded grill
- Replaceable headlight lenses
- Pivoting side mirrors
- LED headlights
- Adjustable front bumper

33.657120, -117.701139

HARDWARE 1:1 SCALE VIEW HARDWARE USED WITH OPTIONAL REPLACEMENT PART NUMBERS FLAT HEAD SCREWS (FHCS) SOCKET HEAD SCREWS (SHCS) SHIMS AND WASHERS 2.5x10mm (31350) 2x5mm (31511) \bigcirc .250x.125x.015 (7337) Aluminum (8566) 2.5x14mm (41077) 2x8mm (7187) Servo Horn Spacer (42041) 3x8mm (25201) 2.5x6mm (41079) Drive Gear Shim (42027) 3x10mm (25202) 2.5x10 (41087) **MISC. SCREWS** 3x12mm (25203) 2.5x14 (71032) Shoulder Screw 3x4x10mm (42070) 3x14mm (89208) 2.5x16 (41086) Screw Pin (42022) **BUTTON HEAD SCREWS (BHCS)** SET SCREWS Pin 2x11mm (42019) 3x3mm (25225) 2.6x10mm (41088) Self Tapping Thread 3x16mm (4689) **PIVOT BALLS** LINKS 3x5mm (31530) Pivot Ball, Short (42041) II4mm 3x6mm (31531) 108mm 96mm ________ 93mm ______ Pivot Ball, Long, Upper Shock (42041) 3x8mm (31532) 83mm Aluminum (8552) 73mm LOCK NUTS 3x10mm (25211) M3 Locknuts (25215) Aluminum (8554) Aluminum (31550) 3x12mm (89202) M4 Locknut W/Flange (25391) 3x14mm (25187) BEARINGS 5x10x4mm (91560) 3x16mm (89203) 7x14x3.5mm (91474) 3x18mm (2308) 3x20mm (25188) 10x15x4mm (91563) 3x28mm (41078)



USING THIS MANUAL



04

This symbol indicates a special note or instruction in the manual.



This symbol indicates the number of the same part that is required.



This symbol indicates the order within a step to assemble parts.

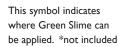


This symbol indicates a Trail Tip.



This symbol indicates where Black Grease should be applied.





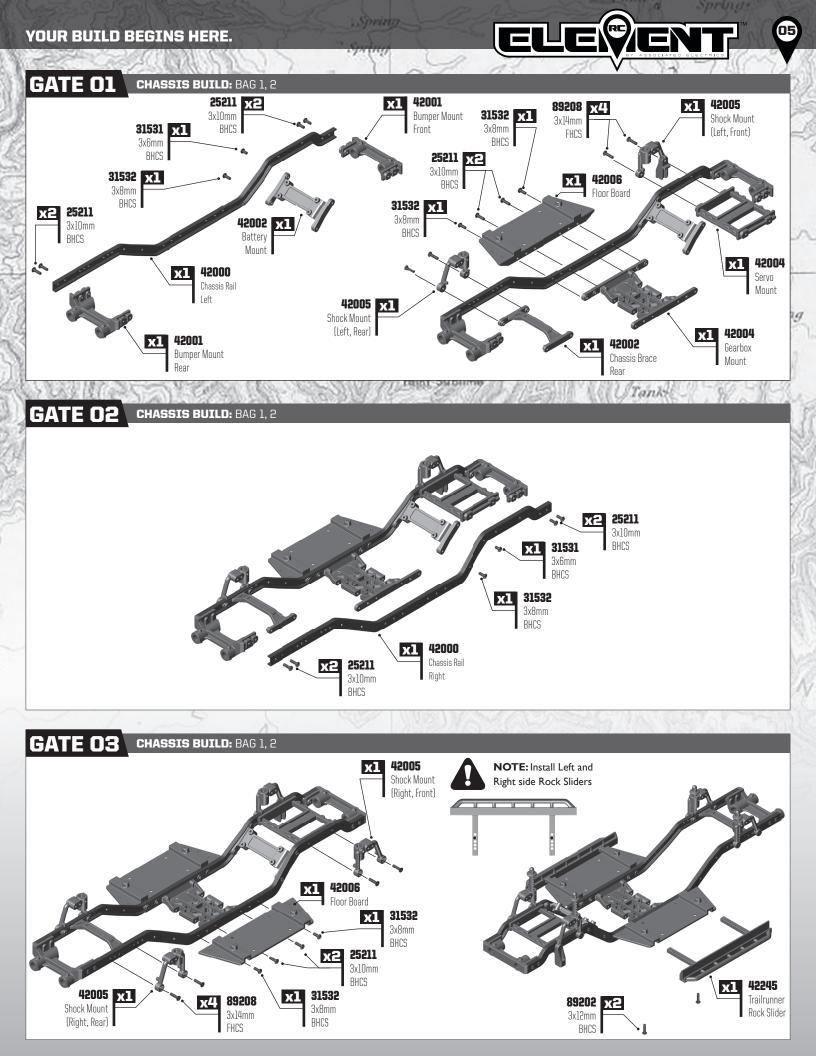


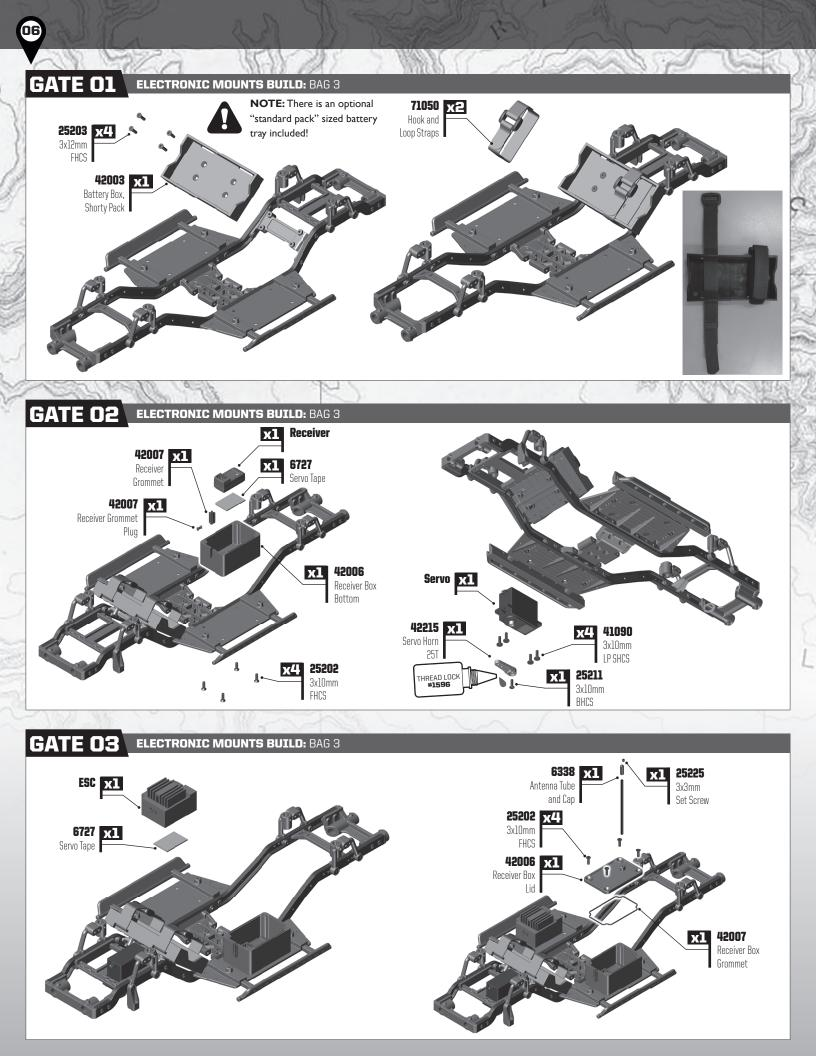
This symbol indicates where Thread Lock Adhesive should be applied. *not included

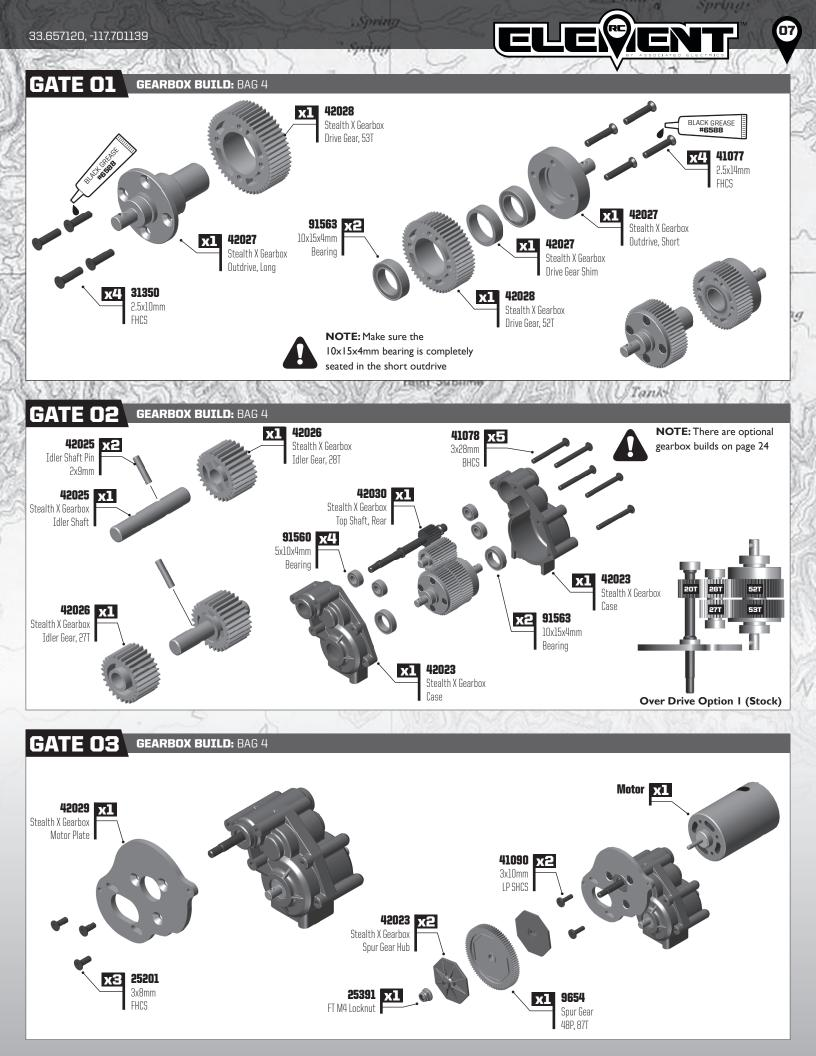
This symbol indicates where Shock Fluid should be applied.

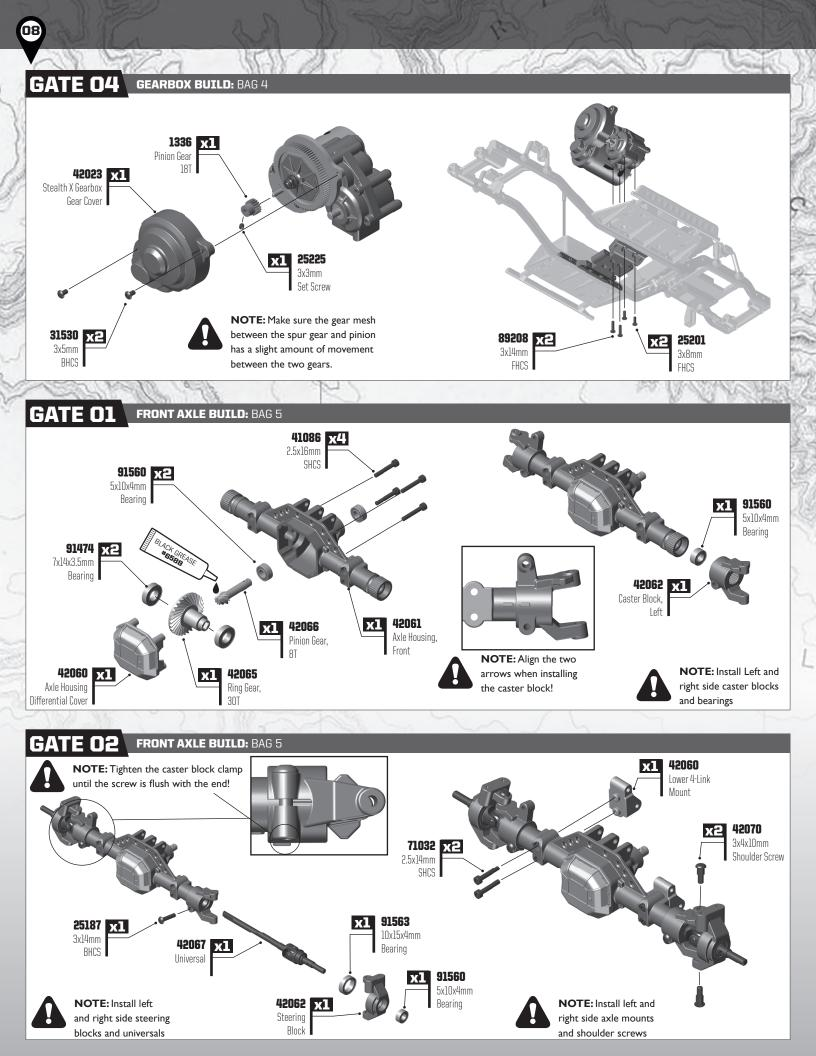



There is a 1:1 hardware foldout page in the front of the manual. To check the size of a part, line up your hardware with the correct drawing until you find the exact size. Each part in the foldout has a number assigned to it for ordering replacement parts.

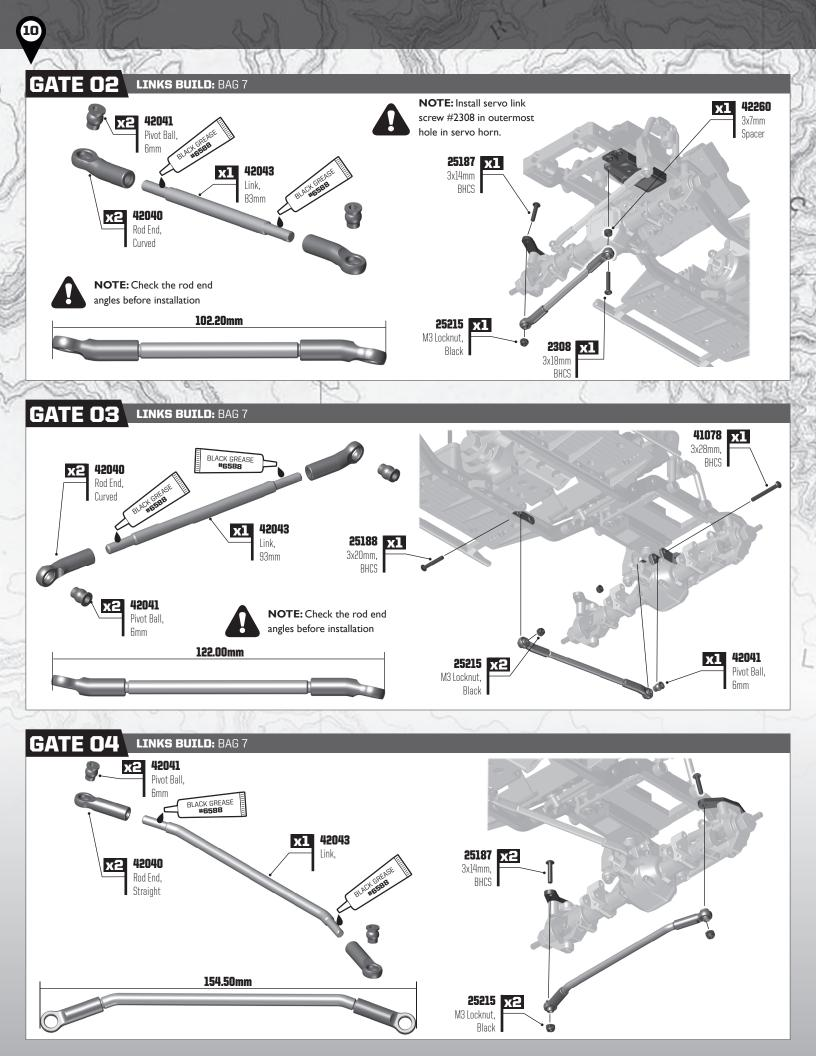


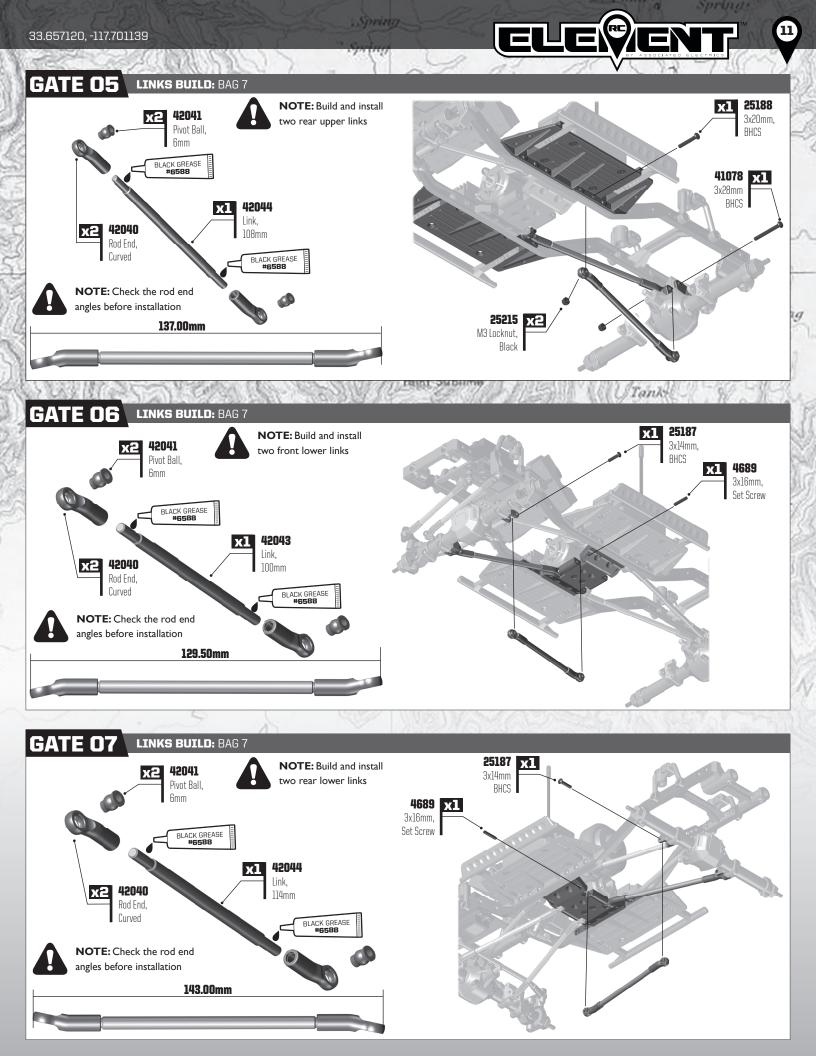


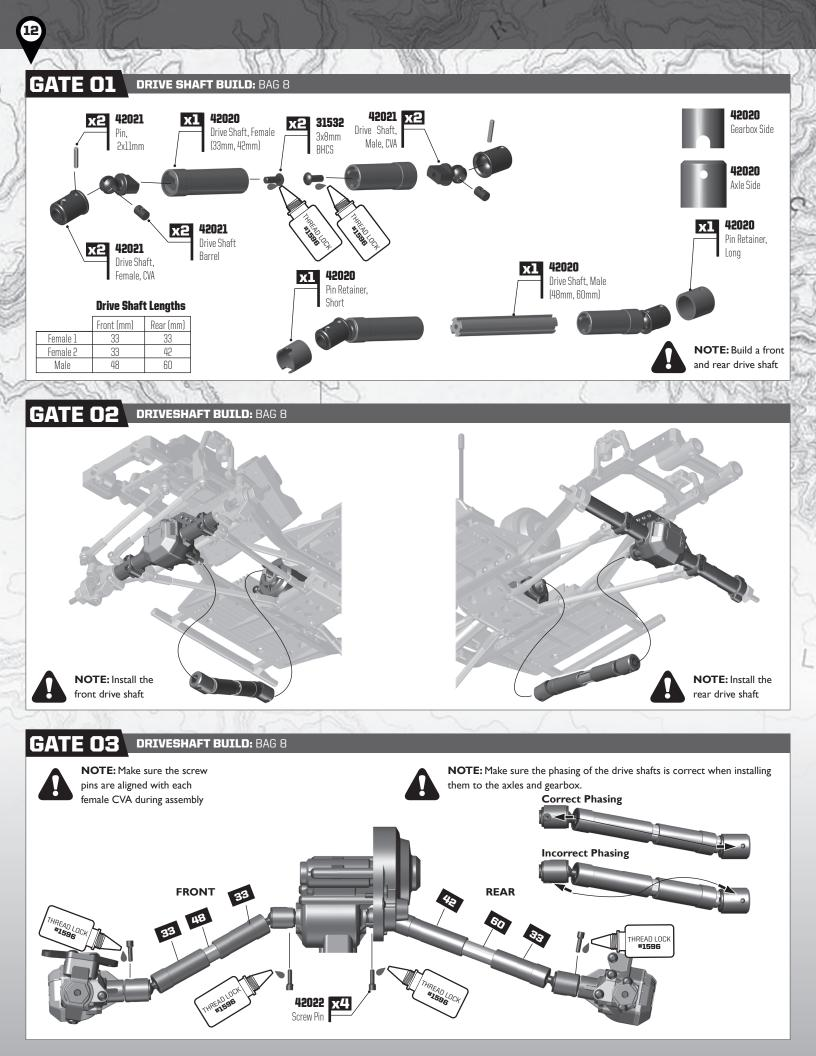









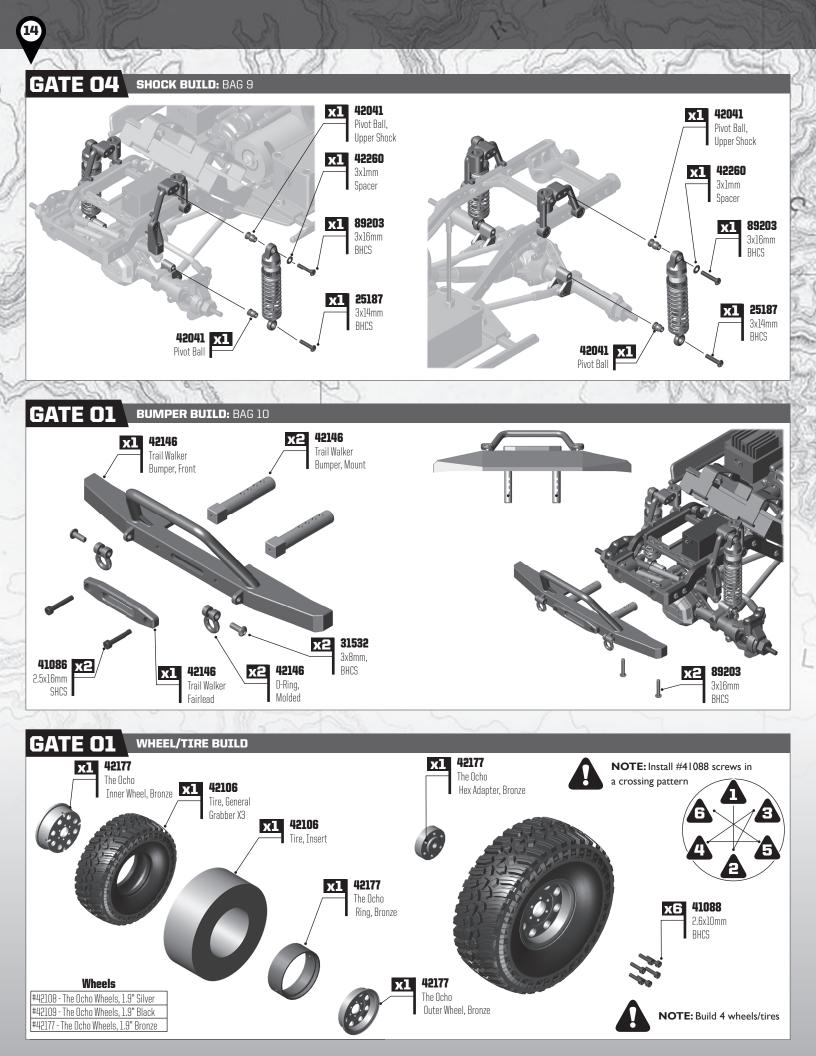


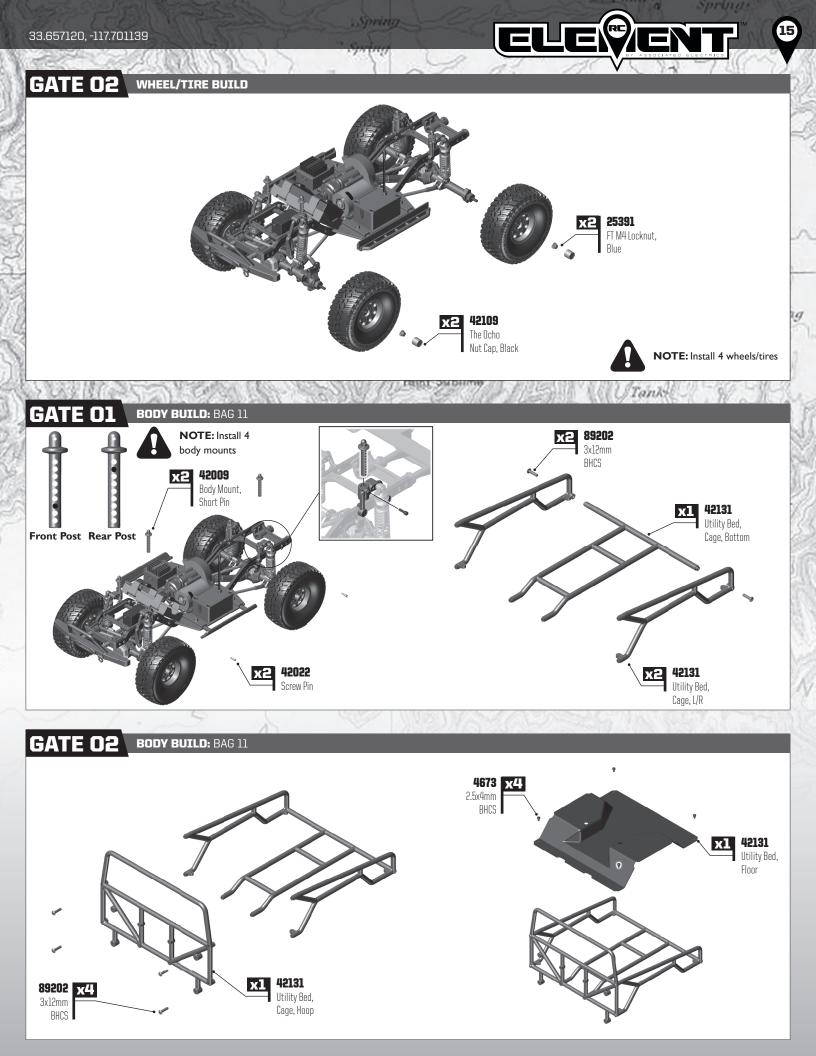


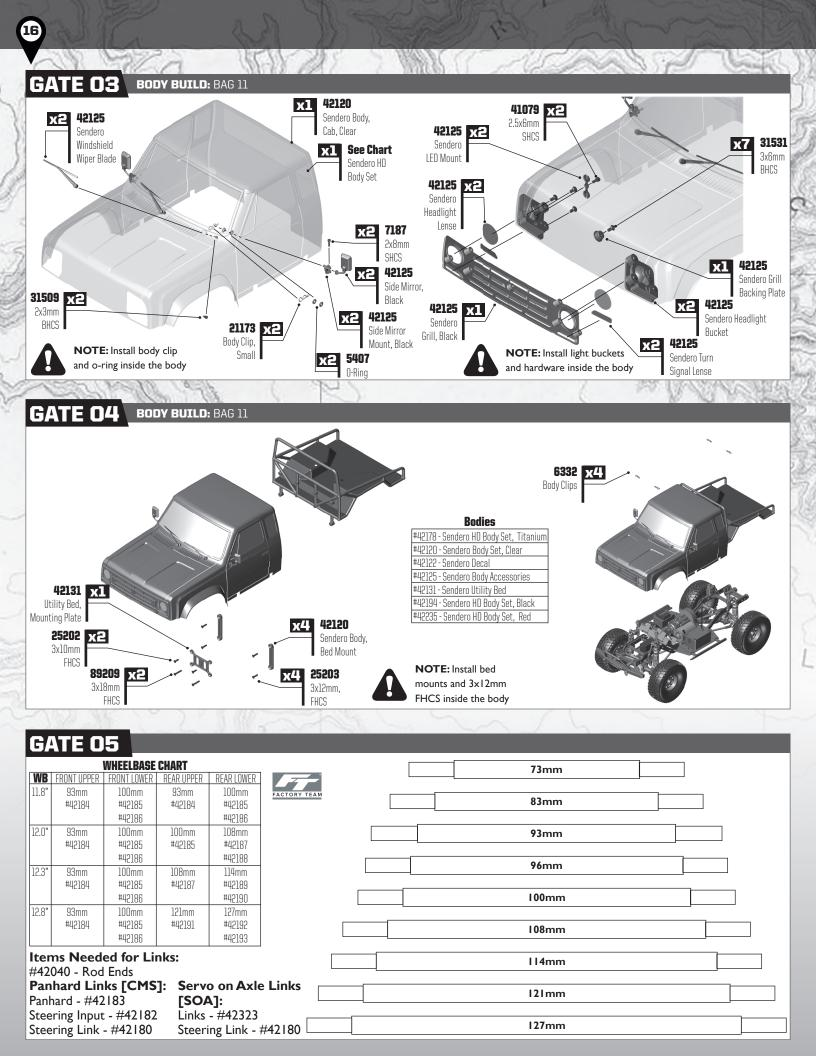


Gray, 1.49 lb/in, 63mm

complete shocks







GATE 01 STEALTH X: BUILD CONFIGURATION: MOTOR MOUNT FACING REAR (STOCK)

OVERDRIVE:

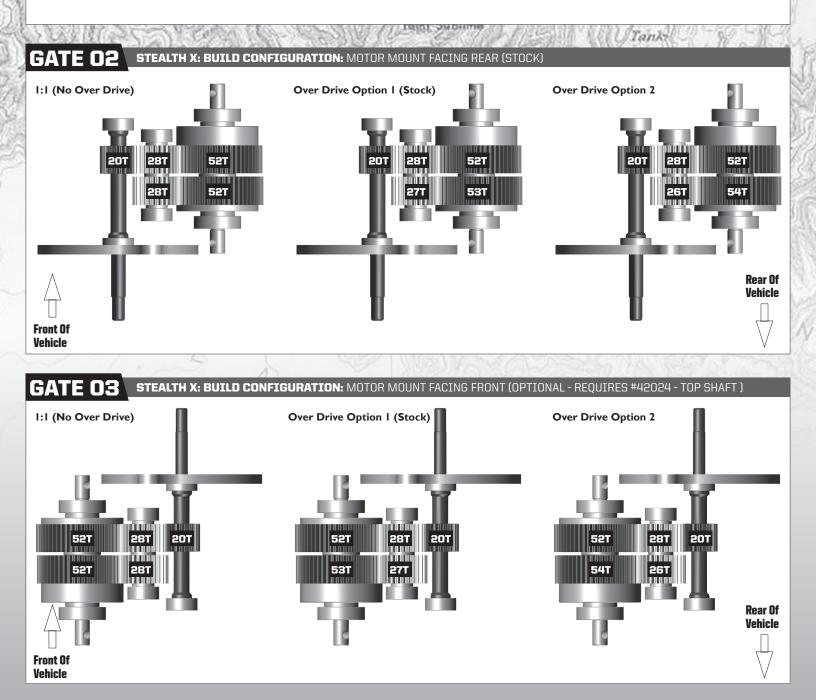
Overdrive is a scenario where the front and rear wheels do not rotate at the same speed. The Stealth X gearbox is designed to allow the front wheels to spin faster than the rear wheels. Overdrive is advantageouse when climbing up rock faces because the front tires will want to pull the vehicle up the rock. On desents, the rear tires rotating slower than the front tires will help keep the chassis more stable and keep the rear tires planted on the ground.

Stealth X:

The Stealth X gearbox allows the driver to change the front to rear drive ratios with 3 separate ratio adjustments to the rear drive shaft. The driver has the option to flip the gearbox direction (motor mount facing the front) the optional inverse top shaft (#42024) is required.

Please Note:

The 20T top shaft, 28T idler gear, and 52T drive gear will always be meshed together in all 6 gearbox configurations.









ASSOCIATED ELECTRICS, INC. 21062 BAKE PARKWAY. LAKE FOREST, CA 92630 USA

CALL: (949) 544-7500 - FAX: (949) 544-7501 CHECK OUT THE FOLLOWING WEB SITES FOR ALL OF OUR KITS, CURRENT PRODUCTS, NEW RELEASES, SETUP HELP, TIPS, AND RACING INFO! WWW.ASSOCIATEDELECTRICS.COM #112149





ElementRC @Element_RC